

PART 1!



7 CANVA APPS YOU NEED TO TRY!



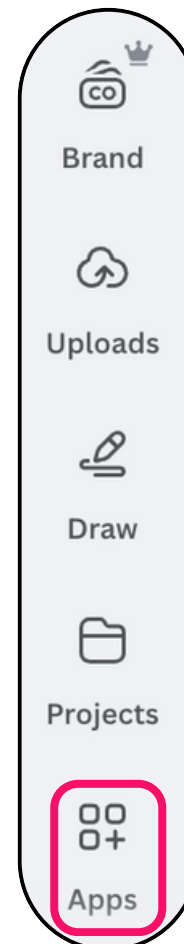

DID YOU KNOW YOU CAN USE DIFFERENT **APPS** WITHIN CANVA?

1

Click on Apps in
the main menu

2

Explore the
Apps



**EXPLORE THOUSAND OF APPS.
ALSO AVAILABLE ON THE **FREE PLAN**.**

1



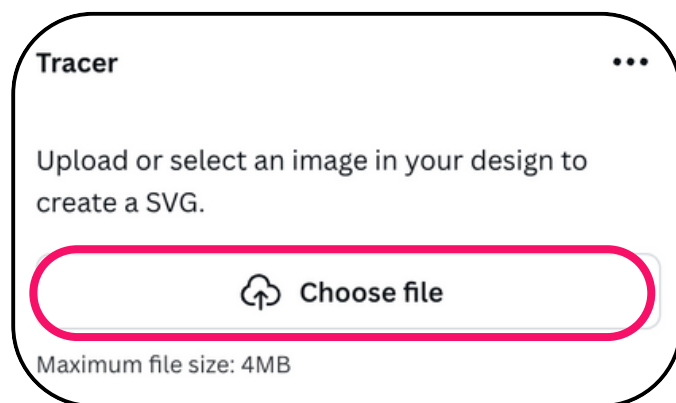
TRACER APP

1

Search and
select Tracer

2

Upload a
picture



3

Change the color
of your element



2



TYPECUTOUT APP

1

Search and select
TypeCutOut

2

Add your text, font,
and a picture.



Main text

SURF

Font

Anton >

Want custom fonts? [See more information](#) >

Alignment

☒ ☐ ☐

Line height

-3.9

Background image

3



PIXEL ENHANCER APP

1

Search and select
Pixel Enhancer

2

Upload a low
quality picture

Pixel Enhancer




Upload or select an image to enhance its quality



Choose file



4



PATTERNEDAI APP

1

Search and select
PatternedAI

2

Write a prompt to
create your pattern.

Your prompt

ocean waves in light blue, light pink, light
green

Try an example



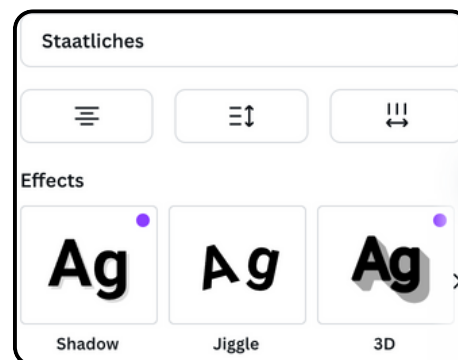
5



TEXT MAKER


1

Search and select
Text Maker



2

Select your font from
thousands of presets



3

Add your text
and effects

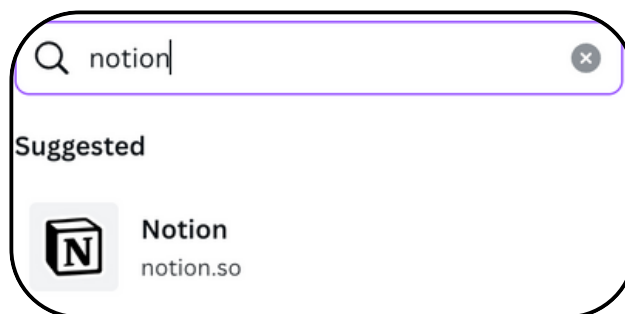


6

B BRANDFETCH APP


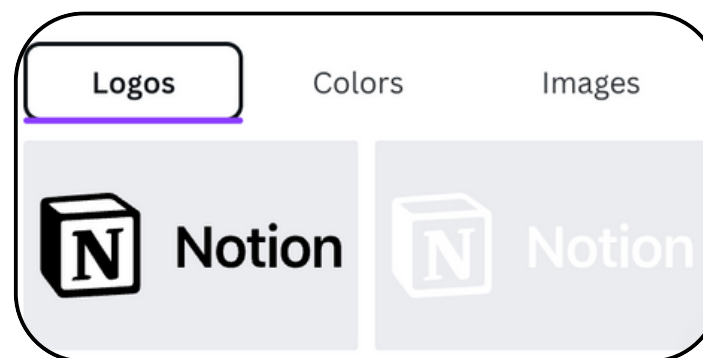
1

Search and select
Brandfetch



2

Enter a brand name
or a URL



Notion

7



LOTTIEFILES APP

1

Search and select
LottieFiles

2

Enter your brand
color palette

Custom palettes

New palette


Preset palettes



3

Select your
favorite icon





Repost if you
found this useful!