

Assignment 2: Selenium and TestNG Automation

Deadline: 25th September 2021 11.55 PM

Assignment Prerequisite:

- Java
- Eclipse
- TestNG
- Chrome driver
- Selenium server standalone

Task :

Develop a Selenium web driver based test automation script with TestNG for the following scenario

Step 1 : Open Chrome web browser

Step 2 : Navigate to <http://demo.guru99.com/test/newtours/>

Step 3 : Click on “Register” menu link

Step 4 : Enter values for the following fields in the registration form.


- First Name
- Last Name
- Phone
- Email
- Address
- City
- State/Province
- Postal Code
- Country
- User Name
- Password
- Confirm Password

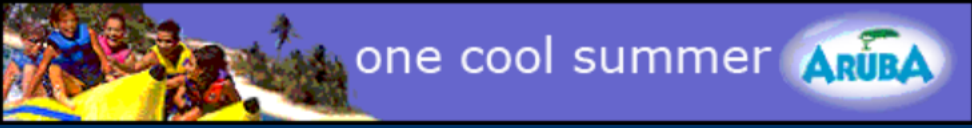

Step 5 : Click on “Submit” button

Step 6 : Click on “SIGN-OFF” menu link

Compress the project directory in to a single file and upload to the given link in the VLE.


See the sample form explained above. You will see this form once you click on the “REGISTER” menu link.



MERCURY
TOURS



one cool summer 

[SIGN-ON](#) [REGISTER](#) [SUPPORT](#) [CONTACT](#)

[Home](#)
[Flights](#)
[Hotels](#)
[Car Rentals](#)
[Cruises](#)
[Destinations](#)
[Vacations](#)


HTML
VERSION
[Use Java Version](#)


SAVINGS!
Rent A Car
CLICK HERE

REGISTER 

To create your account, we'll need some basic information about you. This information will be used to send reservation confirmation emails, mail tickets when needed and contact you if your travel arrangements change. Please fill in the form completely.

Contact Information

First Name:

Last Name:

Phone:

Email:

Mailing Information

Address:

City:

State/Province:

Postal Code:

Country:

User Information

User Name:

Password:

Confirm Password: