

Cucumber Report

22-Mar-2022, 1:52:19 pm

Start : Mar 22, 1:51:34.312 pm

End : Mar 22, 1:52:18.758 pm

Duration : 44.446 s

Features

Scenarios

Steps

PASSED - 0

FAILED - 0

SKIPPED - 3

PASSED - 3

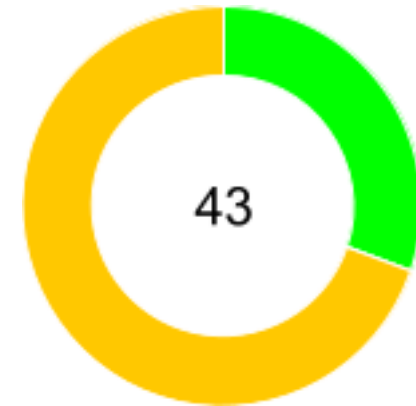
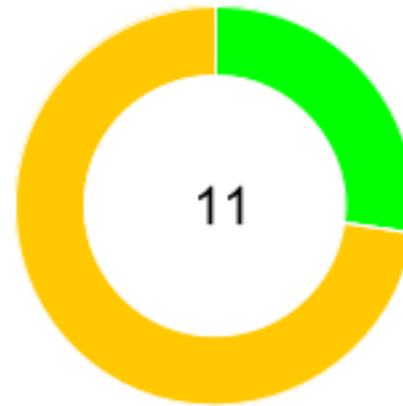
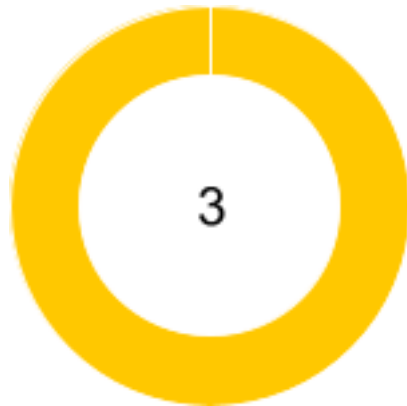
FAILED - 0

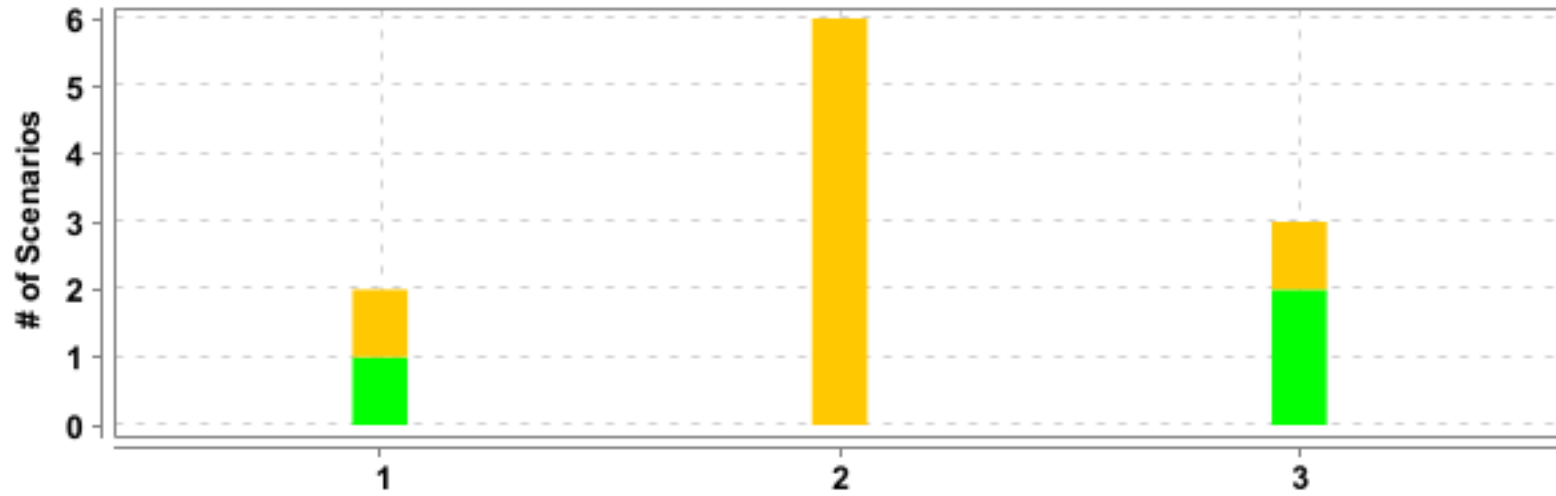
SKIPPED - 8

PASSED - 13

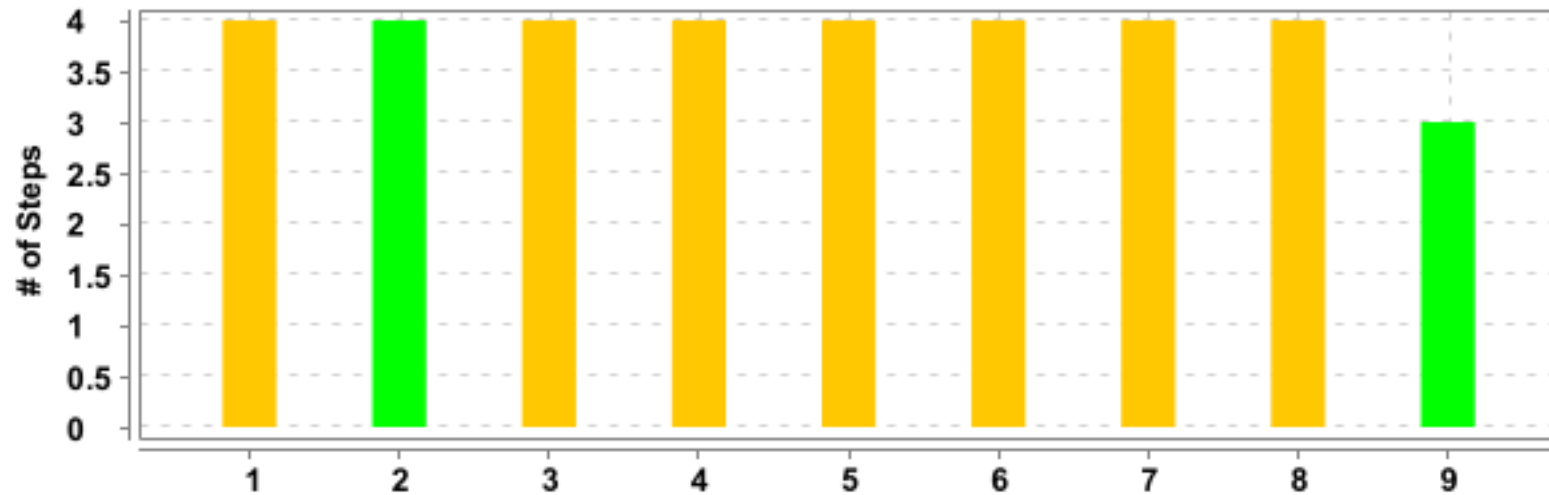
FAILED - 0

SKIPPED - 30





#	Feature Name	T	P	F	S	Duration
1	Account Page Feature	2	1	0	1	13.556 s
2	Contact Us Feature	6	0	0	6	10.830 s
3	Login page feature	3	2	0	1	20.049 s





#	Feature Name	Scenario Name	T	P	F	S	Duration
1	<u>Account Page Feature</u>	<u>Accounts page title</u>	4	0	0	4	2.425 s
2	<u>Account Page Feature</u>	<u>Accounts section count</u>	4	4	0	0	11.114 s
3	<u>Contact Us Feature</u>	<u>Contact Us scenario with different set of data</u>	4	0	0	4	1.855 s
4	<u>Contact Us Feature</u>	<u>Contact Us scenario with different set of data</u>	4	0	0	4	1.776 s
5	<u>Contact Us Feature</u>	<u>Contact Us scenario with different set of data</u>	4	0	0	4	1.739 s
6	<u>Contact Us Feature</u>	<u>Contact Us scenario with different set of data</u>	4	0	0	4	1.817 s
7	<u>Contact Us Feature</u>	<u>Contact Us scenario with different set of data</u>	4	0	0	4	1.773 s
8	<u>Contact Us Feature</u>	<u>Contact Us scenario with different set of data</u>	4	0	0	4	1.847 s
9	<u>Login page feature</u>	<u>Login page title</u>	3	3	0	0	8.291 s

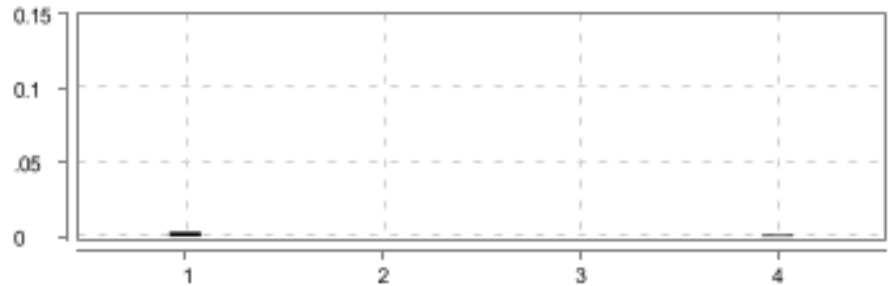



#	Feature Name	Scenario Name	T	P	F	S	Duration
10	Login page feature	Forgot Password link	2	0	0	2	1.774 s
11	Login page feature	Login with correct credentials	6	6	0	0	9.974 s

(F)- Account Page Feature

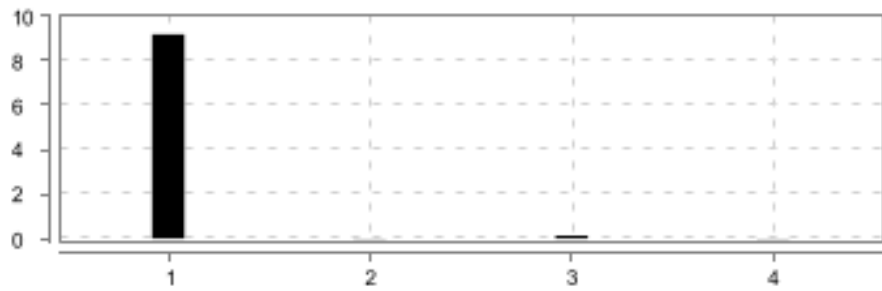

SKIPPED	DURATION - 13.556 s	Scenarios		Steps	
/ 1:51:34.312 pm // 1:51:47.868 pm /		Total - 2		Total - 8	
		Pass - 1		Pass - 4	
		Fail - 0		Fail - 0	
		Skip - 1		Skip - 4	

(S)- Accounts page title

SKIPPED		DURATION - 2.425 s			Steps		
/ 1:51:34.315 pm // 1:51:36.740 pm /					Total - 4		
Account Page Feature					Pass - 0		
@Skip					Fail - 0		
					Skip - 4		

#	Step / Hook Details		Status	Duration
1	Given user has already logged in to application		SKIPPED	0.003 s
	username	password		
	dineshrenganathan@solutionchamps.com	Welcome123\$		
2	Given user is on Accounts page		SKIPPED	0.000 s
3	When user gets the title of the page		SKIPPED	0.000 s
4	Then page title should be "My account - My Store"		SKIPPED	0.001 s

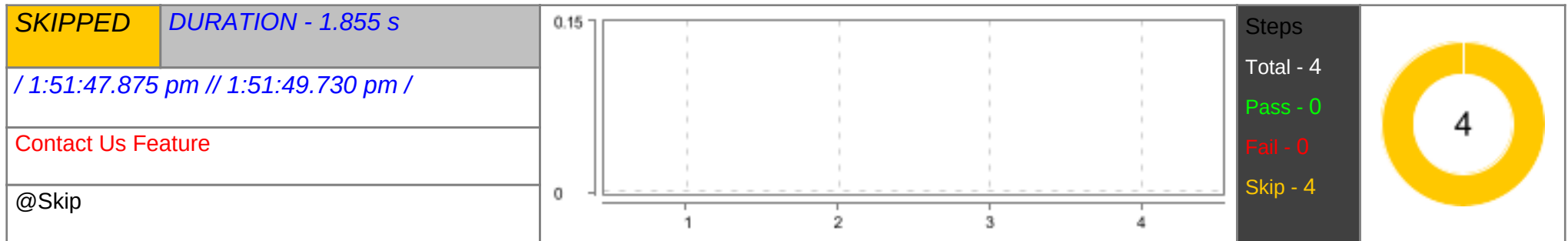
(S)- Accounts section count

<div>PASSED</div> <div>DURATION - 11.114 s</div>	<div></div>	<div>Steps</div> <div>Total - 4</div> <div>Pass - 4</div> <div>Fail - 0</div> <div>Skip - 0</div>	<div></div>
<div>/ 1:51:36.754 pm // 1:51:47.868 pm /</div>			
<div>Account Page Feature</div>			
<div>@smoke</div>			

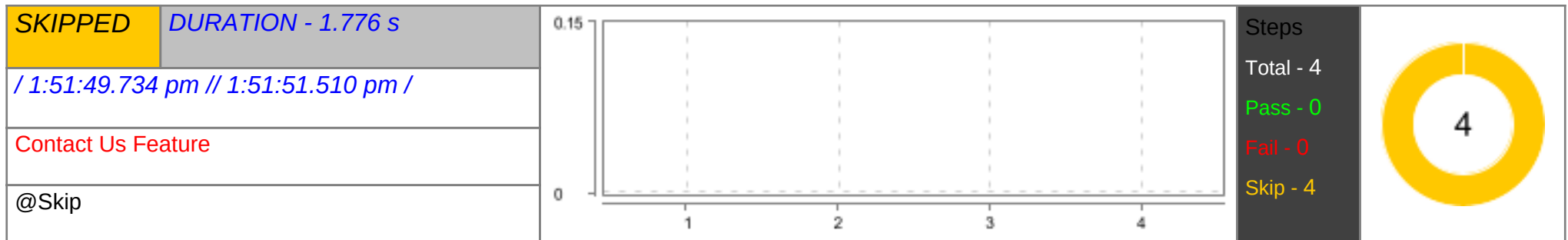
#	Step / Hook Details	Status	Duration	
1	Given user has already logged in to application	PASSED	9.177 s	
	username			password
	dineshrenganathan@solutionchamps.com			Welcome123\$
2	Given user is on Accounts page	PASSED	0.008 s	
3	Then user gets accounts section	PASSED	0.127 s	
	ORDER HISTORY AND DETAILS			
	MY CREDIT SLIPS			
	MY ADDRESSES			
	MY PERSONAL INFORMATION			
	MY WISHLISTS			
	Home			
4	And accounts section count should be 6	PASSED	0.008 s	

(F)- Contact Us Feature

SKIPPED	DURATION - 10.830 s	<div>Scenarios</div> <div>Total - 6</div> <div>Pass - 0</div> <div>Fail - 0</div> <div>Skip - 6</div>	<div><div></div></div> <div>6</div>	<div>Steps</div> <div>Total - 24</div> <div>Pass - 0</div> <div>Fail - 0</div> <div>Skip - 24</div>	<div><div></div></div> <div>24</div>
/ 1:51:47.874 pm // 1:51:58.704 pm /					

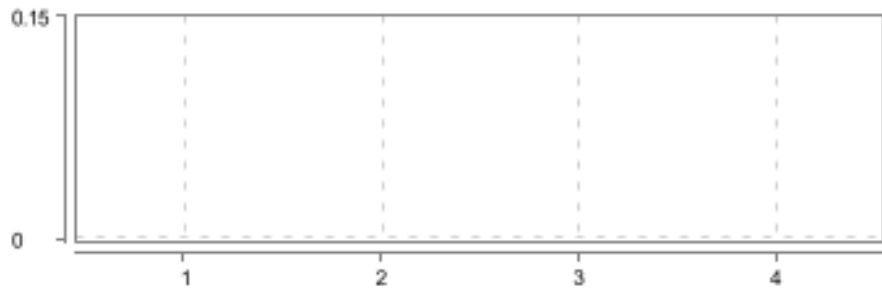

(S)- Contact Us scenario with different set of data

#	Step / Hook Details	Status	Duration
1	Given user navigates to contact us page	SKIPPED	0.000 s
2	When user fills the form from given sheetname "contactus" and rownumber 0	SKIPPED	0.000 s
3	And user clicks on send button	SKIPPED	0.000 s
4	Then it shows a successful message "Your message has been successfully sent to our team."	SKIPPED	0.000 s

(S)- Contact Us scenario with different set of data

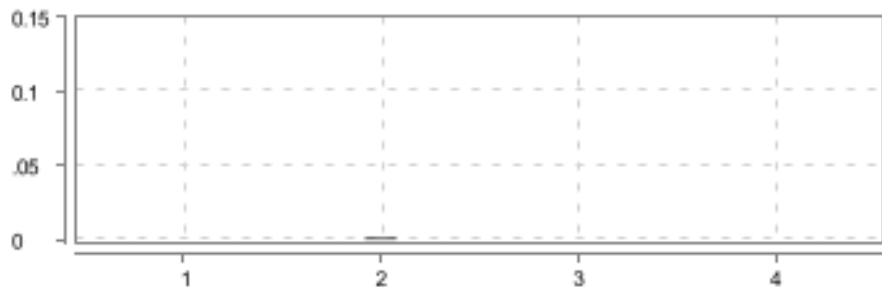

#	Step / Hook Details	Status	Duration
1	Given user navigates to contact us page	SKIPPED	0.000 s
2	When user fills the form from given sheetname "contactus" and rownumber 1	SKIPPED	0.000 s
3	And user clicks on send button	SKIPPED	0.000 s
4	Then it shows a successful message "Your message has been successfully sent to our team."	SKIPPED	0.000 s

(S)- Contact Us scenario with different set of data

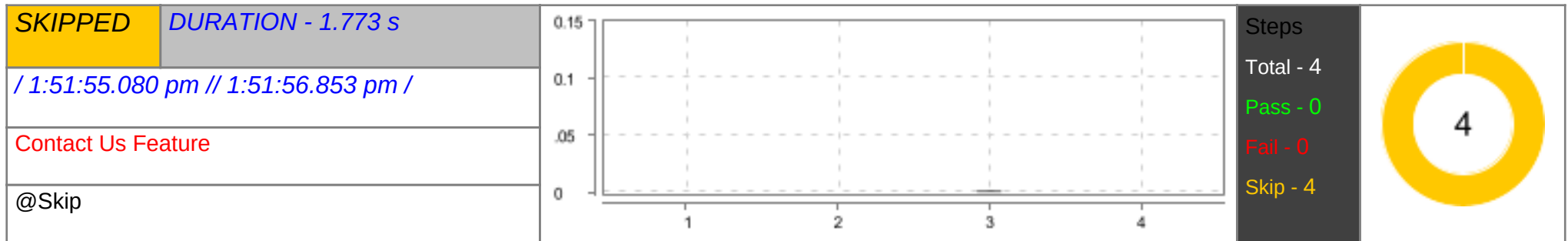
SKIPPED		DURATION - 1.739 s			Steps Total - 4 Pass - 0 Fail - 0 Skip - 4			
/ 1:51:51.513 pm // 1:51:53.252 pm /								
Contact Us Feature								
@Skip								

#	Step / Hook Details	Status	Duration
1	Given user navigates to contact us page	SKIPPED	0.000 s
2	When user fills the form from given sheetname "contactus" and rownumber 2	SKIPPED	0.000 s
3	And user clicks on send button	SKIPPED	0.000 s
4	Then it shows a successful message "Your message has been successfully sent to our team."	SKIPPED	0.000 s

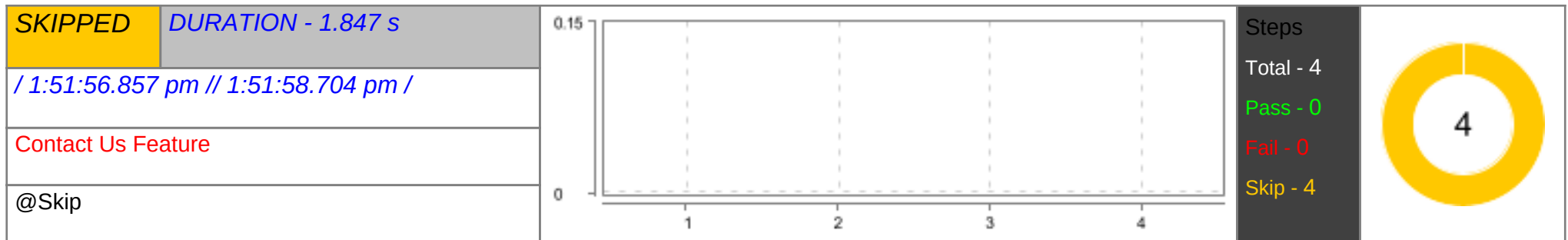
(S)- Contact Us scenario with different set of data

<div>SKIPPED</div> <div>DURATION - 1.817 s</div>			<div>Steps</div> <div>Total - 4</div> <div>Pass - 0</div> <div>Fail - 0</div> <div>Skip - 4</div>	
/ 1:51:53.259 pm // 1:51:55.076 pm /				
Contact Us Feature				
@Skip				

#	Step / Hook Details	Status	Duration
1	Given user navigates to contact us page	SKIPPED	0.000 s
2	When user fills the form from given sheetname "contactus" and rownumber 3	SKIPPED	0.001 s
3	And user clicks on send button	SKIPPED	0.000 s
4	Then it shows a successful message "Your message has been successfully sent to our team."	SKIPPED	0.000 s


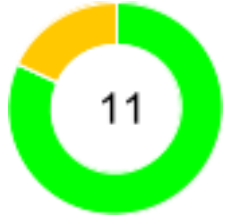
(S)- Contact Us scenario with different set of data

#	Step / Hook Details	Status	Duration
1	Given user navigates to contact us page	SKIPPED	0.000 s
2	When user fills the form from given sheetname "contactus" and rownumber 4	SKIPPED	0.000 s
3	And user clicks on send button	SKIPPED	0.001 s
4	Then it shows a successful message "Your message has been successfully sent to our team."	SKIPPED	0.000 s

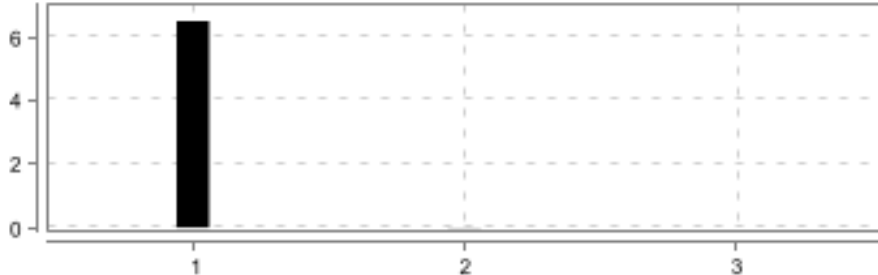

(S)- Contact Us scenario with different set of data

#	Step / Hook Details	Status	Duration
1	Given user navigates to contact us page	SKIPPED	0.000 s
2	When user fills the form from given sheetname "contactus" and rownumber 5	SKIPPED	0.000 s
3	And user clicks on send button	SKIPPED	0.000 s
4	Then it shows a successful message "Your message has been successfully sent to our team."	SKIPPED	0.000 s

(F)- Login page feature



SKIPPED	DURATION - 20.049 s	Scenarios		Steps	
/ 1:51:58.709 pm // 1:52:18.758 pm /		Total - 3		Total - 11	
		Pass - 2		Pass - 9	
		Fail - 0		Fail - 0	
		Skip - 1		Skip - 2	

(S)- Login page title

PASSED	DURATION - 8.291 s		Steps	
/ 1:51:58.709 pm // 1:52:07.000 pm /			Total - 3	
Login page feature			Pass - 3	
@smoke @Login			Fail - 0	
			Skip - 0	

#	Step / Hook Details	Status	Duration
1	Given user is on login page	PASSED	6.492 s
2	When user gets the title of the page	PASSED	0.007 s
3	Then page title should be "Login - My Store"	PASSED	0.000 s

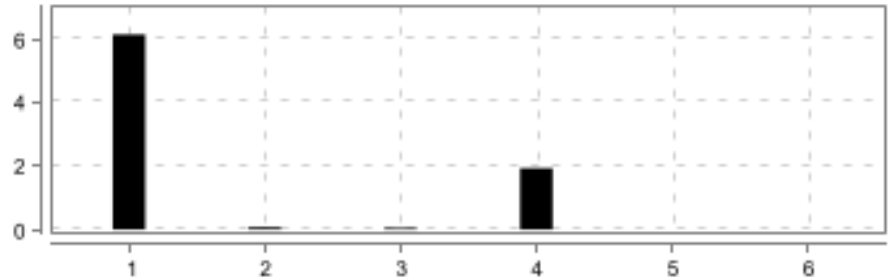

(S)- Forgot Password link

SKIPPED	DURATION - 1.774 s		Steps	
/ 1:52:07.007 pm // 1:52:08.781 pm /			Total - 2	
Login page feature			Pass - 0	
@Skip @Login			Fail - 0	
			Skip - 2	

#	Step / Hook Details	Status	Duration
1	Given user is on login page	SKIPPED	0.000 s

#	Step / Hook Details	Status	Duration
2	Then forgot your password link should be displayed	SKIPPED	0.000 s

(S)- Login with correct credentials

<div>PASSED</div> <div>DURATION - 9.974 s</div>		<div>Steps</div> <div>Total - 6</div> <div>Pass - 6</div> <div>Fail - 0</div> <div>Skip - 0</div>	
/ 1:52:08.784 pm // 1:52:18.758 pm /			
Login page feature			
@smoke @Login			

#	Step / Hook Details	Status	Duration
1	Given user is on login page	PASSED	6.137 s
2	When user enters username "dineshrenganathan@solutionchamps.com"	PASSED	0.072 s
3	And user enters password "Welcome123\$"	PASSED	0.053 s
4	And user clicks on Login button	PASSED	1.931 s
5	Then user gets the title of the page	PASSED	0.004 s
6	And page title should be "My account - My Store"	PASSED	0.000 s