



SALES REPORT

All



Sales By Category



Total Sales

\$12M

Total Quantity

1.30K

Total Profit

\$806K

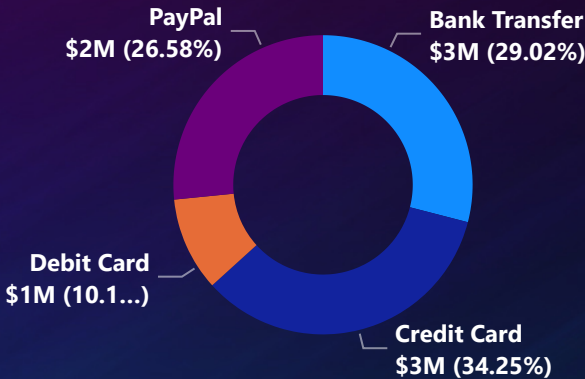
Avg Profit Per Unit

\$587

Sales By Country



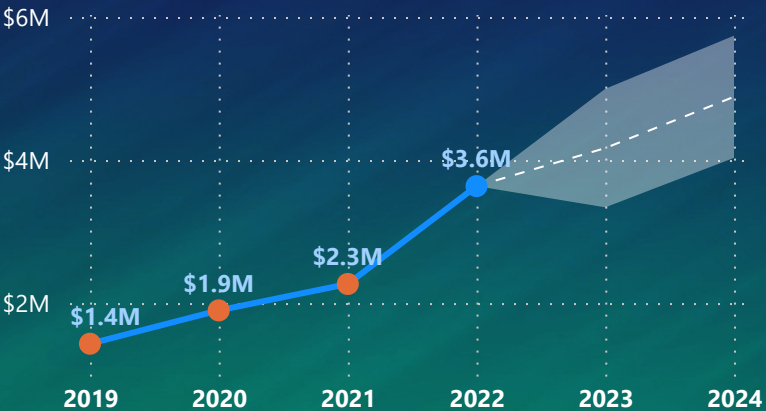
Sales By Payment Method



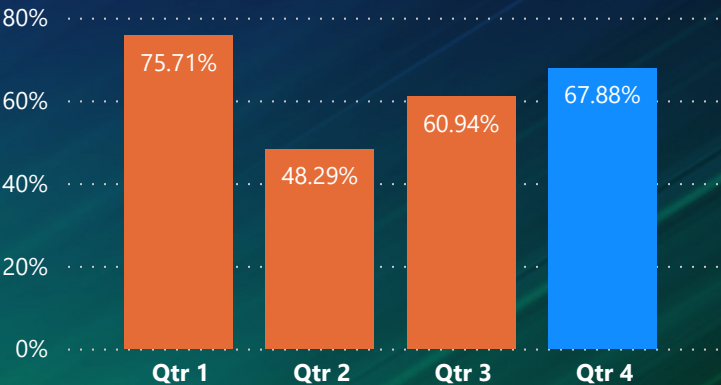
Top Distributors



Sales & Forecast



Sales Growth





HR REPORT



Total Employees

130

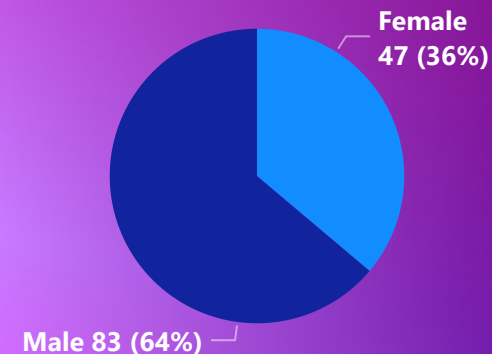
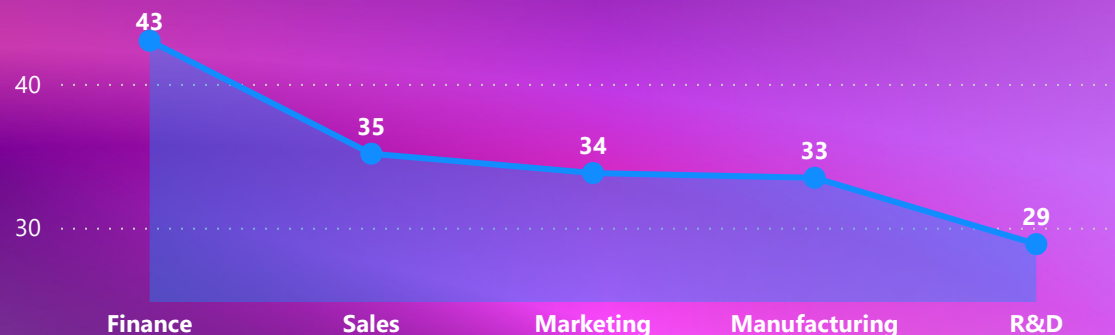
47%

Empl. Staying Far

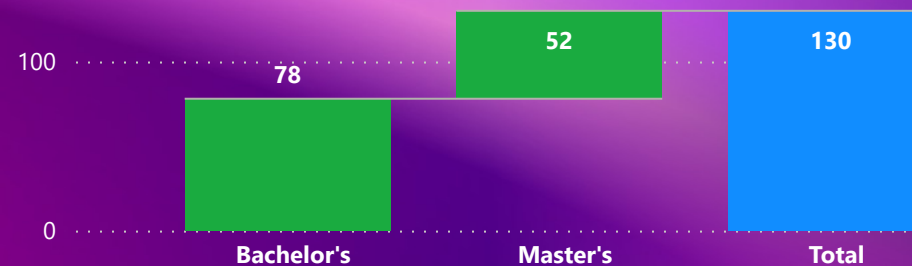
53%

Empl. Staying Near

Average of Age by Department



Employees by Education



Promotion Status

Not Due

117

Due For Promotion

13

Job Satisfaction By Experience

YearsInService	3	4	5	Total
4 Years		6		6
5 Years	6			6
6 Years	12	6		18
7 Years	2	8		10
8 Years	3	6	13	22
9 Years	3	13	9	25
10 Years	10	10	16	36
11 Years	3	4		7
Total	39	53	38	130

Average Job Satisfaction



Help Q&A un... Add synonyms now

Ask a question about your data

Try one of these to get started

top departments by average age employees

top departments by average job satisfaction

top employee grades by average age employees

top employee grades by average job satisfaction