

date

01-07-2024

31-07-2024

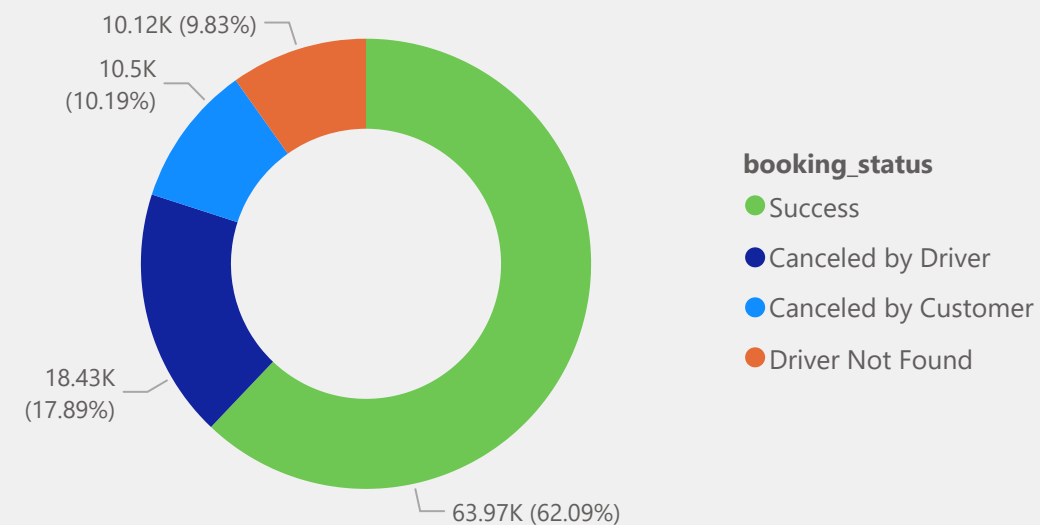
103024

Total booking_id

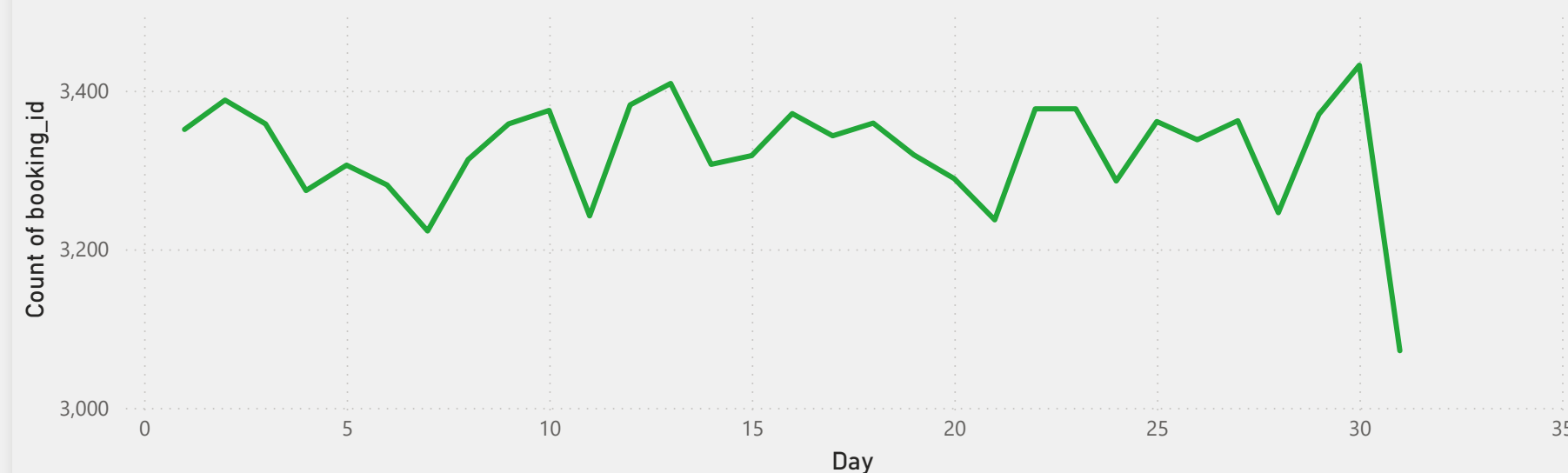
63967

Successful booking_id

Count of booking_status by booking_status



Count of booking_id by Day





Overall



Vehicle Type



Revenue









Cancellation



Ratings

01-07-2024

31-07-2024

Vehicle Type	Total Booking Value	Success Booking Value	Avg. Distance Travelled	Total Distance Travelled
 Prime Sedan	8.30M	5.22M	15.76	234.54K
 Prime SUV	7.93M	4.88M	15.27	223.85K
 Prime Plus	8.05M	5.02M	15.45	227.19K
 Mini	7.99M	4.89M	15.51	225.70K
 Auto	8.09M	5.05M	6.24	92.04K
 Bike	7.99M	4.97M	15.53	227.75K
 E-Bike	8.18M	5.05M	15.58	230.84K



Overall



Vehicle Type



Revenue

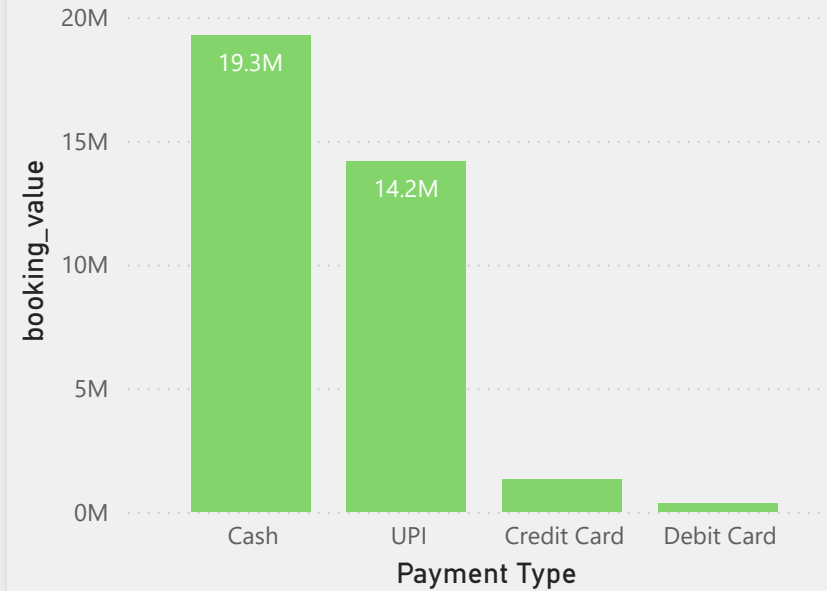


Cancellation



Ratings

booking_value by Payment Type



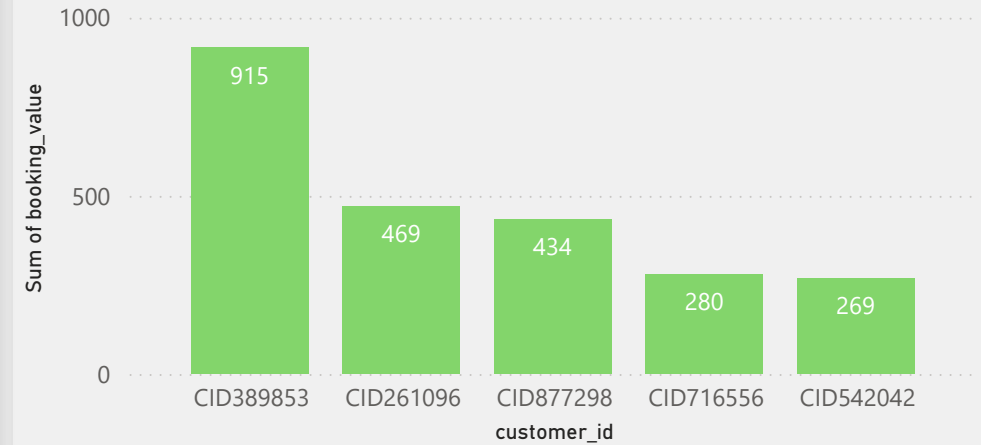
01-07-2024



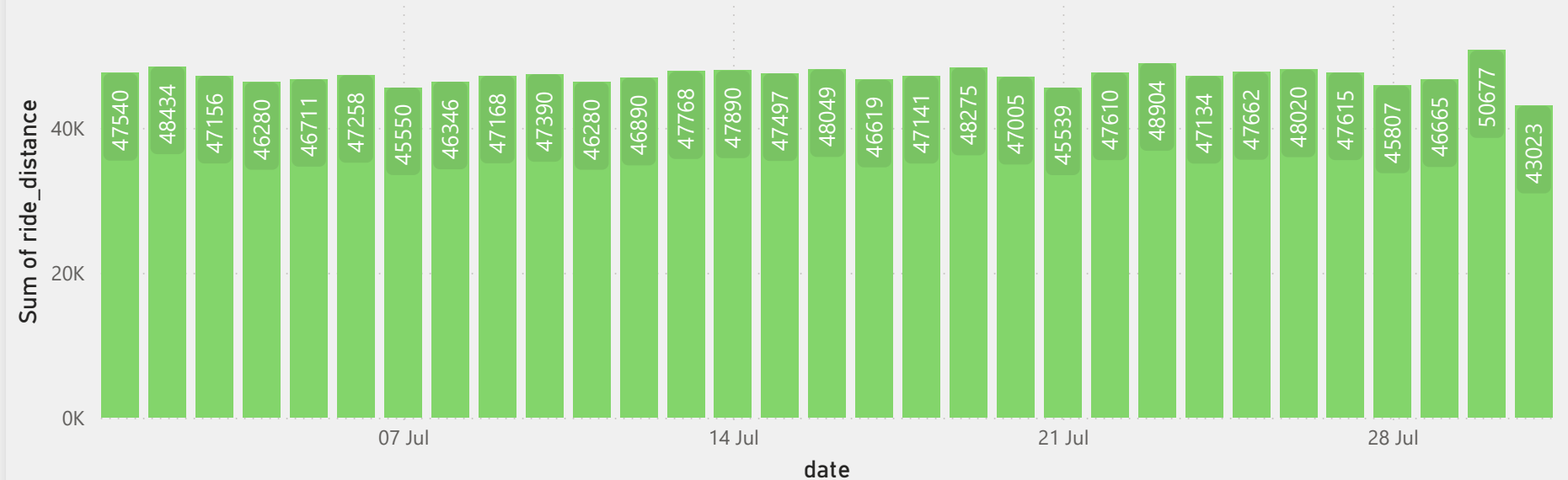
31-07-2024



Sum of booking_value by customer_id



Sum of ride_distance by date





Overall



Vehicle Type



Revenue

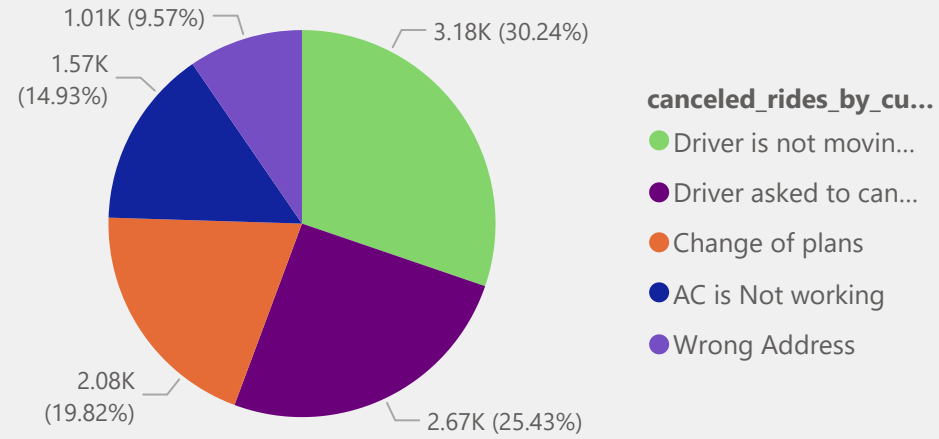


Cancellation

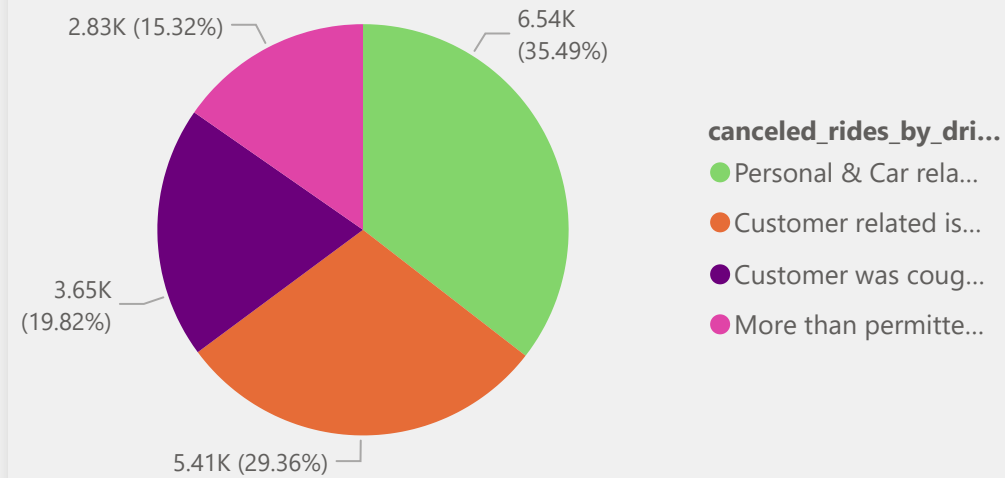


Ratings

Count of canceled_rides_by_customer by canceled_rides_by_customer



Count of canceled_rides_by_driver by canceled_rides_by_driver



103024

Total booking_id

date

01-07-2024

31-07-2024

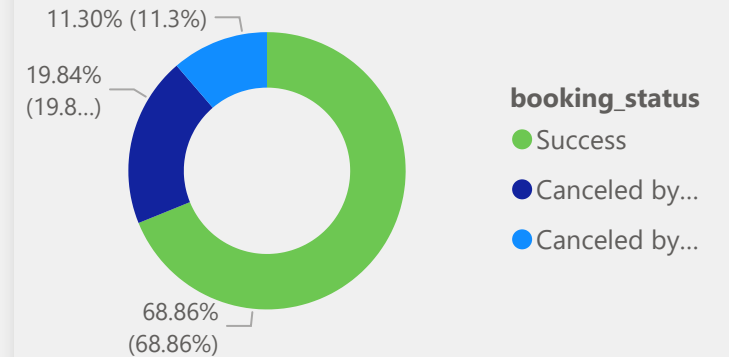
63967

Successful booking_id

28933

Canceled booking_id

% of booking_status





Overall



Vehicle Type



Revenue



Cancellation



Ratings

01-07-2024

31-07-2024

Driver Rating

Prime Sedan	Prime SUV	Prime Plus	Mini	Auto	Bike	E-Bike
2.5159	2.4590	2.4668	2.4793	2.4876	2.4823	2.4826

Customer Rating

Prime Sedan	Prime SUV	Prime Plus	Mini	Auto	Bike	E-Bike
2.5227	2.4550	2.4741	2.4824	2.4844	2.4878	2.4709