

PERFORMANCE ANALYSIS OF STUDENTS IN SECONDARY SCHOOL EXAMINATION

GENDER

FEMALE

MALE

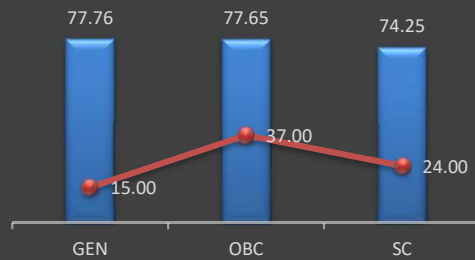
AREA

RURAL

STAFF WARD

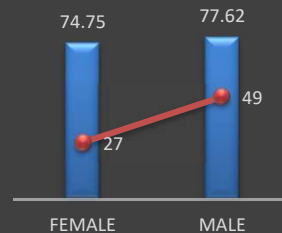
URBAN

Social Category wise Average Score

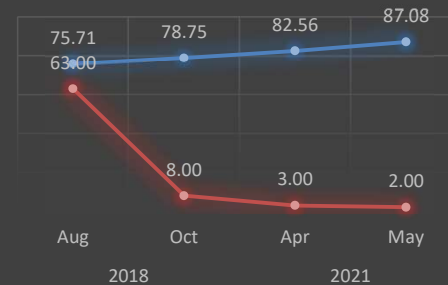


Average Percentage
Count of students

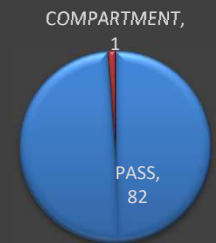
Gender-wise Average Score



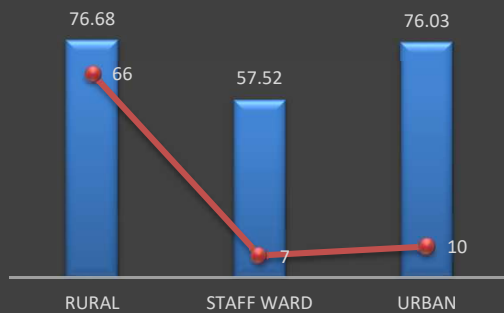
Average score of students vs their Month of Admission



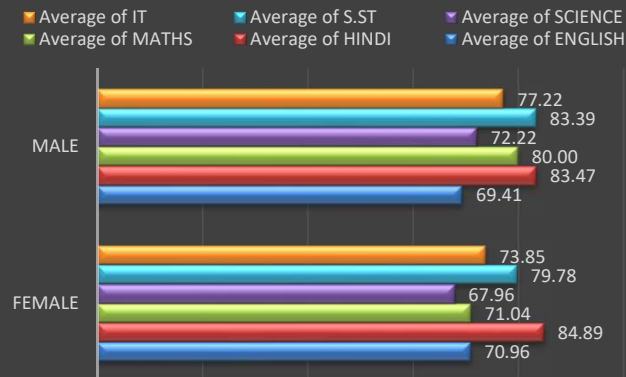
Progression Analysis in Secondary Examination



Average Score comparison between students hailing from Rural/Urban areas & children of staff members



Subject-wise average-score comparison among Male & Female students



Status of admission in Higher-Secondary

