


984.81M

Revenue

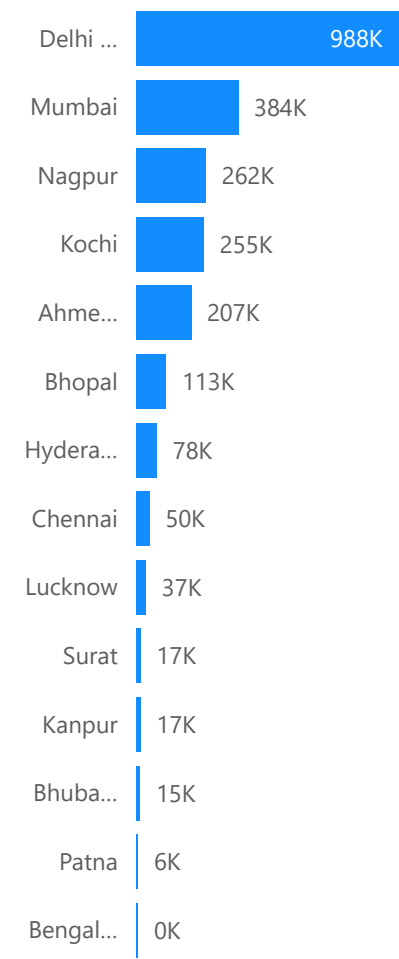
Revenue by Region



2M

Sales Qty

Sales Qty by Region



year

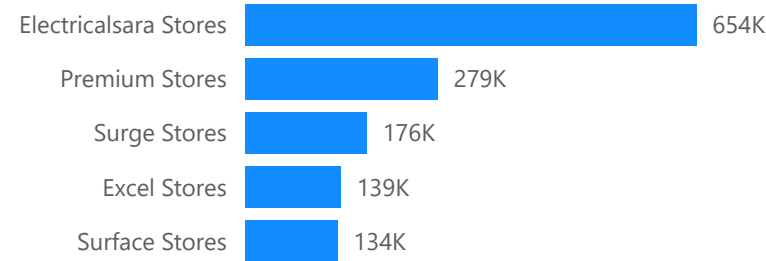
2017

2018

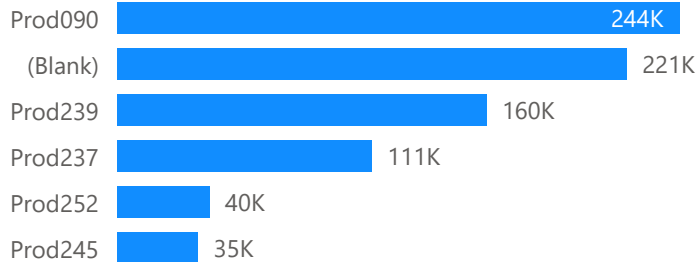
2019

2020

Sales Qty by Customer



Sales Qty by Product



- ☐ Jun 17
- ☐ Jul 17
- ☐ Aug 17
- ☐ Sep 17
- ☐ Oct 17
- ☐ Nov 17
- ☐ Dec 17
- ☐ Jan 18
- ☐ Feb 18
- ☐ Mar 18
- ☐ Apr 18
- ☐ May 18

Revenue

