

Sales Order Summary

CY MTD Order Amount

2.95M

Filters applied:
transaction_date.autoCalendar.InMTD: 1

CY YTD Order Amount

2.49M

Filters applied:
transaction_date.autoCalendar.Year: 2020

PY YTD Order Amount

2.24M

Filters applied:
transaction_date.autoCalendar.Year: 2019

CY Avg Discount

29.9%

Filters applied:
transaction_date.autoCalendar.Year: 2020

PY Avg Discount

29.8%

Filters applied:
transaction_date.autoCalendar.Year: 2019

State

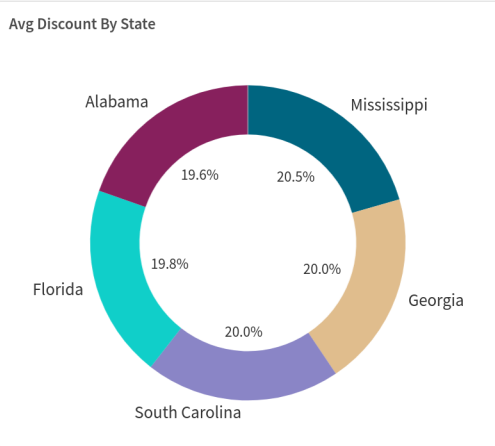
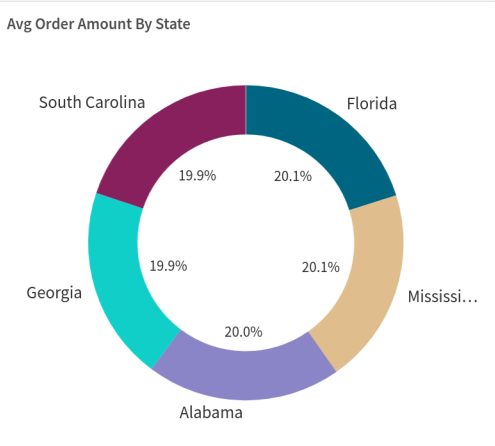
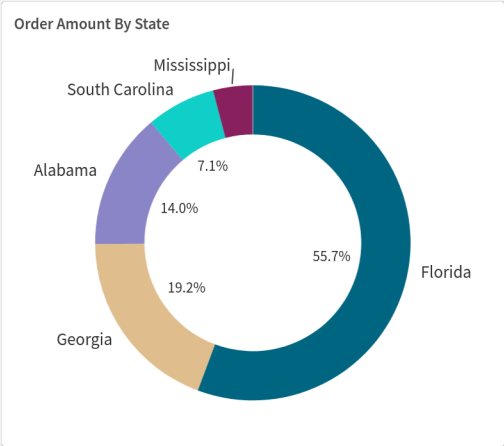
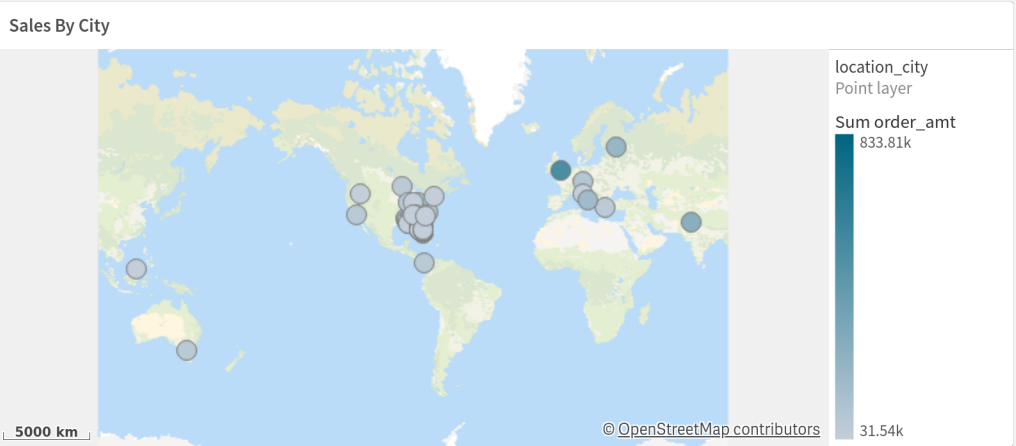
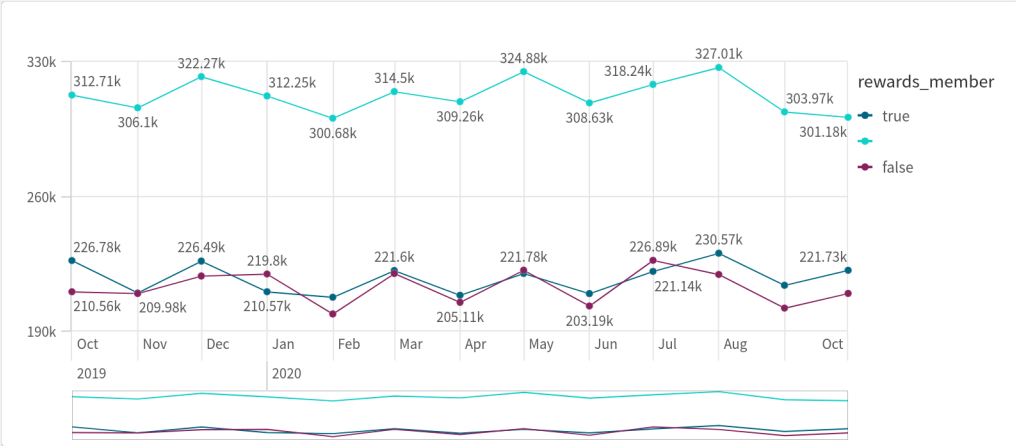
Alabama

Florida

Georgia

Mississippi

South Carolina



Top 5 Transactions By State

Transaction Date	Q	State	Q	Order Number
2/22/2020		Alabama		5144.08
6/12/2020		Alabama		5094.01
8/8/2020		Alabama		4895.56
9/5/2020		Alabama		5566.16
9/24/2020		Alabama		4939.41
12/30/2019		Florida		16716
5/11/2020		Florida		16830.89
7/3/2020		Florida		16691.04
7/19/2020		Florida		17767.79
8/15/2020		Florida		16668.79
12/9/2019		Georgia		7128.87
12/11/2019		Georgia		6919.72
4/21/2020		Georgia		6986.4