


Part1 : Varified


File Name: P1Multiplication.html

**Markup Validation Service**
Check the markup (HTML, XHTML, ...) of Web documents

[Jump To:](#) [Notes and Potential Issues](#) [Congratulations · Icons](#)

This document was successfully checked as HTML5!

Result:	Passed, 1 warning(s)		
Address :	<input type="text" value="http://web.engr.oregonstate.edu/~disatapp/HW2/P1Multiplication.html"/>		
Encoding :	utf-8	<input type="button" value="(detect automatically)"/>	
Doctype :	HTML5	<input type="button" value="(detect automatically)"/>	
Root Element:	html		

[Try now the W3C Validator Suite™](#) premium service that checks your entire website and evaluates its conformance with W3C open standards to quickly identify those portions of your website that need your attention.

Rendered page:

JavaScript Multiplication Table

By Pavin Disatapundhu

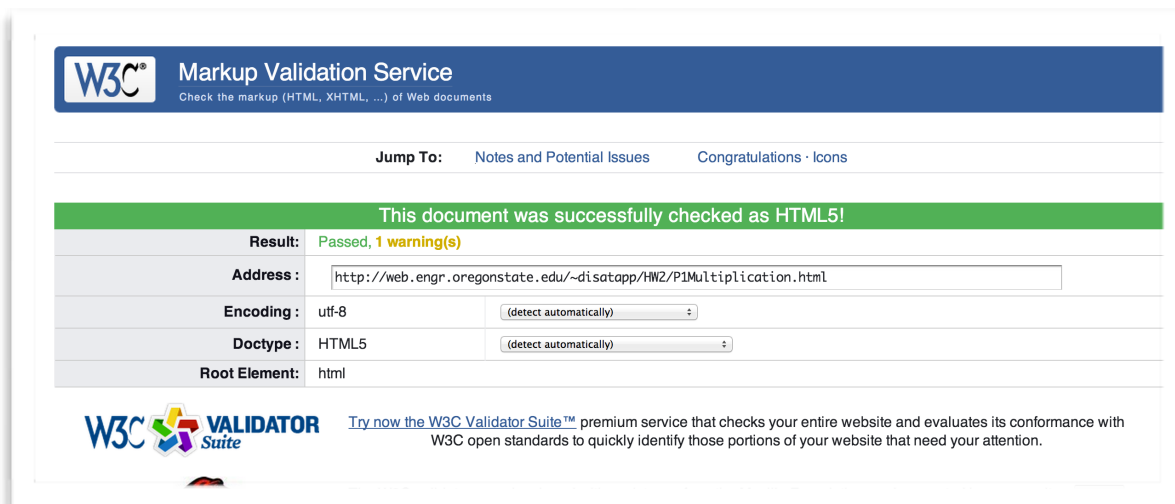
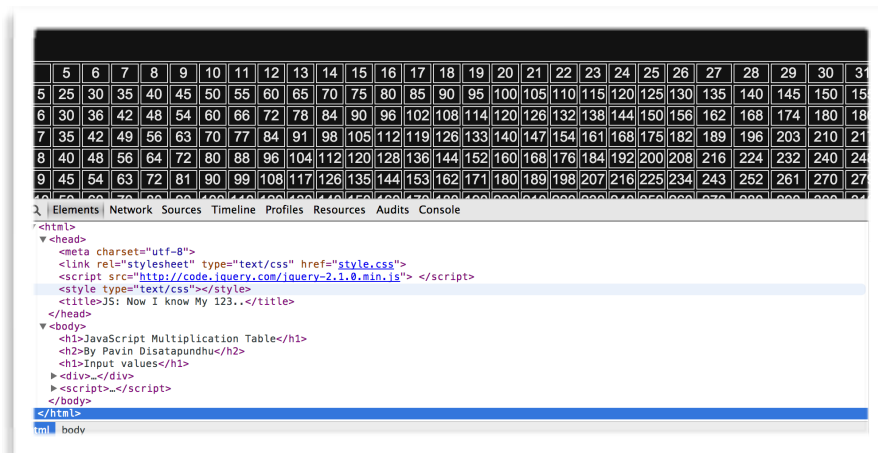
Input values

Enter Min Value:

Enter Max Value:

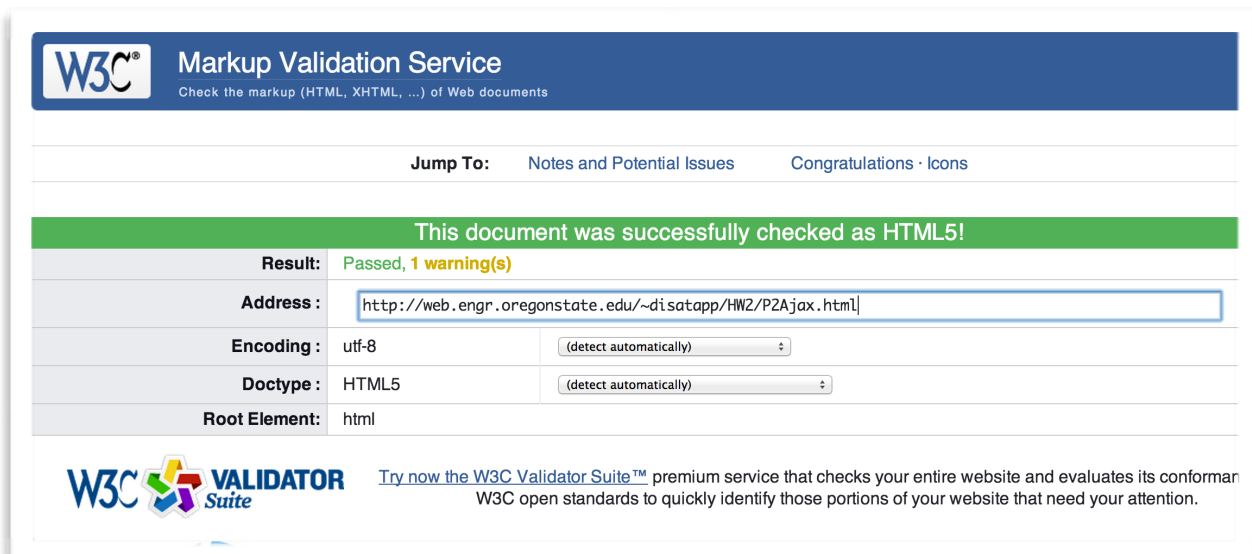
	5	6	7	8	9	10	11	12	13	14	15	16	17	18	19	20	21	22	23	24	25	26	27	28	29	30	31	32	33	34	35	36	37	38
5	25	30	35	40	45	50	55	60	65	70	75	80	85	90	95	100	105	110	115	120	125	130	135	140	145	150	155	160	165	170	175	180	185	190
6	30	36	42	48	54	60	66	72	78	84	90	96	102	108	114	120	126	132	138	144	150	156	162	168	174	180	186	192	198	204	210	216	222	228
7	35	42	49	56	63	70	77	84	91	98	105	112	119	126	133	140	147	154	161	168	175	182	189	196	203	210	217	224	231	238	245	252	259	266
8	40	48	56	64	72	80	88	96	104	112	120	128	136	144	152	160	168	176	184	192	200	208	216	224	232	240	248	256	264	272	280	288	296	304
9	45	54	63	72	81	90	99	108	117	126	135	144	153	162	171	180	189	198	207	216	225	234	243	252	261	270	279	288	297	306	315	324	333	342
10	50	60	70	80	90	100	110	120	130	140	150	160	170	180	190	200	210	220	230	240	250	260	270	280	290	300	310	320	330	340	350	360	370	380
11	55	66	77	88	99	110	121	132	143	154	165	176	187	198	209	220	231	242	253	264	275	286	297	308	319	330	341	352	363	374	385	396	407	418
12	60	72	84	96	108	120	132	144	156	168	180	192	204	216	228	240	252	264	276	288	300	312	324	336	348	360	372	384	396	408	420	432	444	456
13	65	78	91	104	117	130	143	156	169	182	195	208	221	234	247	260	273	286	299	312	325	338	351	364	377	390	403	416	429	442	455	468	481	494
14	70	84	98	112	126	140	154	168	182	196	210	224	238	252	266	280	294	308	322	336	350	364	378	392	406	420	434	448	462	476	490	504	518	532
15	75	90	105	120	135	150	165	180	195	210	225	240	255	270	285	300	315	330	345	360	375	390	405	420	435	450	465	480	495	510	525	540	555	570
16	80	96	112	128	144	160	176	192	208	224	240	256	272	288	304	320	336	352	368	384	400	416	432	448	464	480	496	512	528	544	560	576	592	608
17	85	102	119	136	153	170	187	204	221	238	255	272	289	306	323	340	357	374	391	408	425	442	459	476	493	510	527	544	561	578	595	612	629	646

HTML tree??:

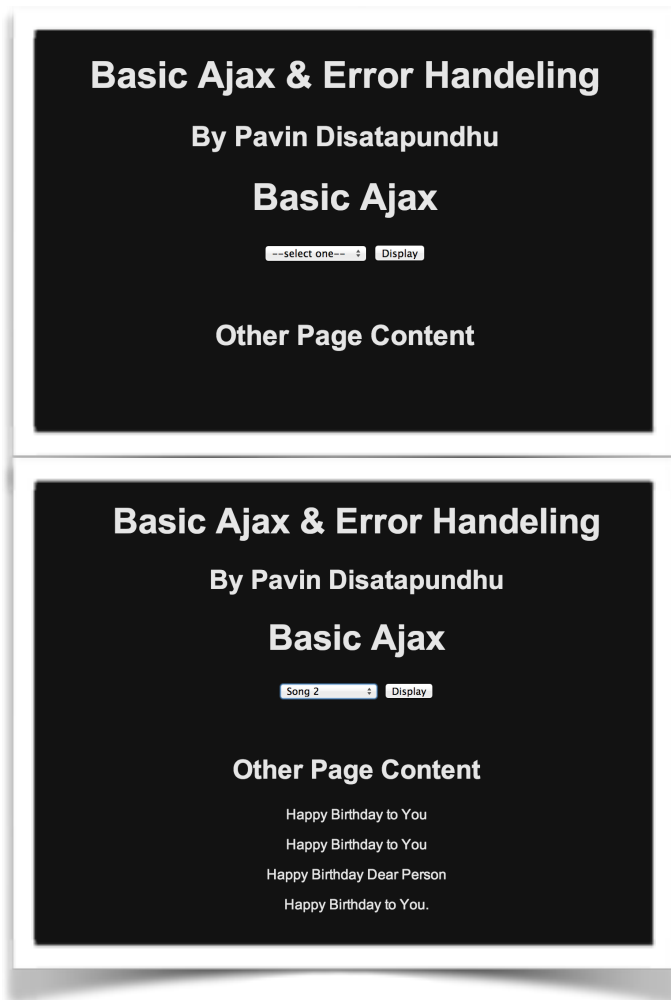


Part 2: Verified

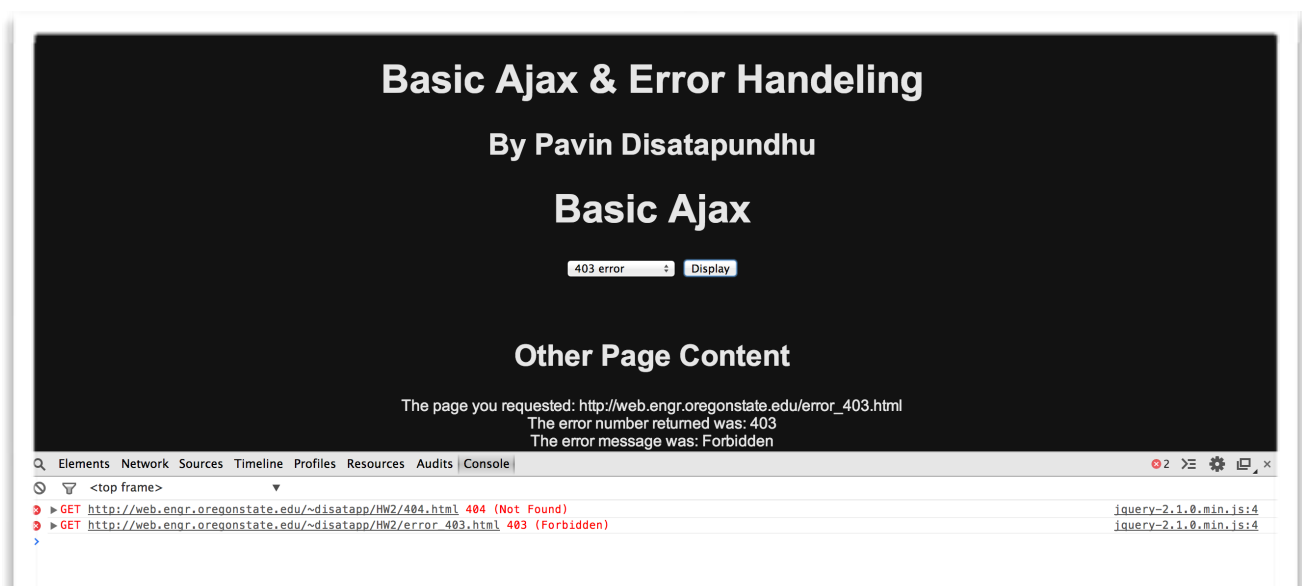
File Name: P2Ajax.html



Rendered page:




With console: This confused me because they the instructions suggest that be induce an error, therefor we will have a 404 and 403 display.



Part 3: Verified


File Name: P2Ajax.html

**Markup Validation Service**
Check the markup (HTML, XHTML, ...) of Web documents

Jump To: [Notes and Potential Issues](#) [Congratulations - Icons](#)

This document was successfully checked as HTML5!

Result:	Passed, 1 warning(s)	
Address :	<input type="text" value="http://web.engr.oregonstate.edu/~disatapp/HW2/P3Local.html"/>	
Encoding :	utf-8	<input type="button" value="(detect automatically)"/>
Doctype :	HTML5	<input type="button" value="(detect automatically)"/>
Root Element:	html	

[Try now the W3C Validator Suite™](#) premium service that checks your entire website and evaluates its conformance with W3C open standards to quickly identify those portions of your website that need your attention.

save string

Local Storage and Error Handling

By Pavin Disatapundhu

Local Storage

Enter a string:

Display Output

Hello

nts Network Sources Timeline Profiles Resources Audits Console

<top frame>

Local Storage and Error Handling

By Pavin Disatapundhu

Local Storage

Enter a string:

Save String Clear String Prepend Append Display String

Display Output

Elements Network Sources Timeline Profiles Resources Audits Console

<top frame>

>

clear string
prepend

Local Storage and Error Handling

By Pavin Disatapundhu

Local Storage

Enter a string:

Save String Clear String Prepend Append Display String

Display Output

HiHello

Elements Network Sources Timeline Profiles Resources Audits Console

<top frame>

>

Local Storage and Error Handling

By Pavin Disatapundhu

Local Storage

Enter a string: Hi

Save String

Clear String

Prepend

Append

Display String

Display Output

HiHelloHi

Elements Network Sources Timeline Profiles Resources Audits Console

<top frame>

Append