



Hospital Emergency Room Dashboard

MONTHLY VIEW Feb 2024

Year
2024

Month n...
Feb



No of Patient

431



Avg Wait Time

36.7 Min



Patient Satisfaction Score

4.72




No of Patient Referred

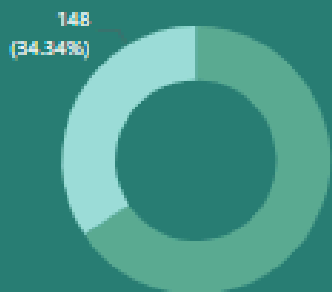
179

Patient Admission Status

Admission Status	Patients	% of Patient
Not Admitted	207	48.03%
Admitted	224	51.97%



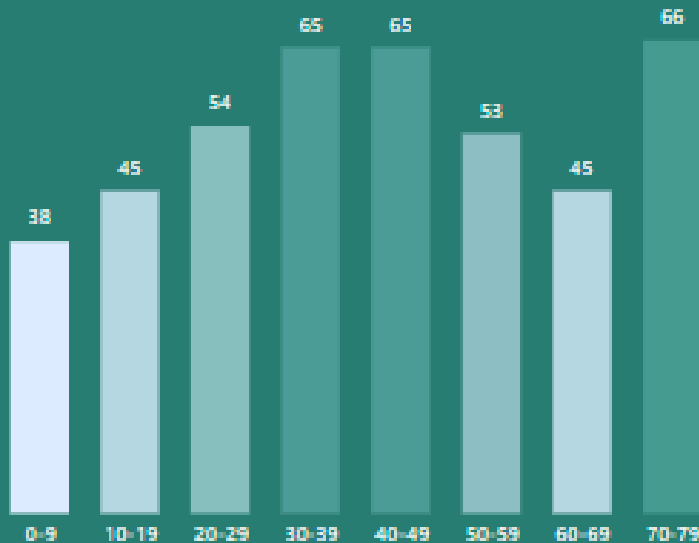
No of Patient seen within 30min



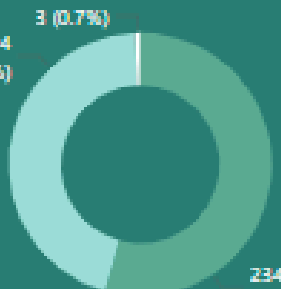
Waittime Status

- Target Missed
- Within Target

No of Patient by Age Group



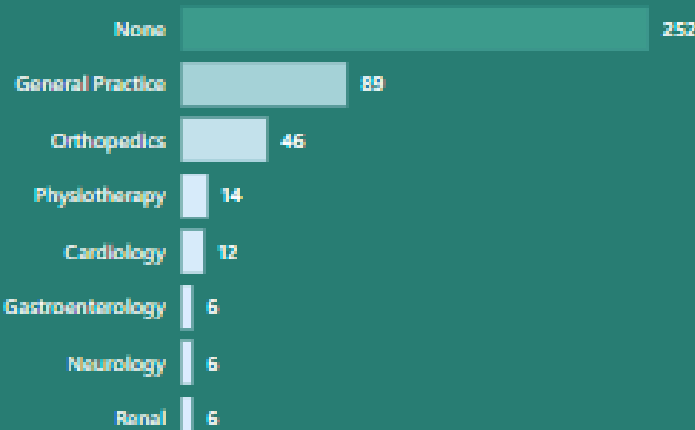
No of Patient by Gender




Patient Gender

- Male
- Female
- Not Confirmed

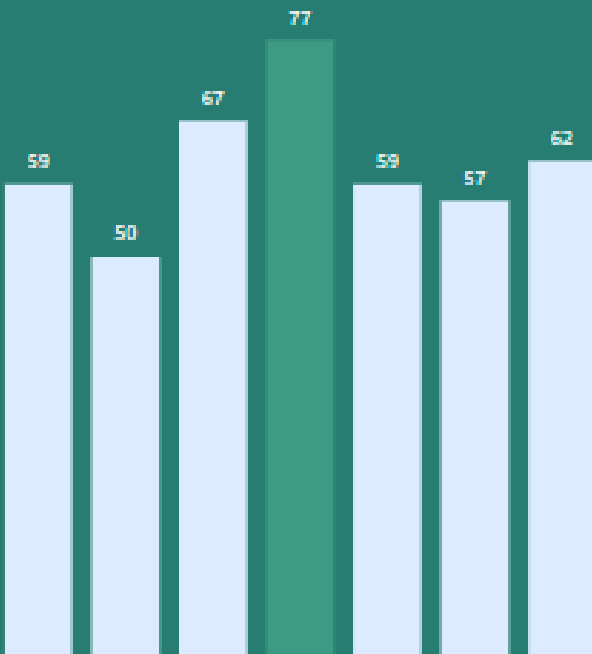
No of Patient by Department Referral



No of Patient by Patient Race



No of Patient by Day Name



Hours	Mon	Tue	Wed	Thu	Fri	Sat	Sun
00-02	7	3	6	6	4	2	5
03-04	6	4	5	6	5	3	
05-06	3	7	5	4	7	5	6
07-08	6	5	2	7	2	6	2
09-10	5	3	6	9	2	10	3
11-12	8	5	5	3	7	9	8
13-14	6	5	8	6	4	1	6
15-16	3	1	5	5	3	4	10
17-18	2	5	7	10	6	4	3
19-20	8	2	4	6	5	2	4
21-22	3	5	6	5	8	5	7
23-24	2	5	8	10	6	6	8