

TATA ECOMMERCE SALES DASHBOARD

Qtr 1

Qtr 2

Qtr 3

Qtr 4

Bihar



875

Sum of Average

375

Sum of Profit

36

Sum of Quantity

2611

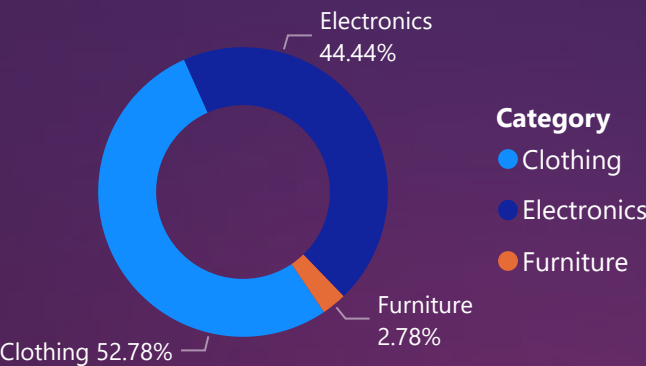
Sum of Amount

Sum of Profit by State


Bihar



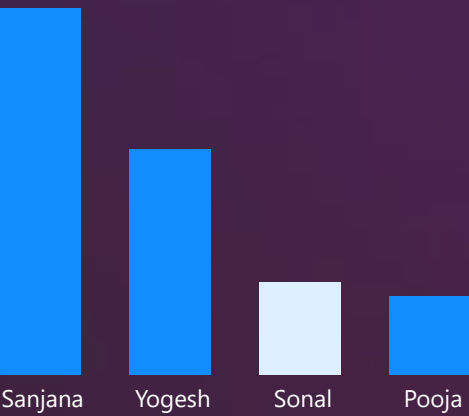
Sum of Quantity by Category



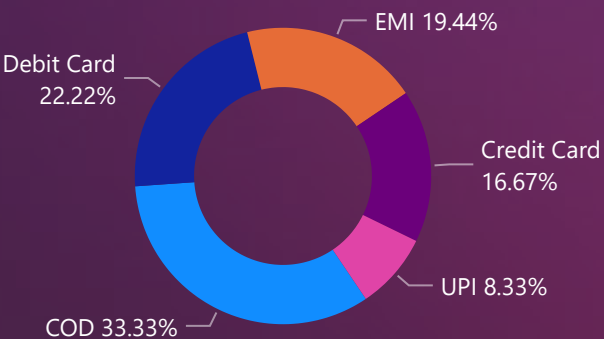
Sum of Profit by Month



Sum of Amount by CustomerName



Sum of Quantity by PaymentMode



Sum of Profit by Sub-Category



## Build visuals with your data

Select or drag fields from the **Data** pane onto the report canvas.

