

Credit Card Transaction Report

Revenue

55M

Amount

45M

Interest

8M

Count

656K

Card_Category	Sum of Revenue	Sum of Total_Trans_Amt	Sum of Interest_Earned
Blue	4,61,39,397.74	36957875	64,95,887.74
Gold	24,54,072.16	2024078	3,73,784.16
Platinum	11,35,608.05	953314	1,61,629.05
Silver	55,86,332.28	4586746	8,12,081.28
Total	5,53,15,410.23	44522013	78,43,382.23

Q4

Q3

Q2

Q1

Week_Start_Date

All

F

M

Mid

Low

High

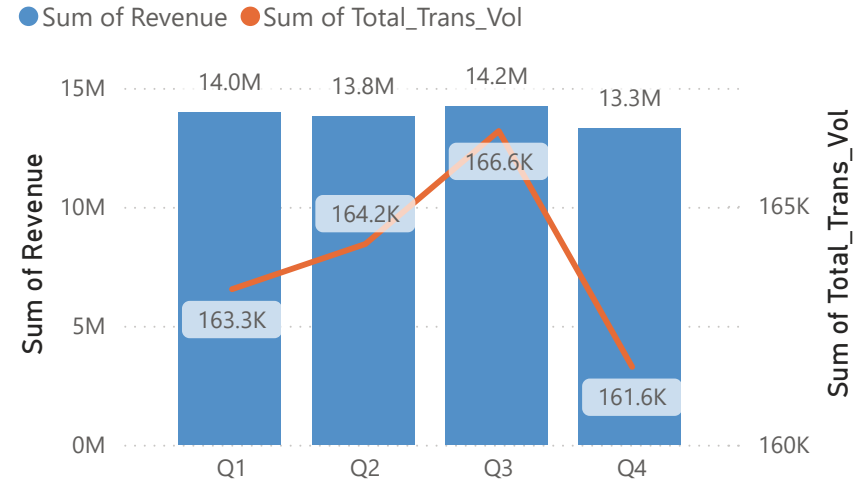
Silver

Blue

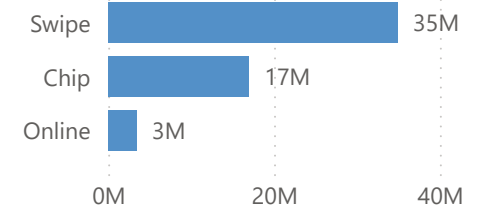
Gold

Platinum

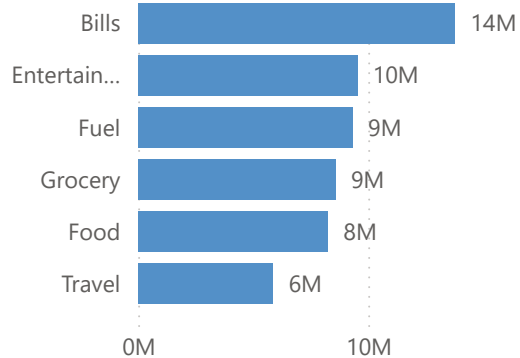
Qtr Revenue and total transaction count



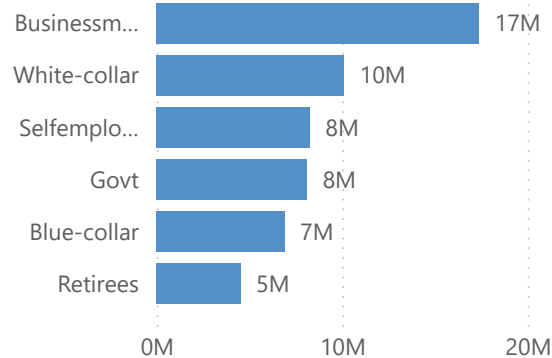
Revenue by use chip



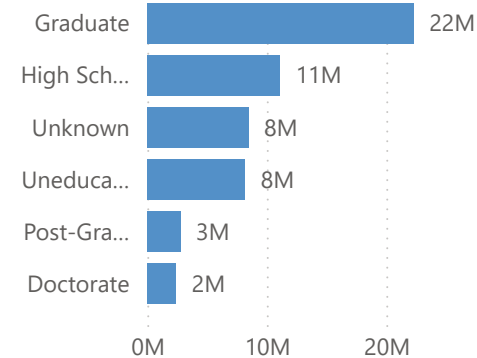
Revenue by Expenditure Type



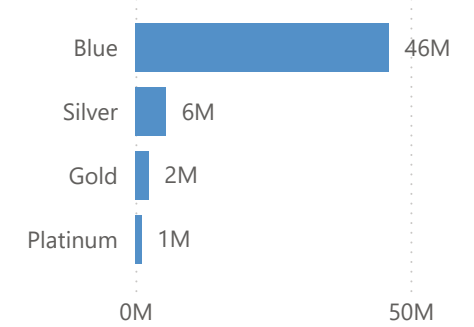
Revenue by Job Type



Revenue by Card category



Revenue by Card category



Build visuals with your data

Select or drag fields from the **Data** pane onto the report canvas.

