

HR Attrition Dashboard

Total Employee

882

Attrition Rate

17.0%

Attrition Count

150

Active Employee

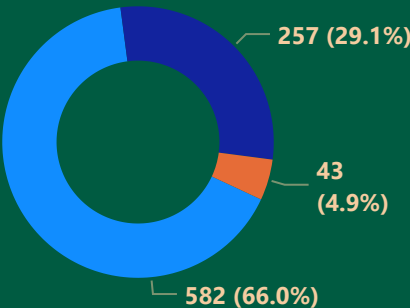
732

Average Age

37

Employee Count by Department

R&D Sales HR



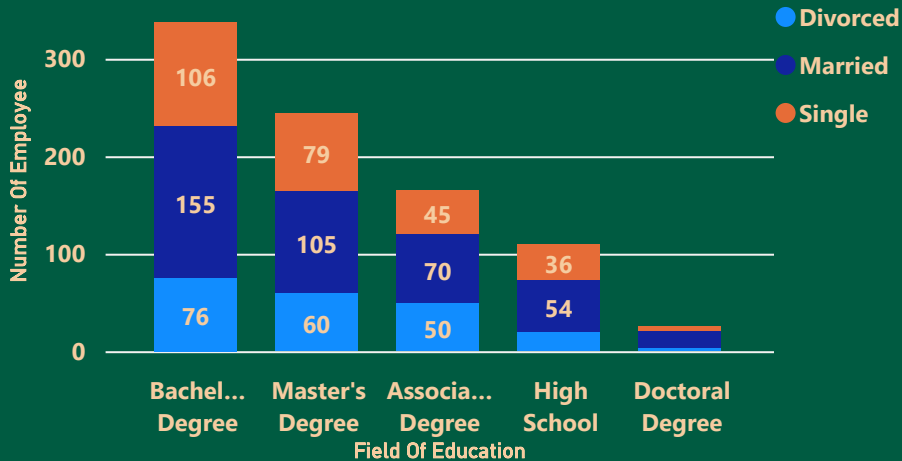
By Job Role

All

Female

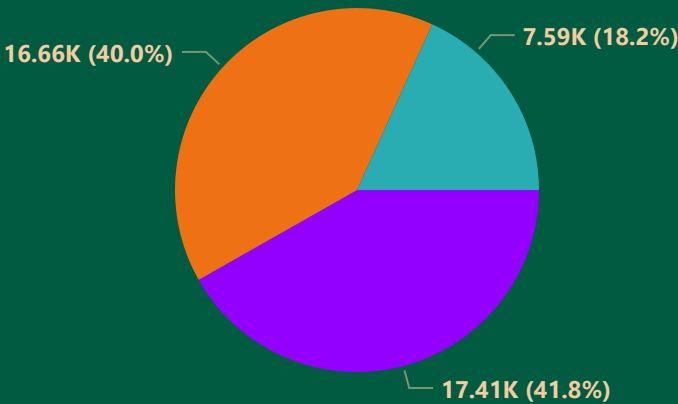
Male

Employee Count by Education



Average Monthly Income by Job Role

Manager Research Director Healthcare Representative



Satisfaction-Rating Based on Job Roles

Job Role	1	2	3	4	Total
Sales Representative	4	7	10	7	28
Human Resources	4	11	7	8	30
Research Director	7	8	18	13	46
Manager	10	9	14	19	52
Manufacturing Director	8	18	22	19	67
Healthcare Representative	16	10	25	25	76
Laboratory Technician	23	24	37	44	128
Research Scientist	23	23	43	59	148
Total	125	140	214	253	732

Active Employee & Attrition Count by Age Group

