



Order Date
All values

Pizza Category
All

PEAK HOURS

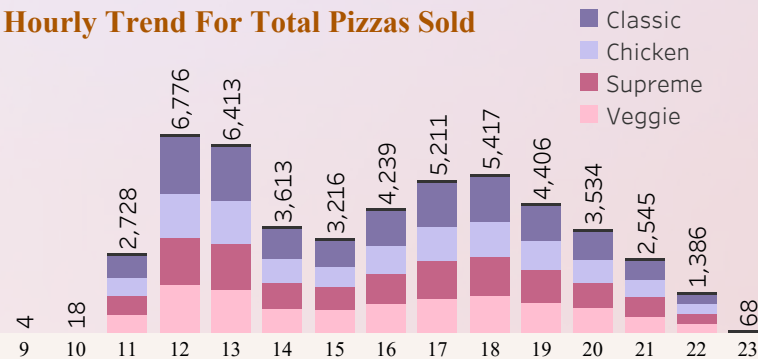
Peak orders occur between 12:00 PM and 1:00 PM, as well as in the evening from 4:00 PM to 7:00 PM.

PIZZA STORE SALES REPORT

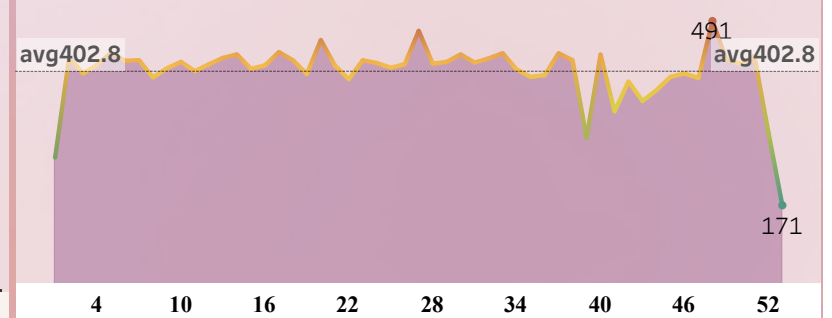


Total Revenue	Total Pizzas Sold	Total Orders	Avg Order Value	Avg Pizzas Per Order
\$817.9K	49.6K	21.4K	\$38.3	2.32

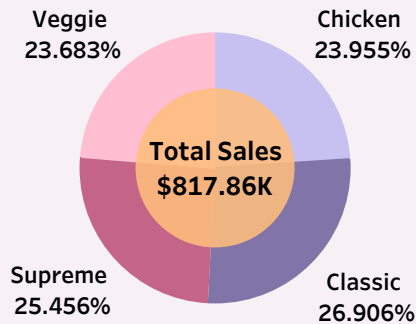
Hourly Trend For Total Pizzas Sold



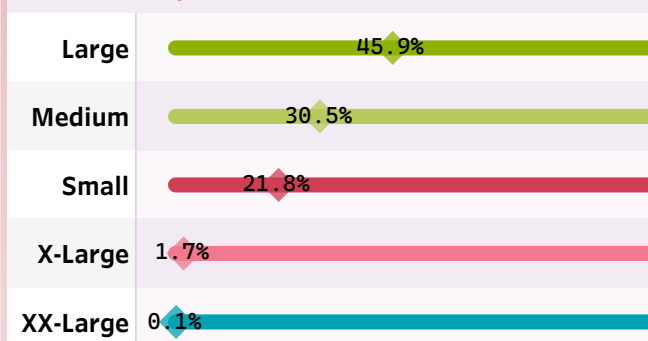
Weekly Trend For Total Hours



Percentage of sales by pizza category



% of Sales by Pizza Size



Total Orders & Pizza Sold by Pizza Category

Pizza Category	Total Orders	Total Pizzas Sold
Chicken	(11,050)	8,536
Classic	(14,888)	10,859
Supreme	(11,987)	9,085
Veggie	(11,649)	8,941



Order Date
All values

Pizza Category
All

PEAK HOURS

Peak orders occur between
12:00 PM and 1:00 PM, as
well as in the evening from
4:00 PM to 7:00 PM.



HOME



Best/Worst Sellers

PIZZA STORE SALES REPORT



Total Revenue
\$817.9K



Total Pizzas Sold
49.6K



Total Orders
21.4K

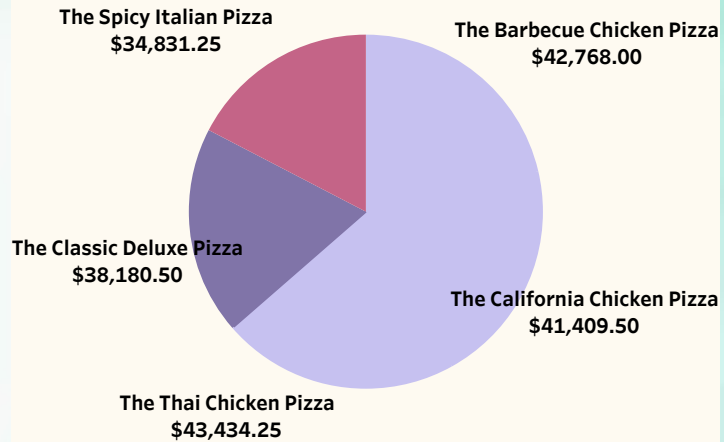


Avg Order Value
\$38.3



Avg Pizzas Per Order
2.32

Top 5 Pizzas by Revenue



Top 5 Pizzas Sold by Quantity

