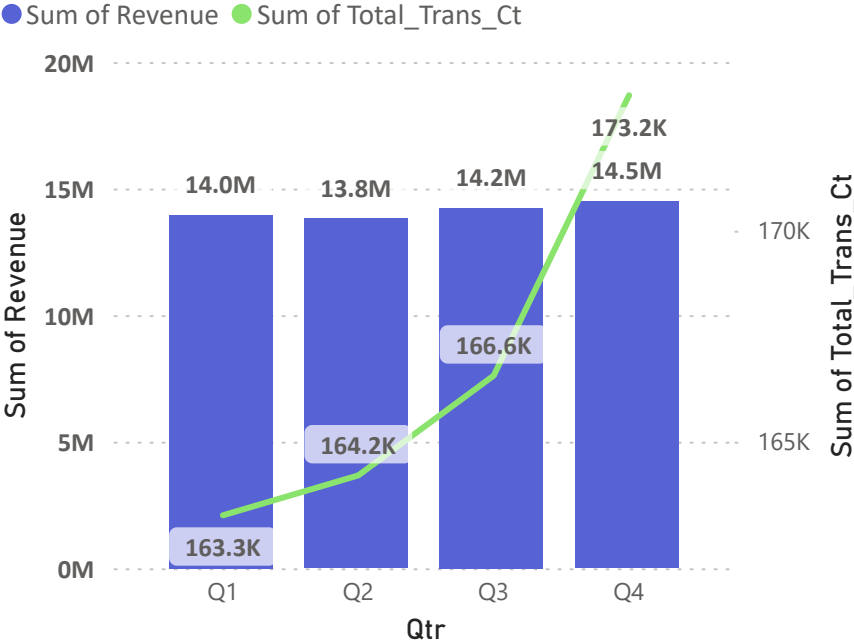


Credit Card Transaction Report

Qtr Revenue and Total Transaction Count



Revenue

57M

Transaction Amount

46M

Total Interest

8.0M

Transaction Count

667.2K

Gold

Silver

Blue

Platinum

Q4

Q3

Q2

Q1

F

M

Week_Start_Date

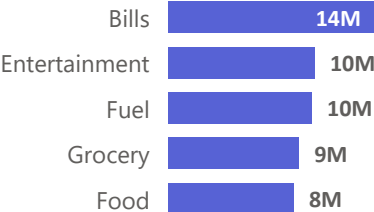
All

Card_Category	Sum of Revenue	Sum of Total_Trans_Amt	Sum of Interest_Earned
Blue	4,71,88,611.62	37840749	6614173
Gold	25,33,682.16	2091362	384755
Platinum	11,35,608.05	953314	161629
Silver	56,59,108.98	4647596	821923
Total	5,65,17,010.81	45533021	7982480

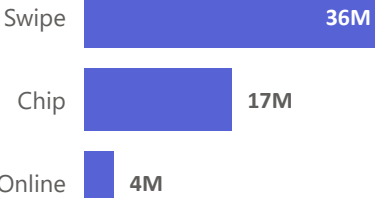
Revenue by Gender



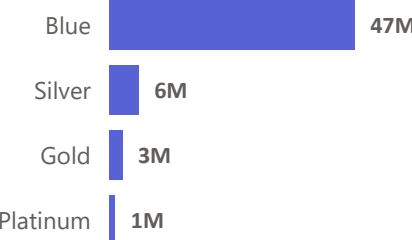
Revenue by Expenditure Type



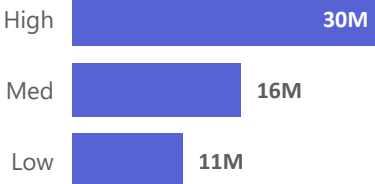
Revenue by Use Chip



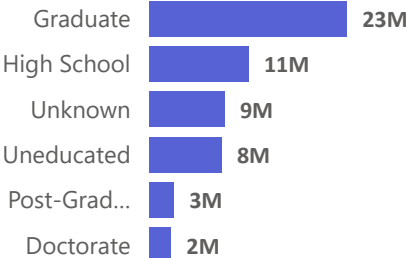
Revenue by Card Category



Revenue by Income Group

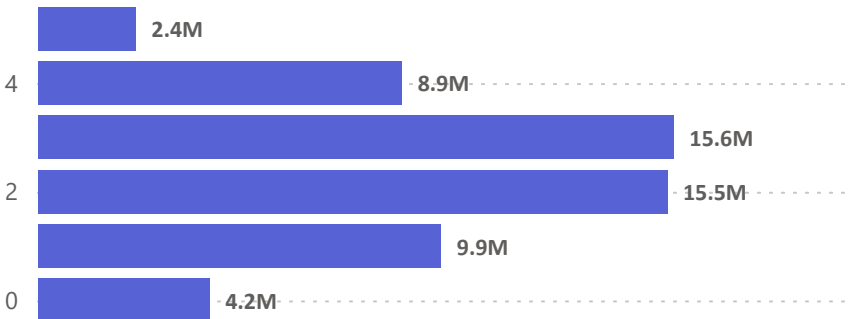


Revenue by Education Level

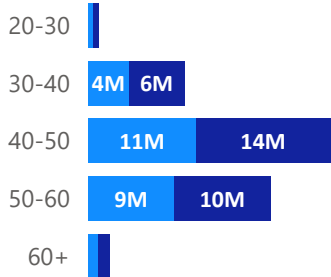


Credit Card Customer Report

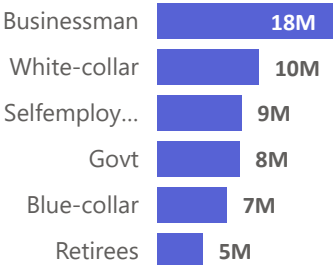
Revenue by Dependent Count



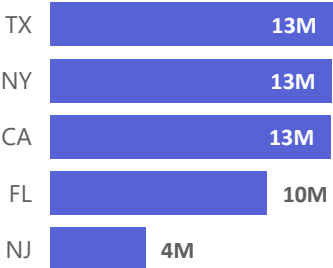
Revenue by Age



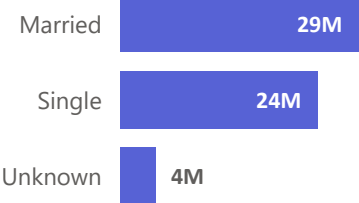
Revenue by Job



Top 5 States



Revenue by Martial Status



Revenue

57M

Avg Income

57K

CSS

3.2

Total Customers

10.3K

Gold

Silver

Blue

Platinum

Q4

Q3

Q2

Q1

Swipe

Online

Chip

F

M

Week_Start_Date

All

Customer_Job	Sum of Revenue	Sum of Income	Sum of Interest_Earned
Businessman	1,76,97,472.01	190350431	2584604
White-collar	1,02,83,123.92	105618475	1464691
Govt	83,35,533.84	90834727	1182231
Selfemployeed	85,42,826.40	77659931	1141510
Blue-collar	70,40,606.42	73516911	967751
Total	5,65,17,010.81	587599783	7982480

Revenue by Week

