

Radisson Analysis Story

Radisson Exotica is the highest revenue contributors	Radisson Blu contributed the highest total Occupancy	Weekend has highest average occupancy	Elite and Premium room classes are the top 2 revenue contributors	Other platforms and make your trip contributed the 42% of the total checked o..
--	--	---------------------------------------	---	---



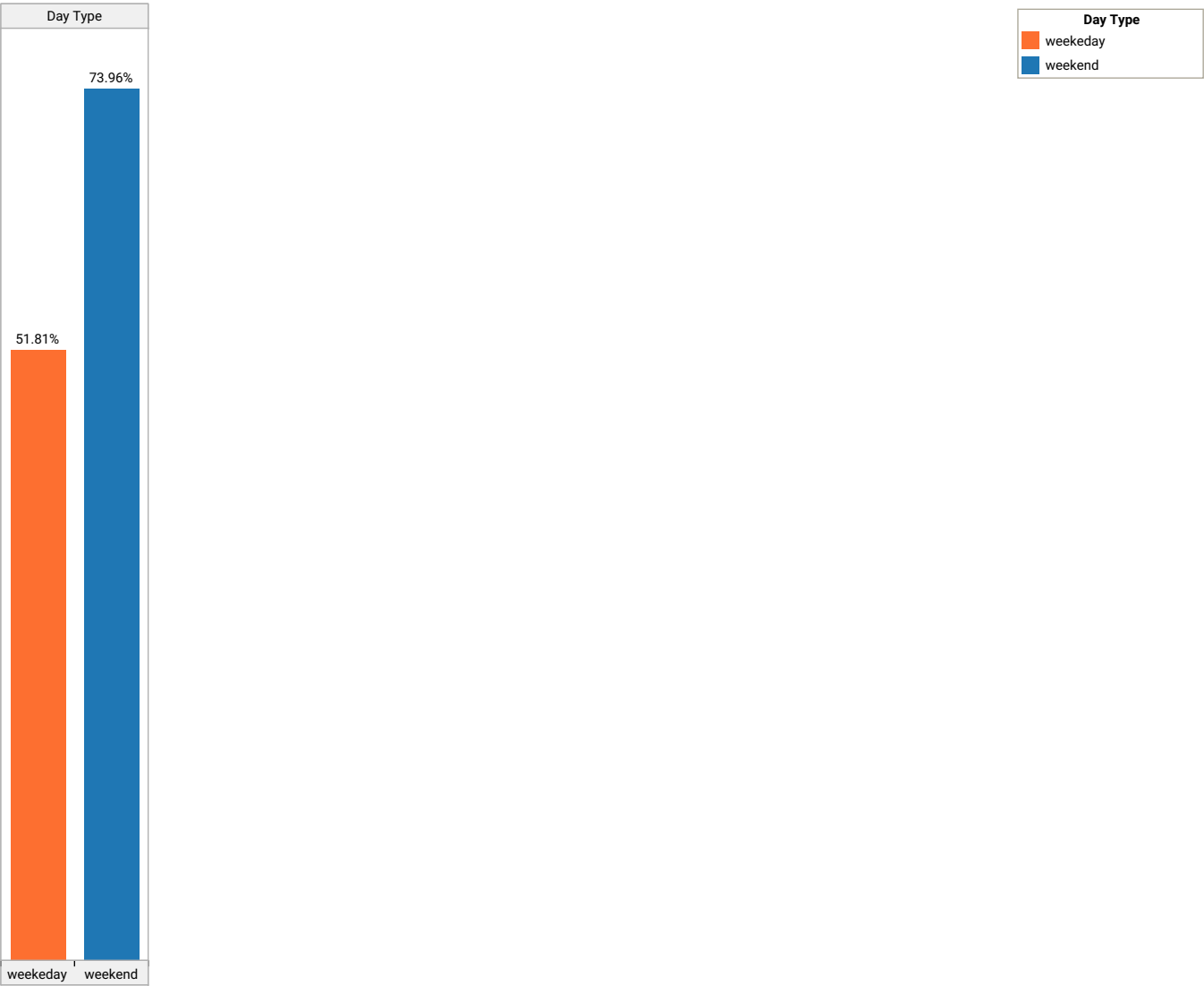
Radisson Analysis Story

Radisson Exotica is the highest revenue contributors	Radisson Blu contributed the highest total Occupancy	Weekend has highest average occupancy	Elite and Premium room classes are the top 2 revenue contributors	Other platforms and make your trip contributed the 42% of the total checked o..
--	--	---------------------------------------	---	---



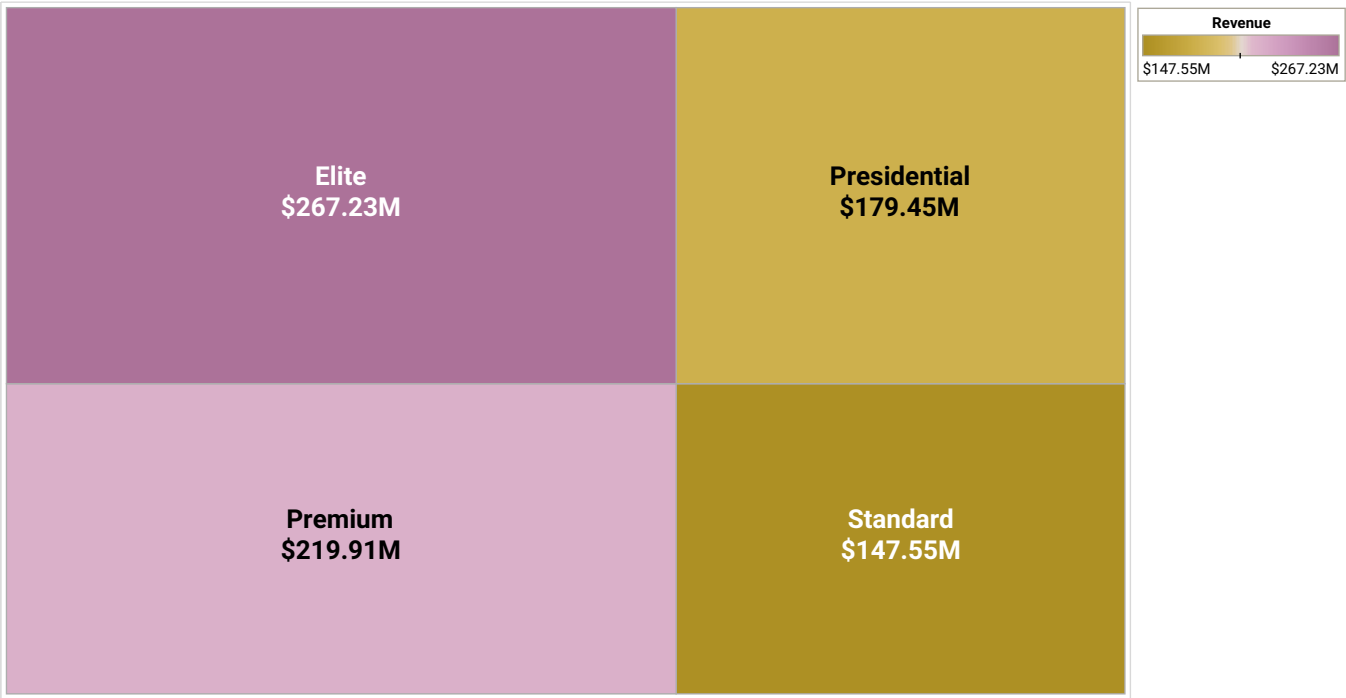
Radisson Analysis Story

Radisson Exotica is the highest revenue contributors	Radisson Blu contributed the highest total Occupancy	Weekend has highest average occupancy	Elite and Premium room classes are the top 2 revenue contributors	Other platforms and make your trip contributed the 42% of the total checked out bookings
--	--	---------------------------------------	---	--



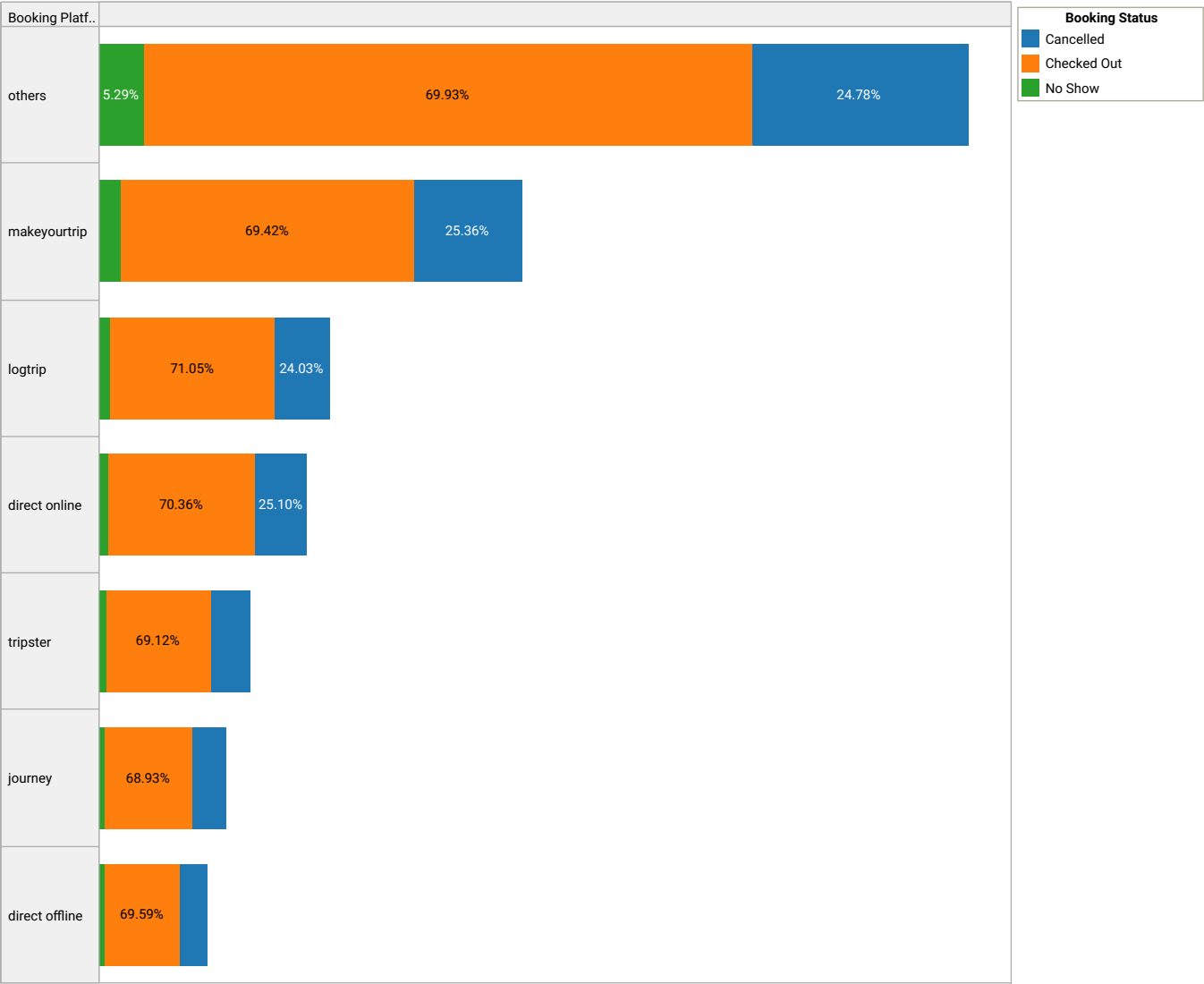
Radisson Analysis Story

Radisson Blu contributed the highest total Occupancy	Weekend has highest average occupancy	Elite and Premium room classes are the top 2 revenue contributors	Other platforms and make your trip contributed the 42% of the total checked out bookings	All properties have average 25% cancellation rate and 55% Occupancy rate
--	---------------------------------------	---	--	--



Radisson Analysis Story

Weekend has highest average occupancy	Elite and Premium room classes are the top 2 revenue contributors	Other platforms and make your trip contributed the 42% of the total checked out bookings	All properties have average 25% cancellation rate and 55% Occupancy rate	Luxury hotel category is the highest revenue contributor
---------------------------------------	---	--	--	--



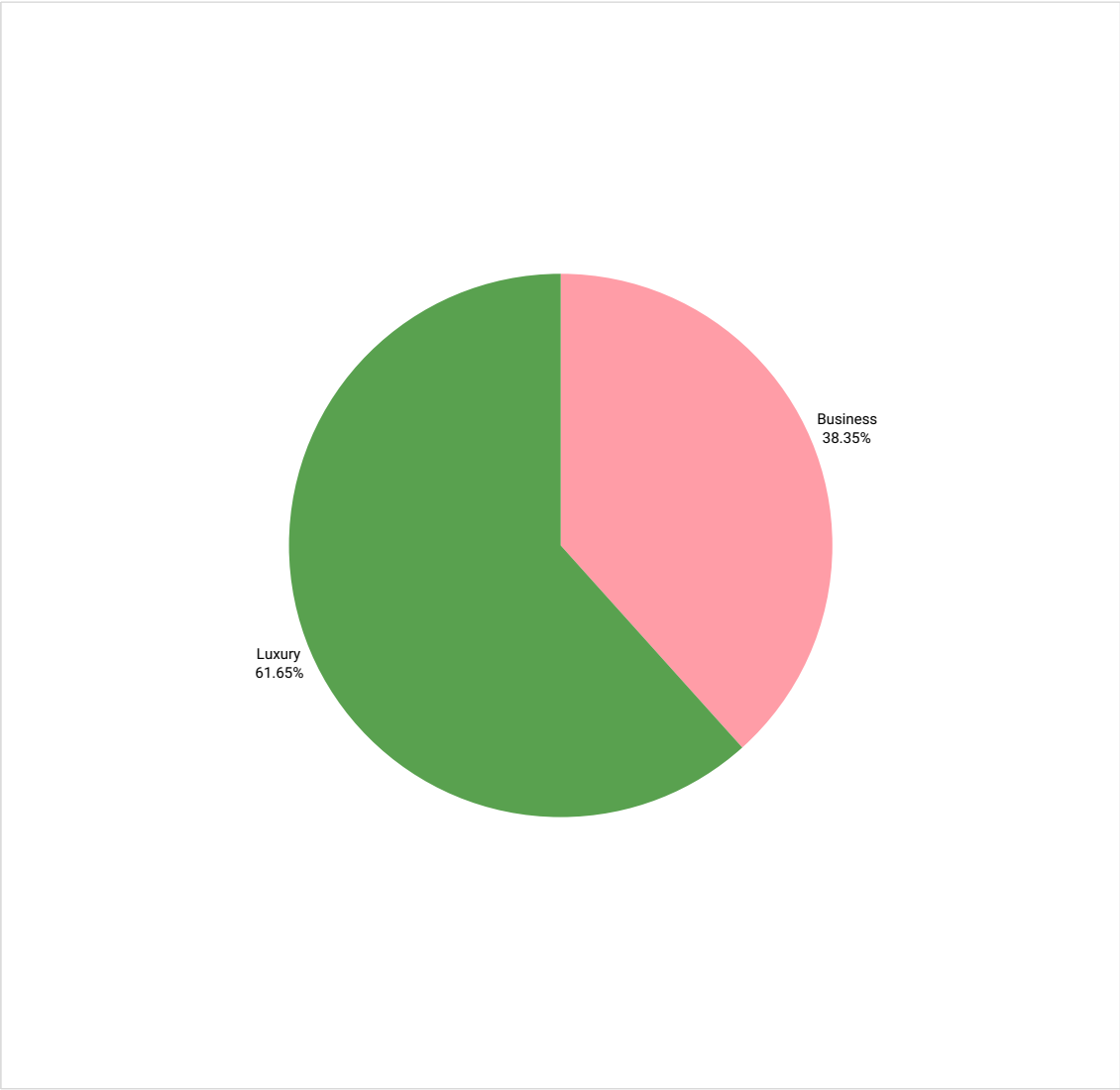
Radisson Analysis Story

Elite and Premium room classes are the top 2 revenue contributors	Other platforms and make your trip contributed the 42% of the total checked out bookings	All properties have average 25% cancellation rate and 55% Occupancy rate	Luxury hotel category is the highest revenue contributor	Mumbai has made highest No of Successful Bookings-43,455
---	--	--	--	--

Property Name	Property Id (..)	Revenue	Capacity	Successful Bookings	Occupancy %	Caancelled Bookings%
Radisson Bay	16562	26,454,358	9,016	4,820	53.46%	26.04%
	17562	24,555,820	7,636	3,424	44.84%	25.89%
	18562	32,733,140	11,132	7,333	65.87%	25.59%
	19562	39,182,580	8,832	5,812	65.81%	24.41%
Radisson Blu	16561	27,848,380	6,716	4,418	65.78%	26.59%
	17561	34,890,188	7,820	5,183	66.28%	24.79%
	18561	26,647,640	9,844	6,458	65.60%	23.80%
	19561	34,951,605	10,764	5,736	53.29%	24.37%
Radisson City	16560	26,501,972	8,740	4,693	53.70%	24.23%
	17560	42,016,486	11,316	6,013	53.14%	24.90%
	18560	28,864,170	10,028	6,638	66.19%	24.85%
	19560	39,295,980	9,108	5,979	65.65%	25.71%
Radisson Exotica	16559	57,414,797	11,132	7,338	65.92%	24.72%
	17559	44,764,604	9,292	6,142	66.10%	24.16%
	18559	22,847,210	11,776	5,256	44.63%	24.62%
	19559	28,464,945	8,740	4,705	53.83%	24.58%
Radisson Grands	16558	17,352,104	4,784	3,153	65.91%	26.15%
	17558	35,812,030	9,384	5,036	53.67%	24.74%
	18558	21,979,010	8,372	4,475	53.45%	25.93%
	19558	25,973,970	9,844	4,371	44.40%	24.12%
Radisson Palace	16563	42,294,000	10,764	7,147	66.40%	25.62%
	17563	48,064,916	9,568	6,337	66.23%	24.54%
	18563	21,406,480	8,924	4,728	52.98%	25.75%
	19563	32,687,025	10,120	5,413	53.49%	25.30%
Radisson Seasons	17564	31,123,991	8,924	3,982	44.62%	24.97%

Radisson Analysis Story

Other platforms and make your trip contributed the 42% of the total checked out boo..	All properties have average 25% cancellation rate and 55% Occupancy rate	Luxury hotel category is the highest revenue contributor	Mumbai has made highest No of Successful Bookings-43,455	Check in Date Vs Successful Booking
---	--	--	--	-------------------------------------



Revenue
\$814.13M

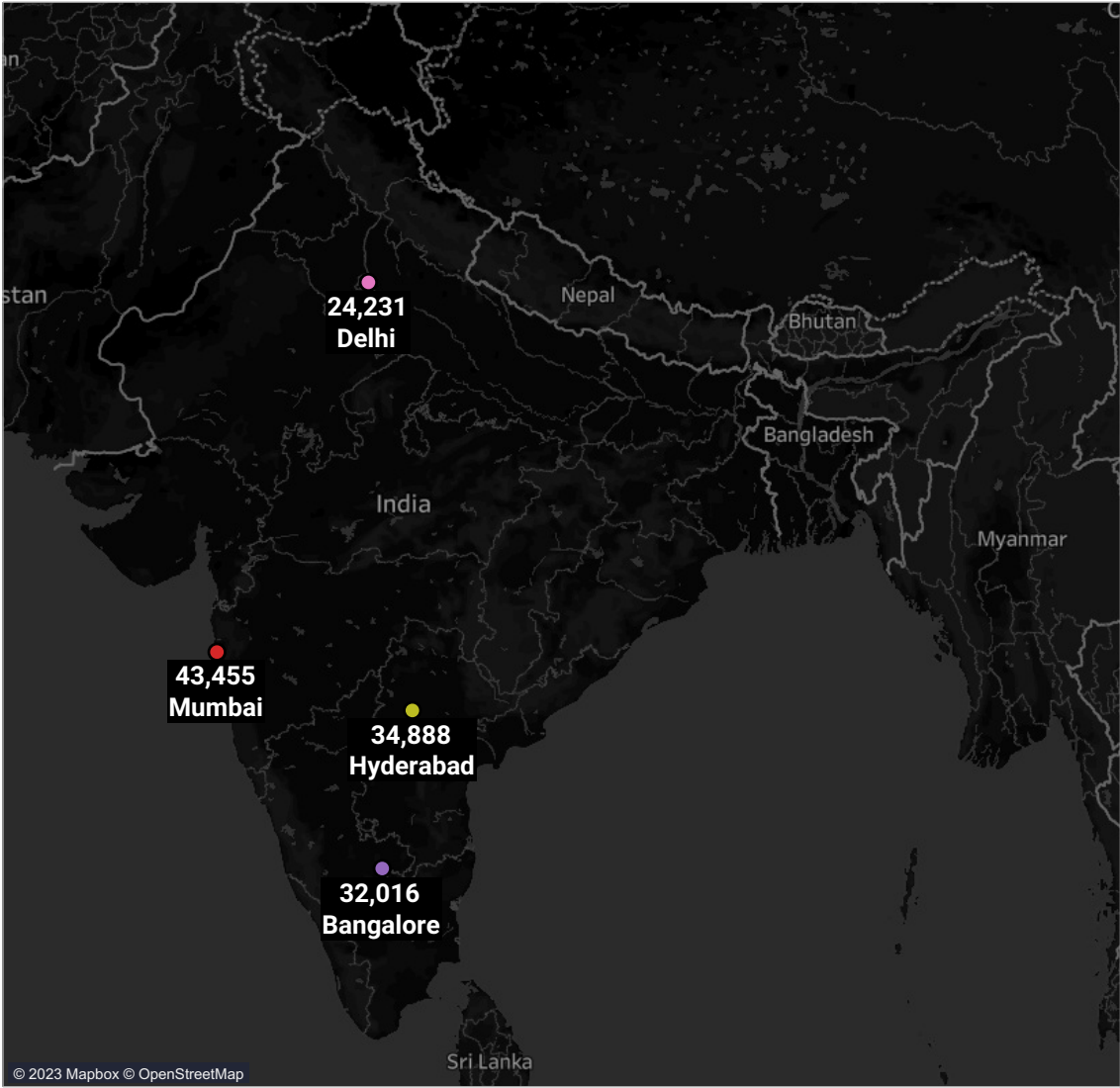
Category

Business

Luxury

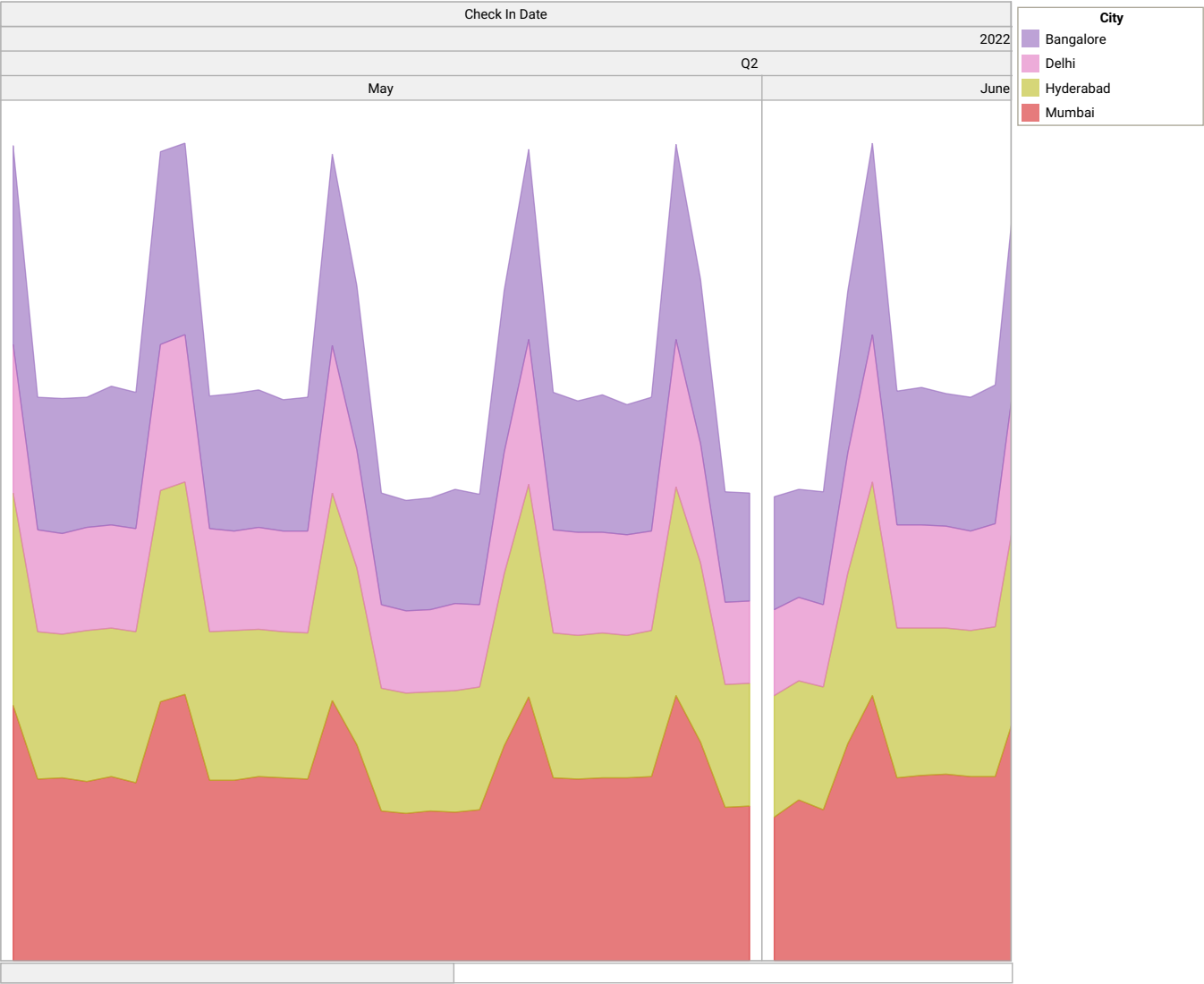
Radisson Analysis Story

All properties have average 25% cancellation rate and 55% Occupancy rate	Luxury hotel category is the highest revenue contributor	Mumbai has made highest No of Successful Bookings-43,455	Check in Date Vs Successful Booking	Total revenue of the hotel is \$814.13
--	--	--	-------------------------------------	--



Radisson Analysis Story

Luxury hotel category is the highest revenue contributor	Mumbai has made highest No of Successful Bookings-43,455	Check in Date Vs Successful Booking	Total revenue of the hotel is \$814.13	Total successful bookings is 134.59K
--	--	-------------------------------------	--	--------------------------------------



Radisson Analysis Story

Mumbai has made highest No of Successful Bookings-43,455	Check in Date Vs Successful Booking	Total revenue of the hotel is \$814.13	Total successful bookings is 134.59K	Occupancy rate is 57.87%
--	-------------------------------------	--	--------------------------------------	--------------------------



\$814.13M

- City
- ☒ Bangalore
- ☒ Delhi
- ☒ Hyderabad
- ☒ Mumbai

Radisson Analysis Story

Mumbai has made highest No of Successful Bookings-43,455	Check in Date Vs Successful Booking	Total revenue of the hotel is \$814.13	Total successful bookings is 134.59K	Occupancy rate is 57.87%
--	-------------------------------------	--	--------------------------------------	--------------------------

134.59K

Radisson Analysis Story

Mumbai has made highest No of Successful Bookings-43,455	Check in Date Vs Successful Booking	Total revenue of the hotel is \$814.13	Total successful bookings is 134.59K	Occupancy rate is 57.87%
--	-------------------------------------	--	--------------------------------------	--------------------------

57.87%