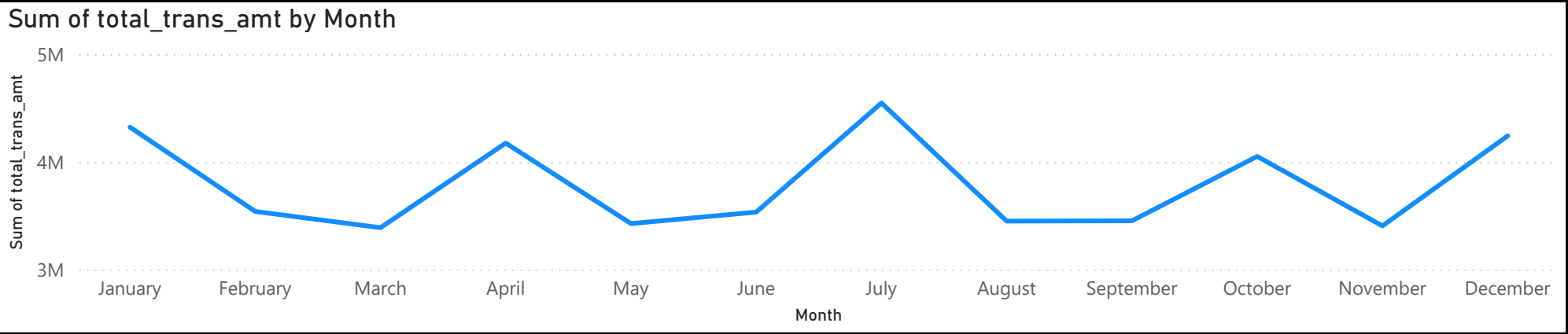
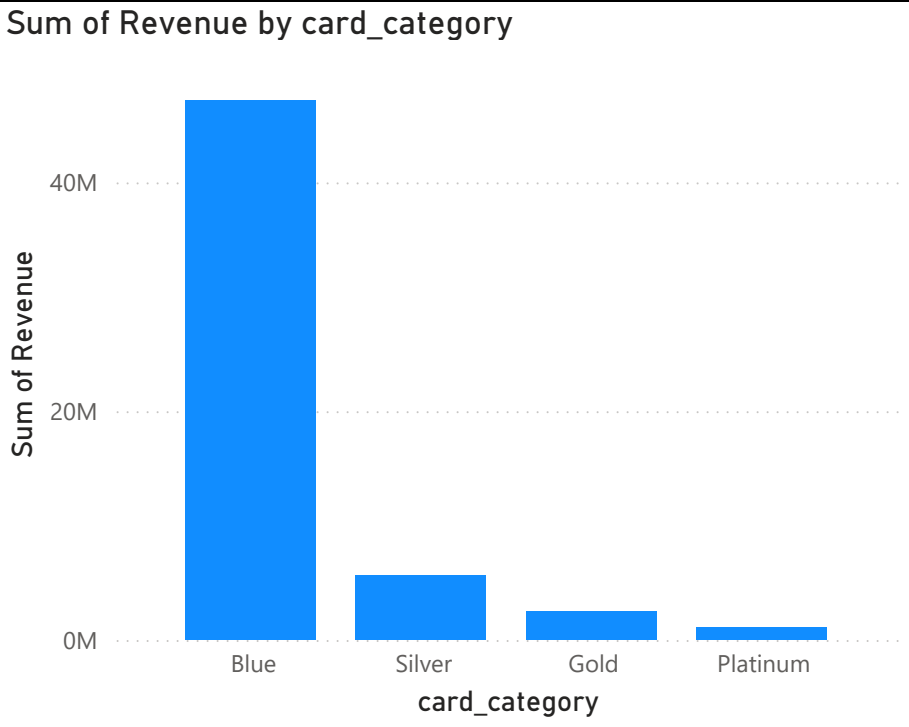


Week_Num2	Previous_week_Revenue	Current_week_Revenue	wow_revenue
1		1035629	
2	1035629	1053089	1.7%
3	1053089	1148250	9.0%
4	1148250	1071919	-6.6%
5	1071919	1064578	-0.7%
6	1064578	1121745	5.4%
Total	933134	1201601	28.8%



Credit Card Transaction Report

week_start_date

All

Q4

Q3

Q2

Q1

F

M

Revenue

57M

Interest

7.98M

Amount

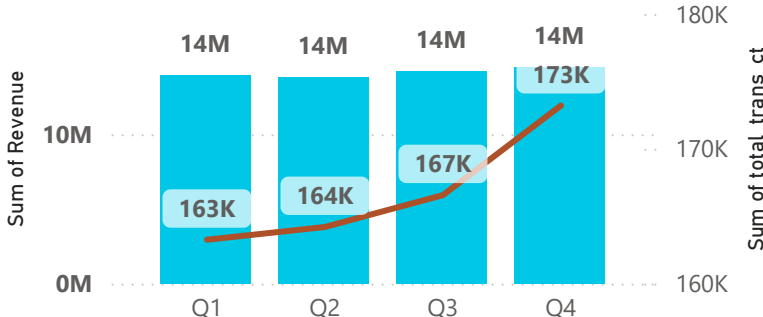
46M

Count

667K

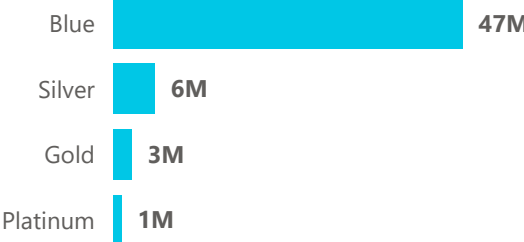
QTR Revenue Total Transaction

Sum of Revenue Sum of total_trans_ct

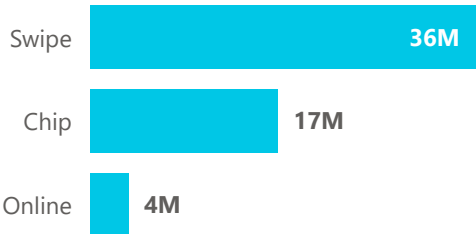


card_category	Sum of Revenue	Sum of total_trans_amt	Sum of interest_earned
Blue	47188612	37840749	6,614,172.62
Silver	5659109	4647596	821,922.98
Gold	2533682	2091362	384,755.16
Platinum	1135608	953314	161,629.05
Total	56517011	45533021	7,982,479.81

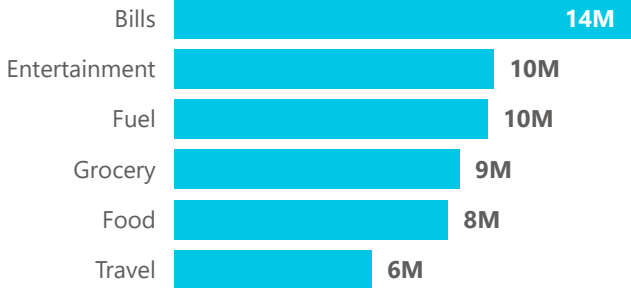
Revenue by Expenditure Type



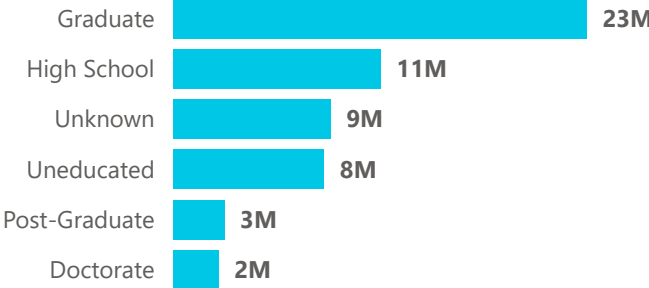
Revenue by Expenditure Type



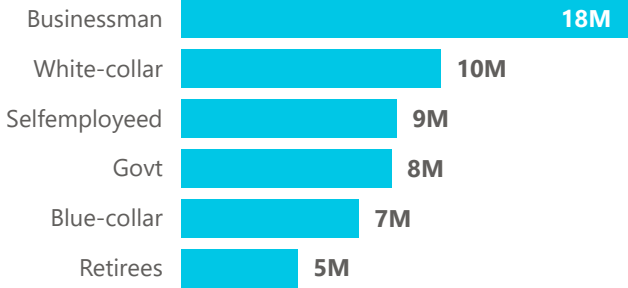
Revenue by Expenditure Type



Revenue by Education Qualification



Revenue by Customer Job



Credit Card Customer Report

week_start_date

All

Q4

Q3

Q2

Q1

M

F

31M

26M

Revenue

57M

Total Interest

7.98M

Income

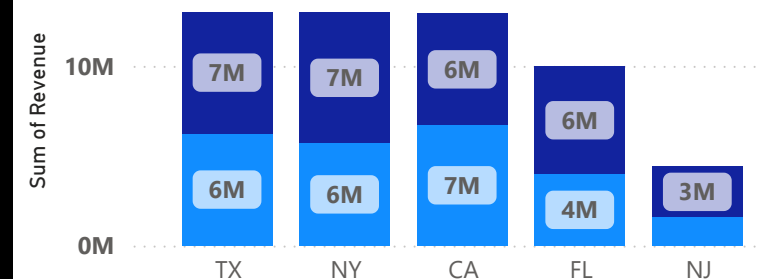
588M

CSS

3.19

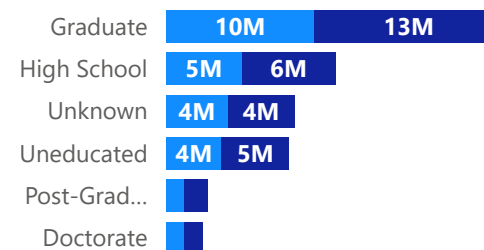
Top 5 States

gender ● F ● M

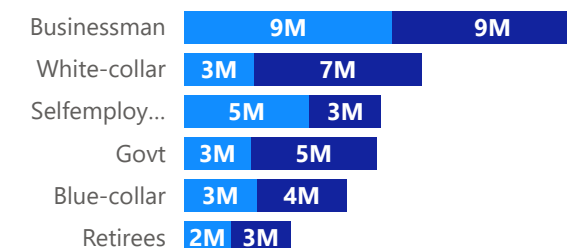


customer_job	Sum of Revenue	Sum of income	Sum of interest_earned
Blue-collar	7040606	73516911	967,751.42
Businessman	17697472	190350431	2,584,604.01
Govt	8335534	90834727	1,182,230.84
Retirees	4617448	49619308	641,692.22
Selfemployed	8542826	77659931	1,141,510.40
White-collar	10283124	105618475	1,464,690.92
Total	56517011	587599783	7,982,479.81

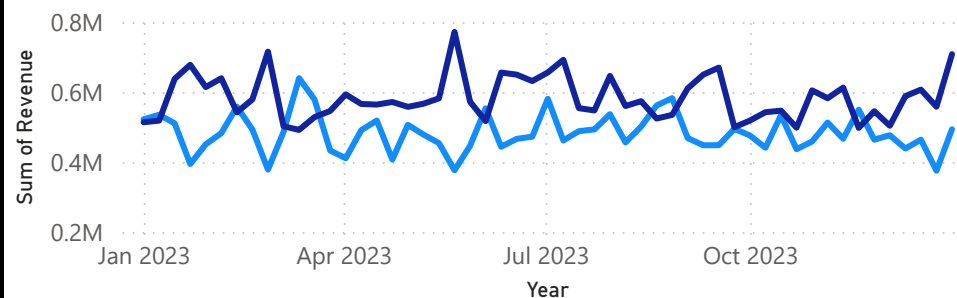
Revenue by Expenditure Type



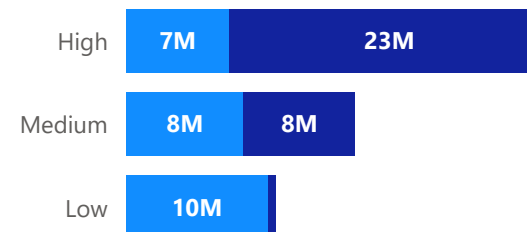
Revenue by Job



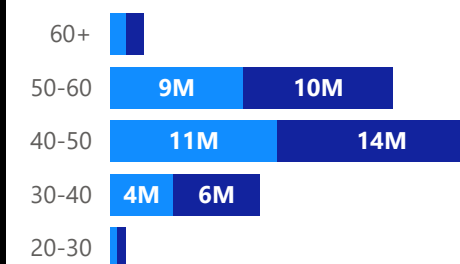
Revenue by Week



Revenue by Income group



Revenue by Age group



Build visuals with your data

Select or drag fields from the **Data** pane onto the report canvas.

