

Credit Card Customer Report

Revenue

57M

Total Intrest

7.98M

Total Intrest

588M

CSS

3.19

Q4

Q3

Q2

Q1

Low

Medium

High

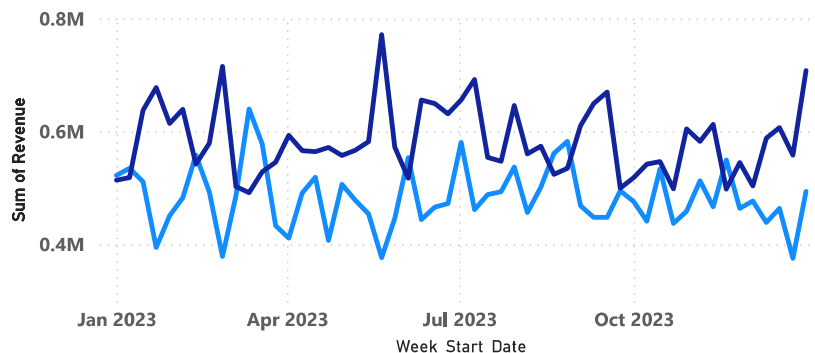
Swipe

Chip

Week_Start_Date

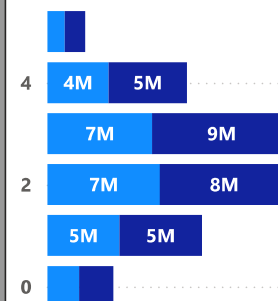
All

Revenue by Week

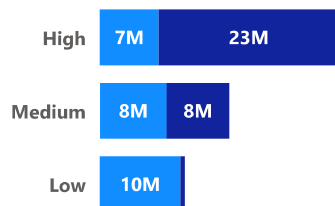


Customer_Job	Sum of Revenue	Sum of Income	Sum of Interest_Earned
Retirees	4617448	49619308	6,41,692.22
Blue-collar	7040606	73516911	9,67,751.42
Selfemployeed	8542826	77659931	11,41,510.40
Govt	8335534	90834727	11,82,230.84
White-collar	10283124	105618475	14,64,690.92
Businessman	17697472	190350431	25,84,604.01
Total	56517011	587599783	79,82,479.81

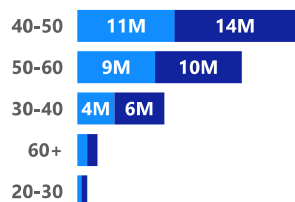
Sum of Revenue by Dependent



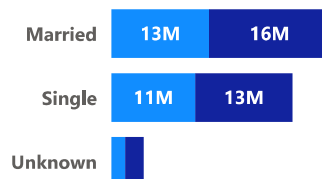
Revenue by income Group



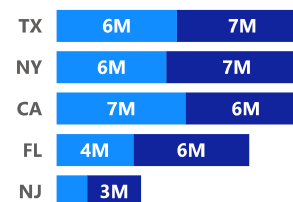
Sum of Revenue by AgeGroup and Gender



Sum of Revenue by Marital Status



Sum of Revenue by Top 5 State



Sum of Revenue by Customer Job

