

Graph

Page No.			
Date			

nodes + edges

Directed Graph



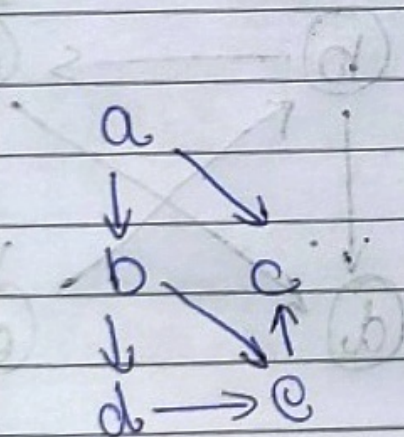
Travelling
permission



edges are directed



can only travel
in directed
direction



Undirected Graph



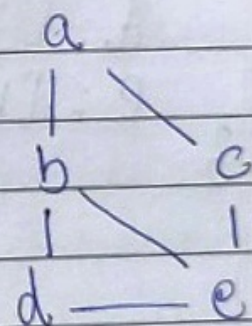
2 way
travelling



edges are not
directed



can travel
both direction



Cyclic Graph: You can start from
1 node and reach that node
again forming cycle. [A, b, c, c]

Neighbour node:

↓
where you can travel directly

Adjacency list

a → 2 node

d → no node

{

a: [b, c],

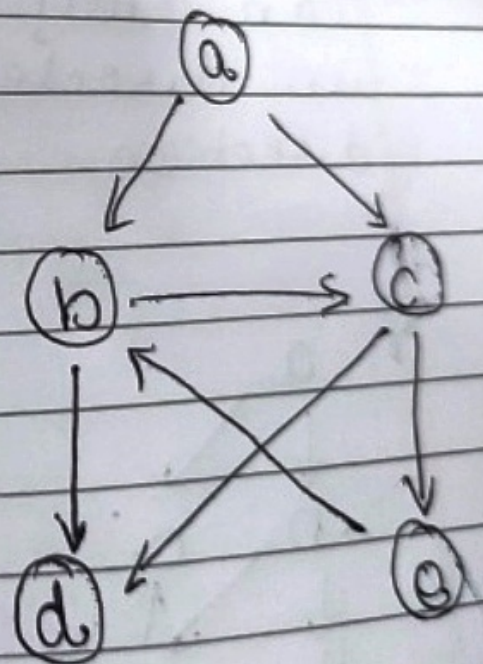
b: [c, d],

c: [d, e],

d: []

e: [b]

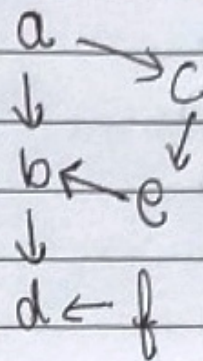
}



Depth First Traversal

a
a b
a b d

a
a c
a c e
a c e b



Breadth First Traversal

a
a b
a b c

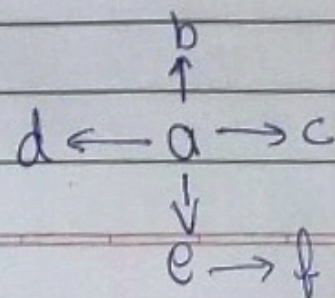
b
b d

c
c e
c e b
c e b d

Stack \longleftarrow uses \longrightarrow Queue

Explore 1 direction

Explore in all direction
(circular exploration)



we use of Javascript for graph

↓

add()

hass

Size (2)

keys