




**World Socio  
Economy**




**Region Details**



**Country Details**



**Refresh**



country

All

Region

All

Surface Area(km2)

134M

GDP per Capita(current US\$)

3.27M

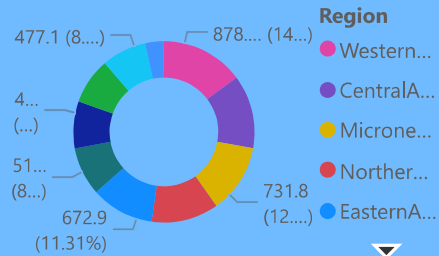
Population in  
thousands(2017)

8M

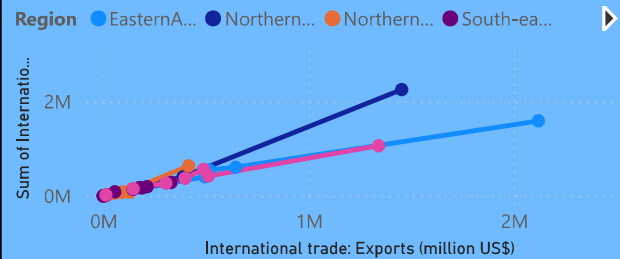
Urban Population(of total  
population)%

59.51

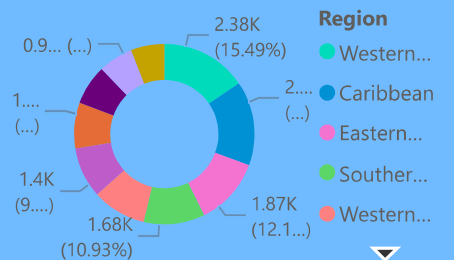
Bottom 10 Sum of Sex ratio (m per  
100 f, 2017) by Region



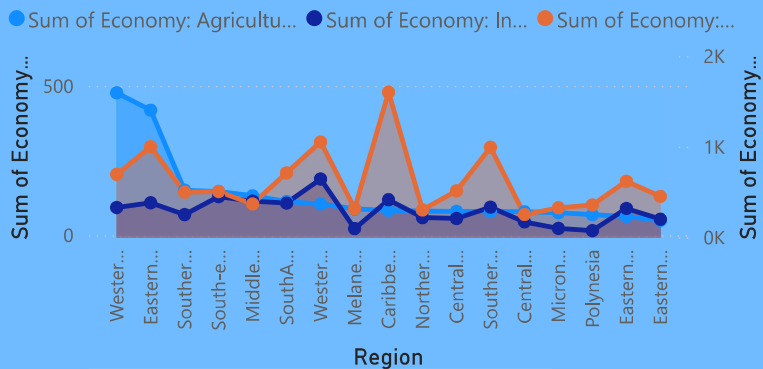
International trade: Imports (million US\$) by  
International trade: Exports (million US\$)



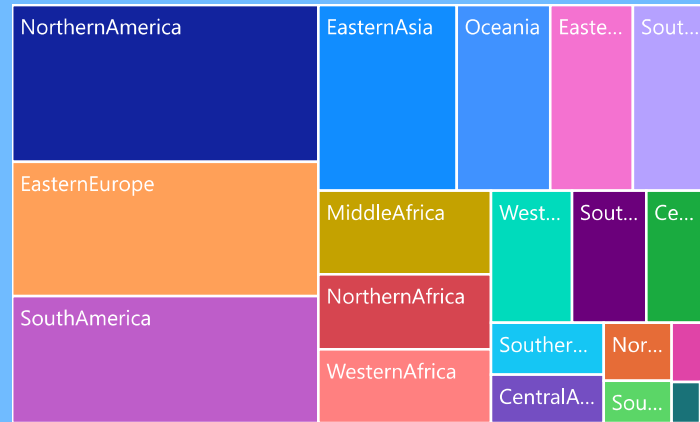
Top 10 Sum of Sex ratio (m per 100 f,  
2017) by Region




Economy: Agriculture (% of GVA) vs Economy: Industry (% of  
GVA) vs Economy: Services (% of GVA) by Region



Surface area (km2) by Region



Unemployment (% of labour force) by  
Region





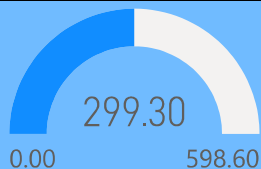
country

All

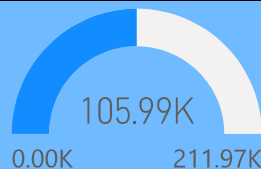
Region

All

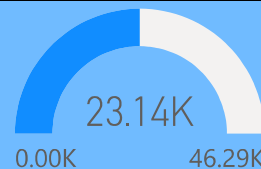
Population growth rate  
(avg annual %)



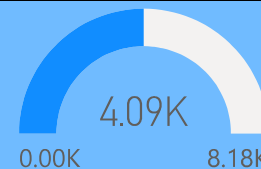
Sum of Population density  
(per km2, 2017)



Sum of Sex ratio (m per  
100 f, 2017)

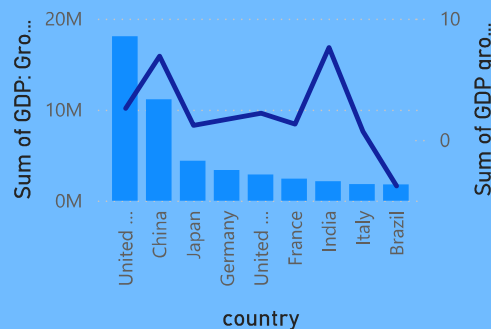


Sum of Seats held by women  
in national parliaments %



Sum of GDP: Gross domestic product  
(million current US\$) and Sum of GDP  
growth rate (annual %, const. 2005 pric...

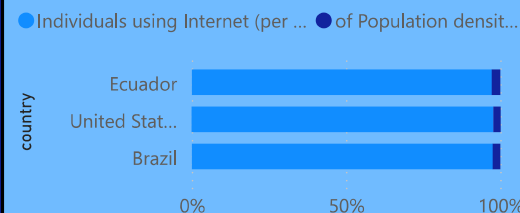
Sum of GDP: Gross domes... Sum of GDP gr...



Sum of GDP per capita (current US\$) by country



Individuals using Internet (per 100  
inhabitants) and of Population density (per  
km2, 2017) by country



Sum of Employment: Agriculture (% of  
employed), Sum of Employment: Industry (%  
of employed), Sum of Employment: Service...

