

Year

2012	2013	2014	2015
------	------	------	------

Sales

\$12.64...

Quantity

178.31K

Delivery Days

4

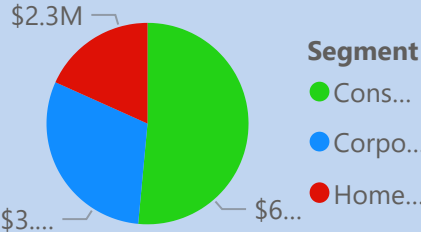
Returned Orders

1079

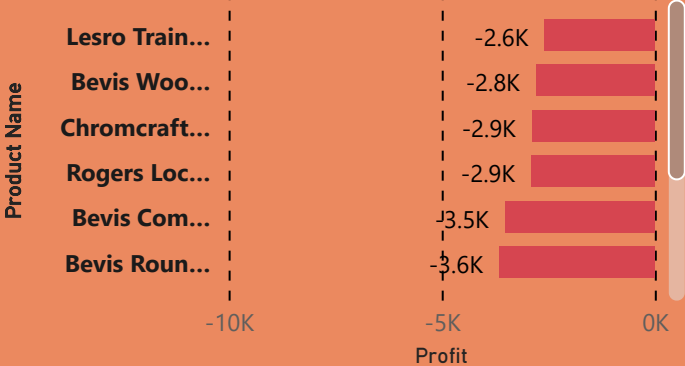
Sales by Region



Sales by Segment

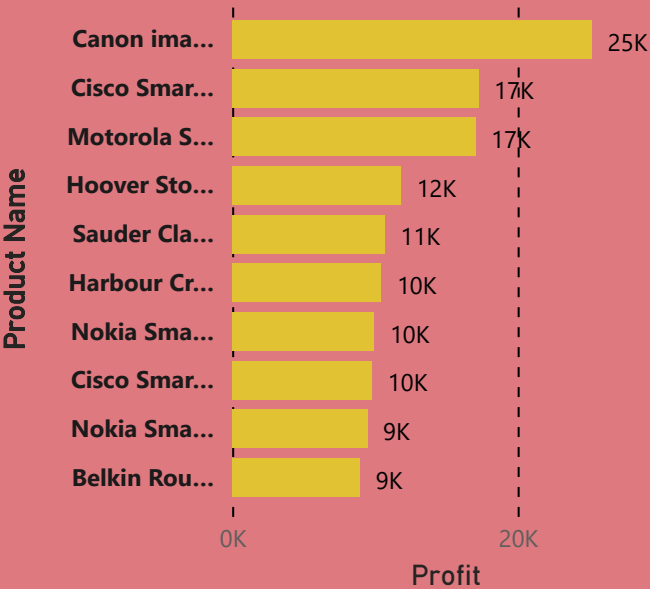


Loss by Product Name

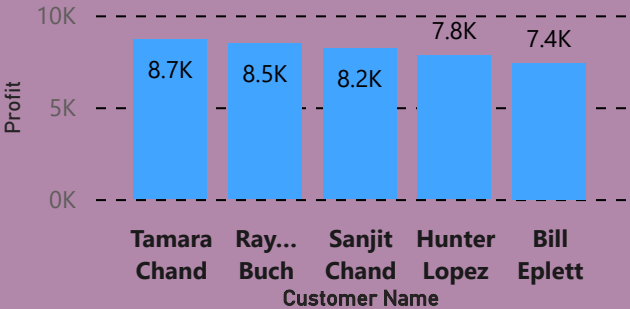


Region	Quantity
Western US	12266
Western Europe	22262
Western Asia	5441
Western Africa	3305
Southern US	6209
Southern Europe	7871
Southern Asia	9109
Southern Africa	1096
Southeastern Asia	11822
South America	11345
Total	90726

Profit by Product Name



Top 10 Customers



Sales by Market

