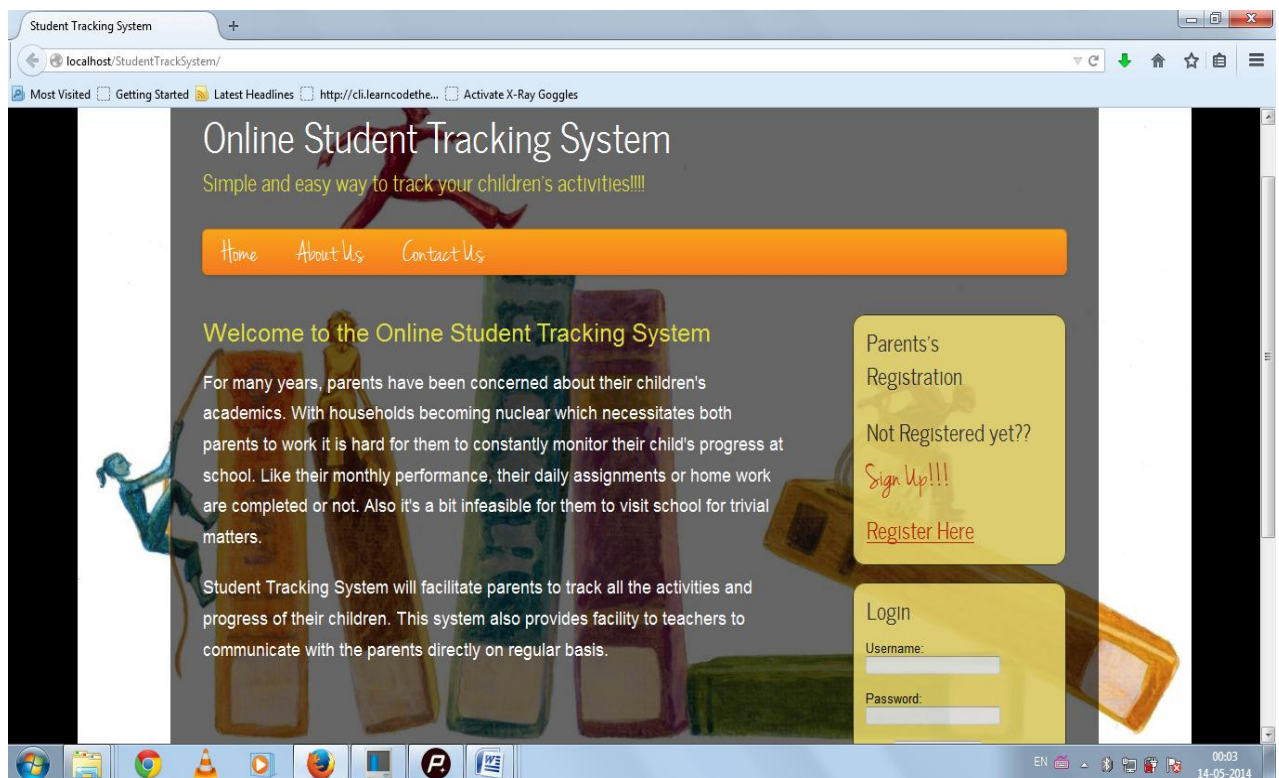


## 5.1 Input Screens

### Homepage



### Registration

The screenshot shows the 'parent\_register.html' page in a web browser. The page has a dark background with a colorful illustration of a child climbing a stack of books. The form is titled 'Fields marked with asterisk(\*) are mandatory!!!'. It contains the following fields and values:

Field	Value	Status
First Name:*	Preeti	✓
Last Name:*	Puntambekar	✓
Date Of Birth:*	06/02/1976	✓
Mobile Number:*	9503567898	✓
Occupation:*	Government Servant	✓
Registering As:	Mother	✓
Office Address:	Hindi Department of Railways, Ratlam, Madhya Pradesh	✓
Office Number:	07312760607	✓
Designation:	Hindi Lead	✓
Email-Id:	preetipuntambekar@gmail.com	✓
Username:*	preetipuntambekar	✓
Password:	*****	✓
Re-enter Password:*	*****	✓

At the bottom right of the form is a yellow 'Register' button.

## Invalid Registration

Student Tracking System

localhost/StudentTrackSystem/parent\_register.html

Fields marked with asterisk (\*) are mandatory!!!

First Name: Preeti ✓

Last Name: Puntambekar ✓

Date Of Birth: 06/02/1976 ✓

Mobile Number: 9503567898 ✓

Occupation: Government Servant ✓

Registering As: Mother ✓

Office Address: Hindi Department of Railways, Ratlam, Madhya Pradesh ✓

Office Number: 07312760607 ✓

Designation: Hindi Lead ✓

Email-Id: pr@eeti@gmail.com Invalid Email Id

Username: pre Username must be between 5-20 characters

Password: Password Mismatch

Re-enter Password:

Register

## Parent Login

Student Tracking System

localhost/StudentTrackSystem/login\_success.php

Most Visited Getting Started Latest Headlines http://cli.learncodethe... Activate X-Ray Goggles

Online Student Tracking System

Simple and easy way to track your children's activities!!!!

Home About Us Contact Us Logout

Claim Student

Track Claim Request

View Result

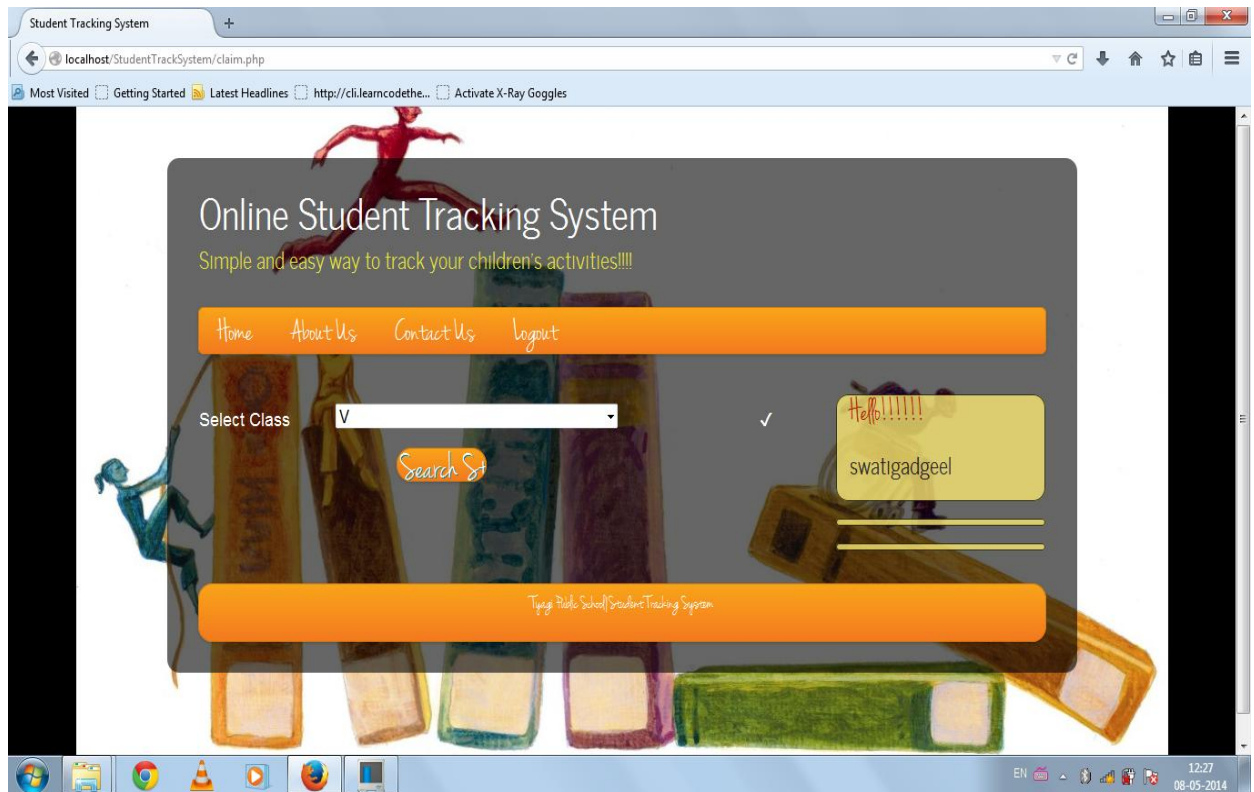
View Performance

Send Application

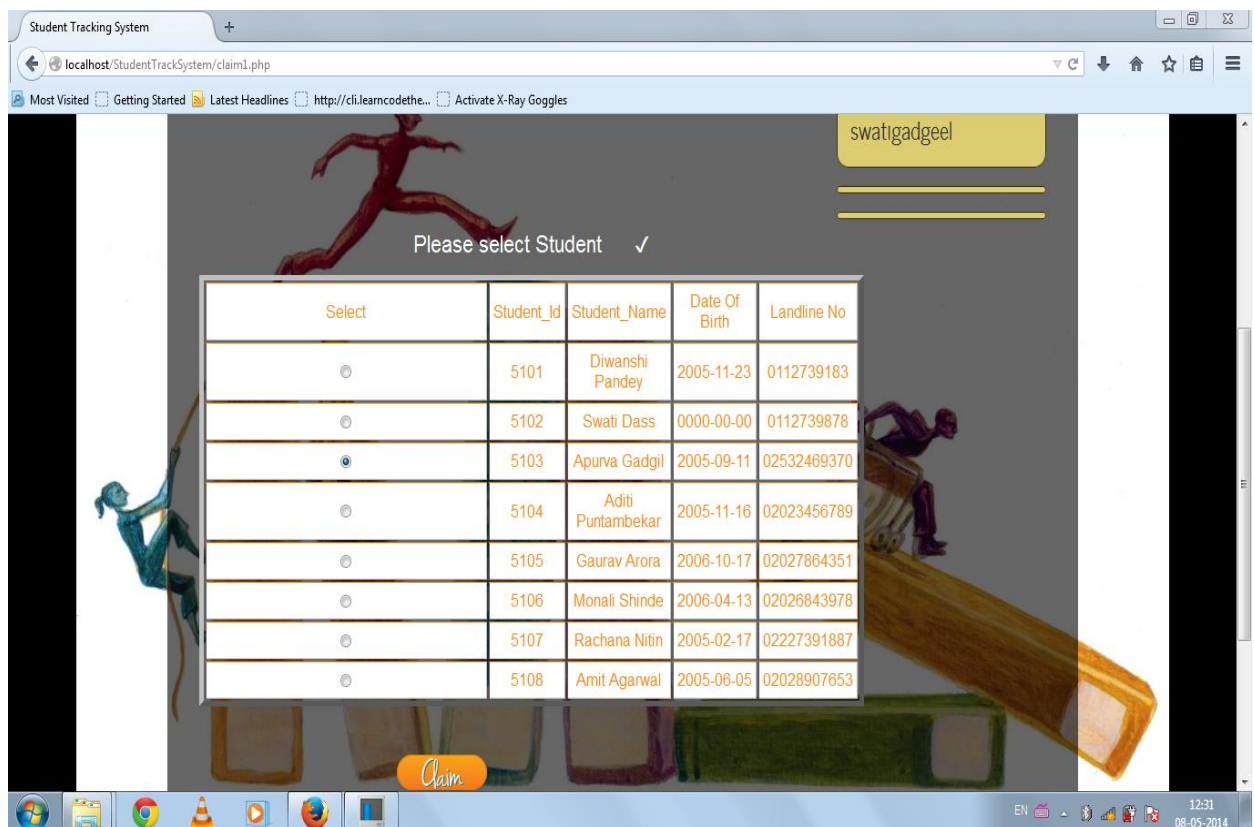
Hello!!!!!!

swatigadgeel

## Select Class of a Student

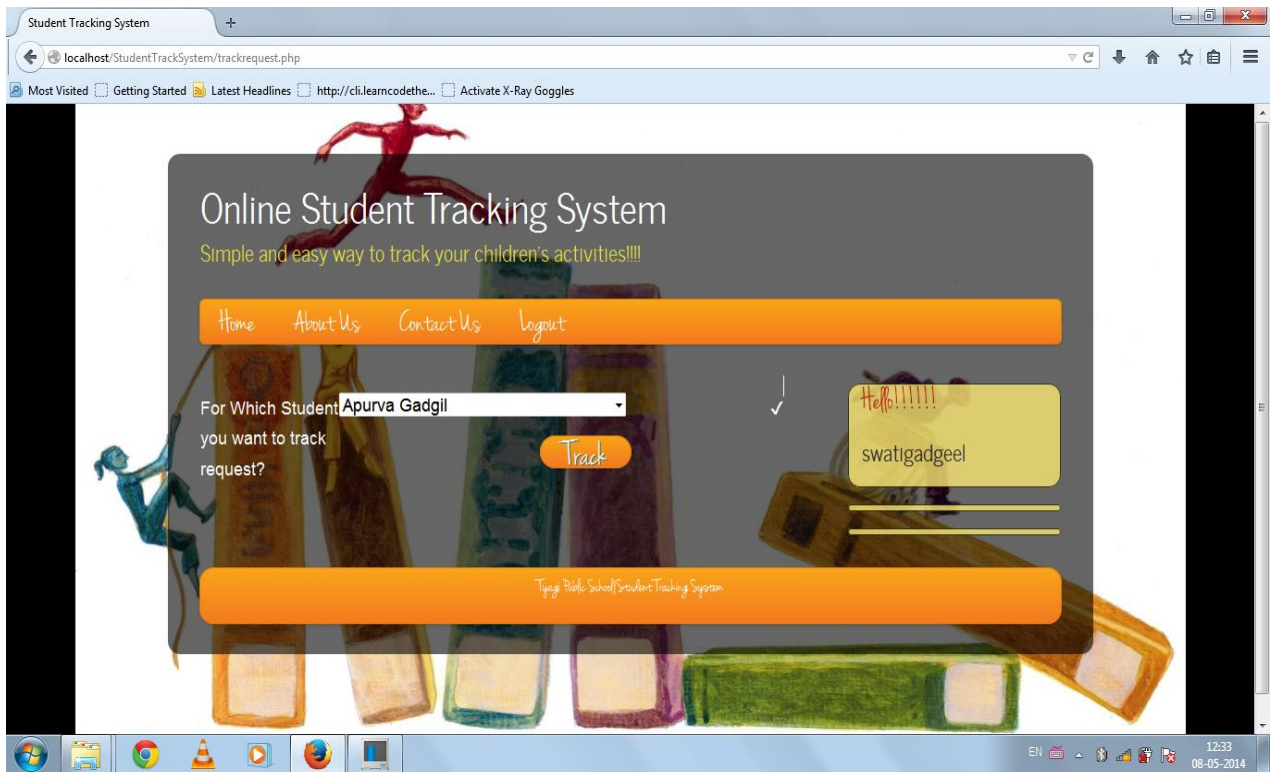


## Select Student to claim

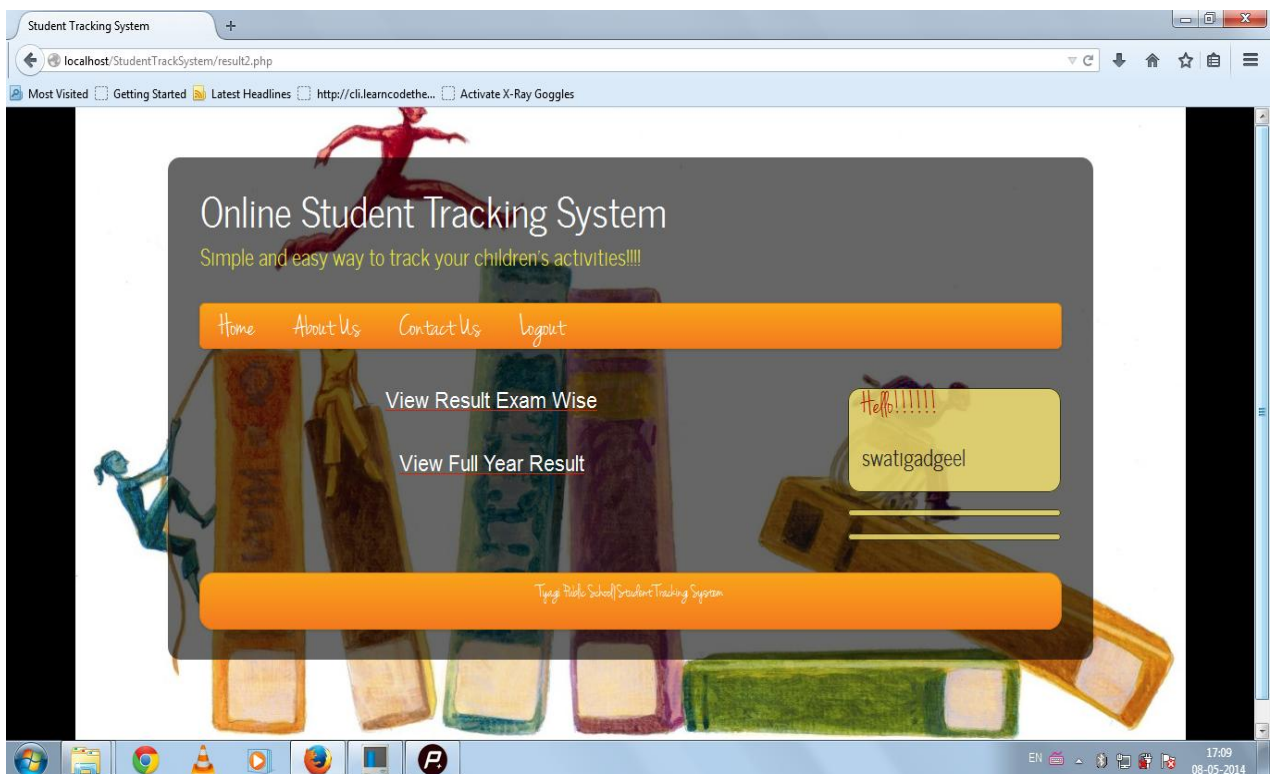




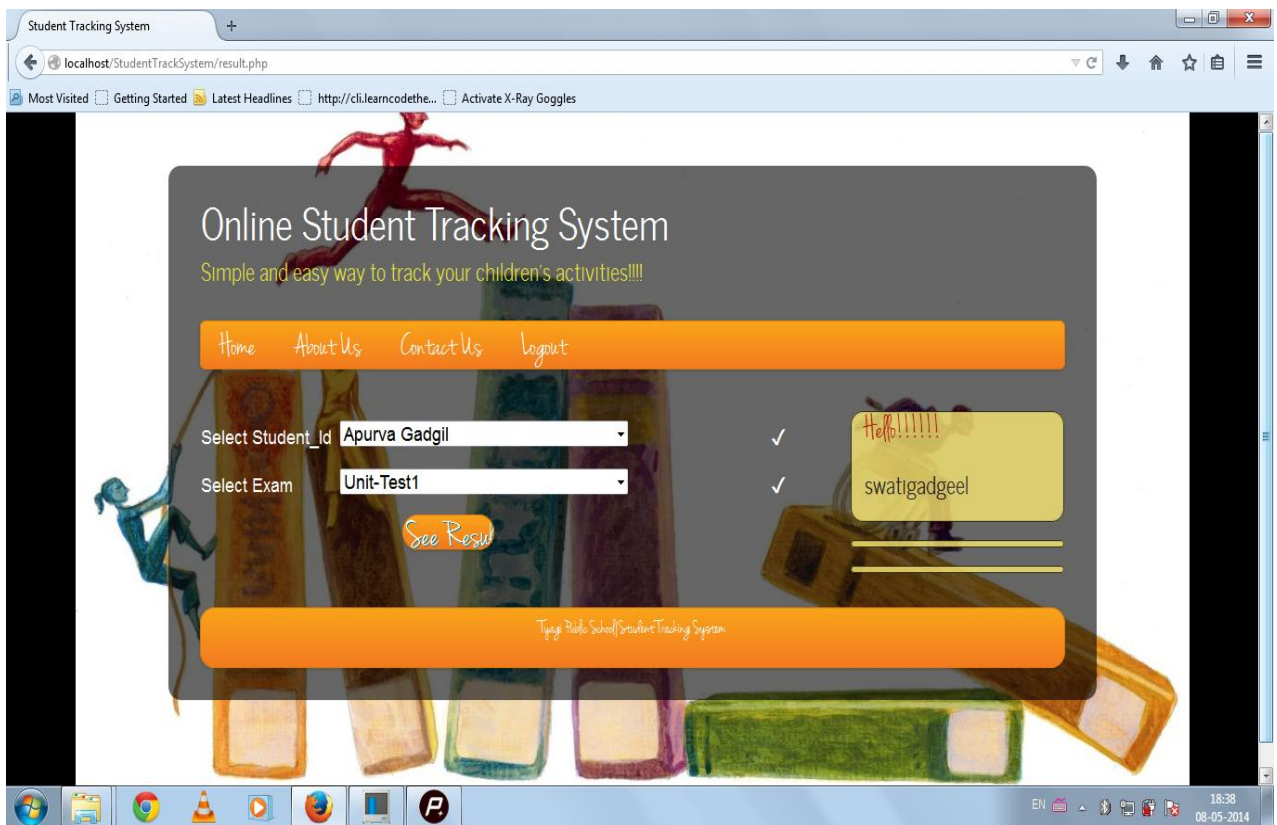
## Track Claim Request



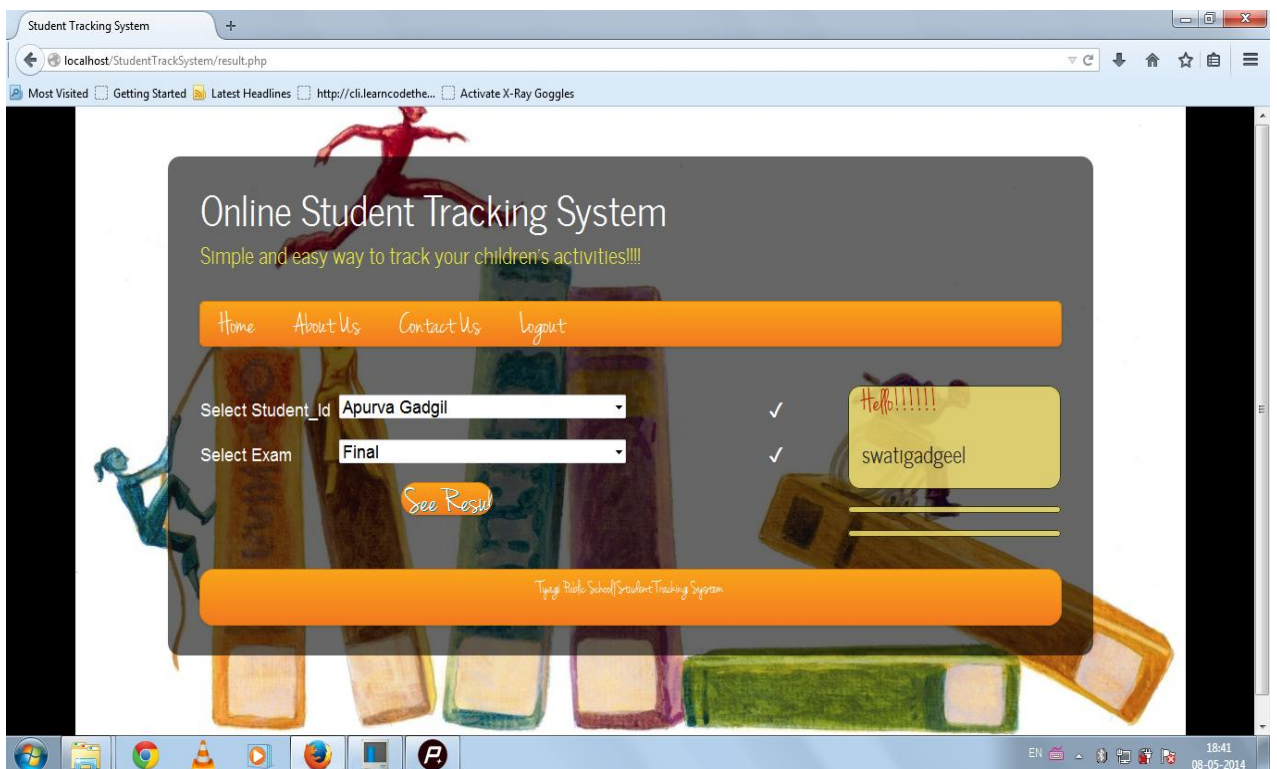
## Choose any one option



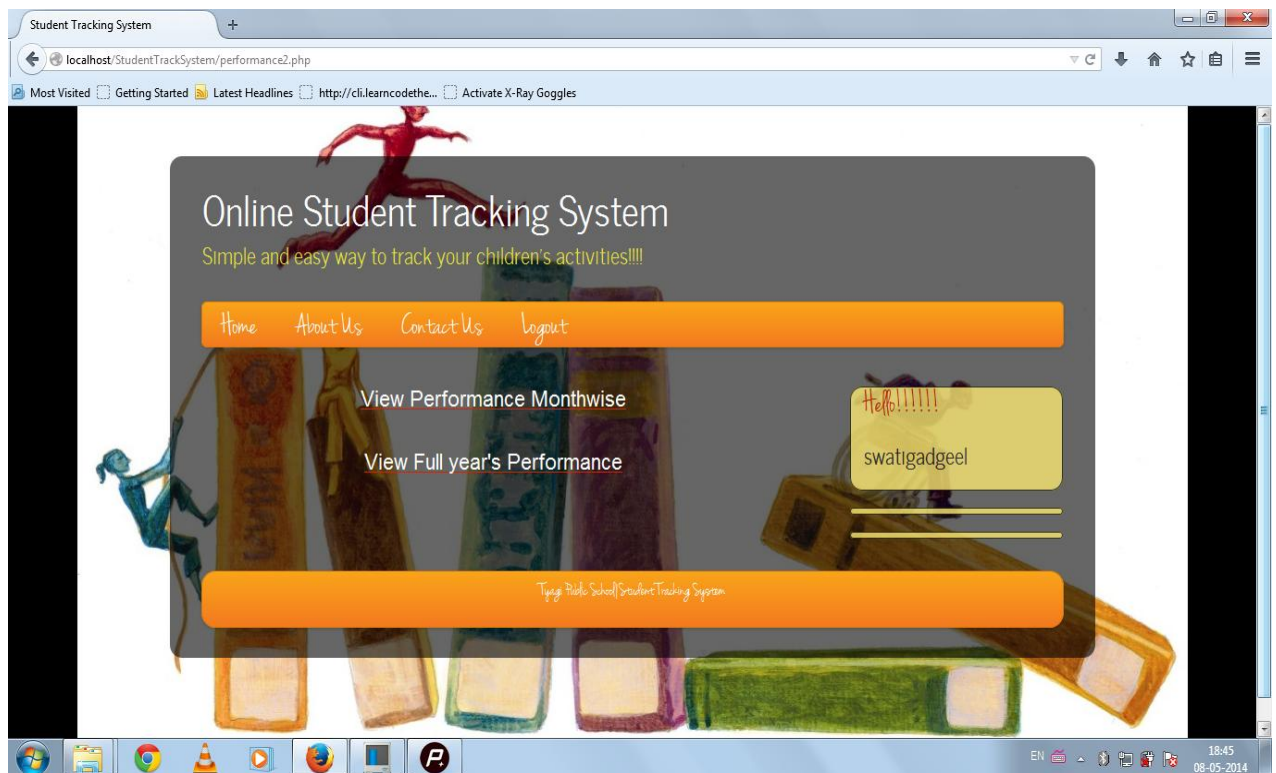
## Selects Exam as Unit Test 1



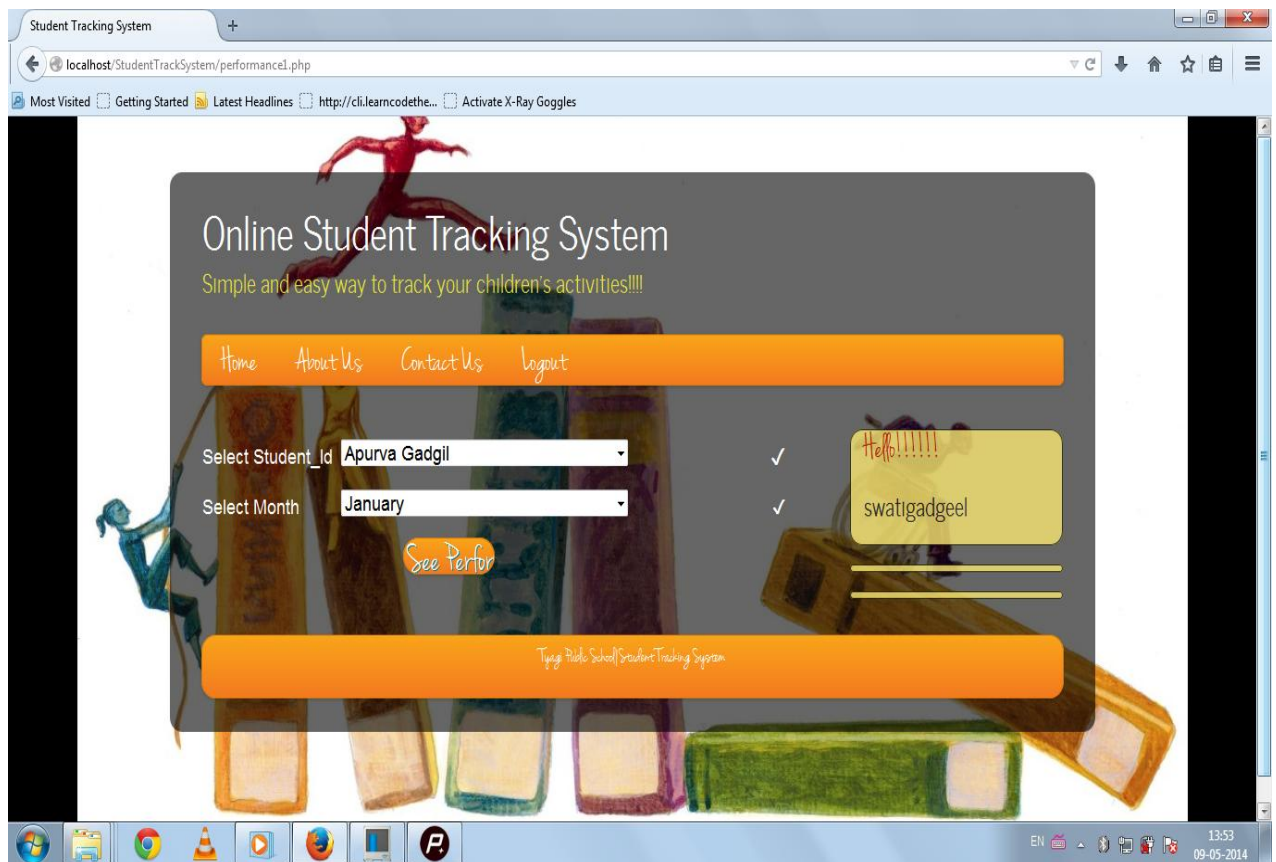
## Selects exam as Final



Choose any one option

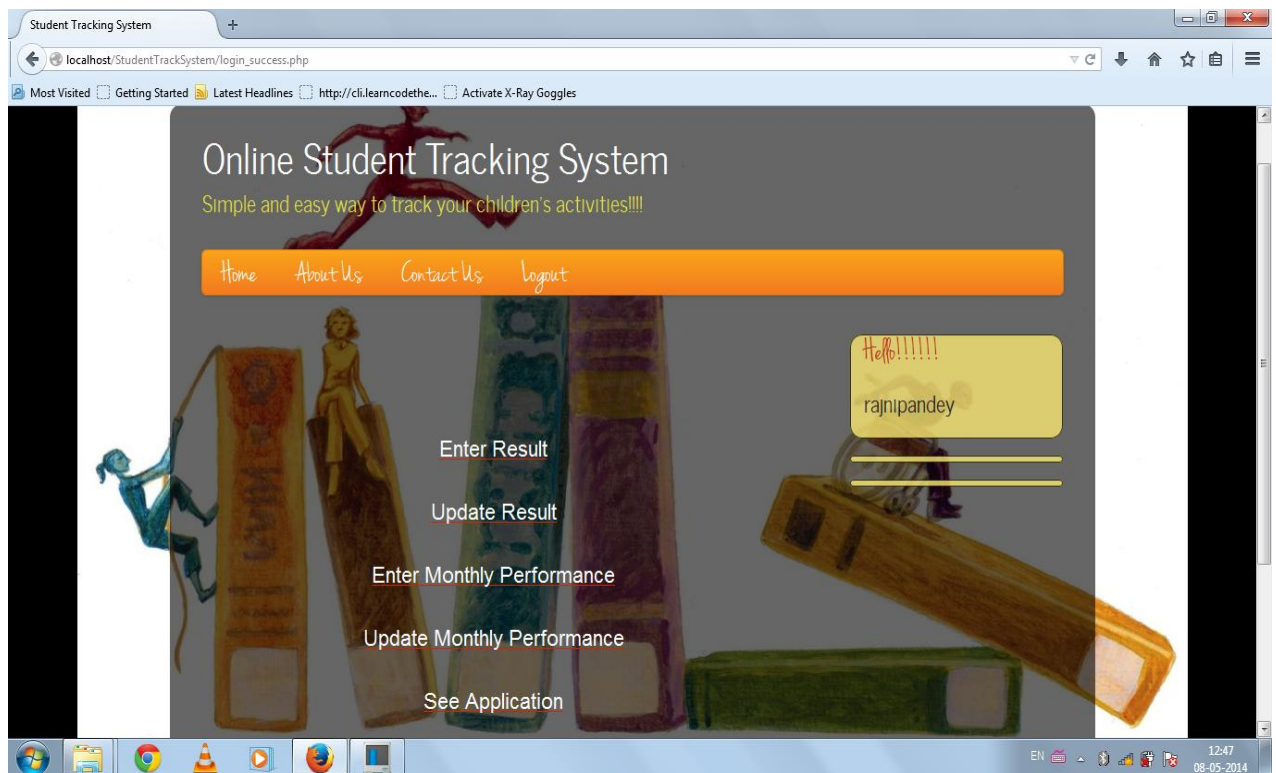


Selects January Month Performance

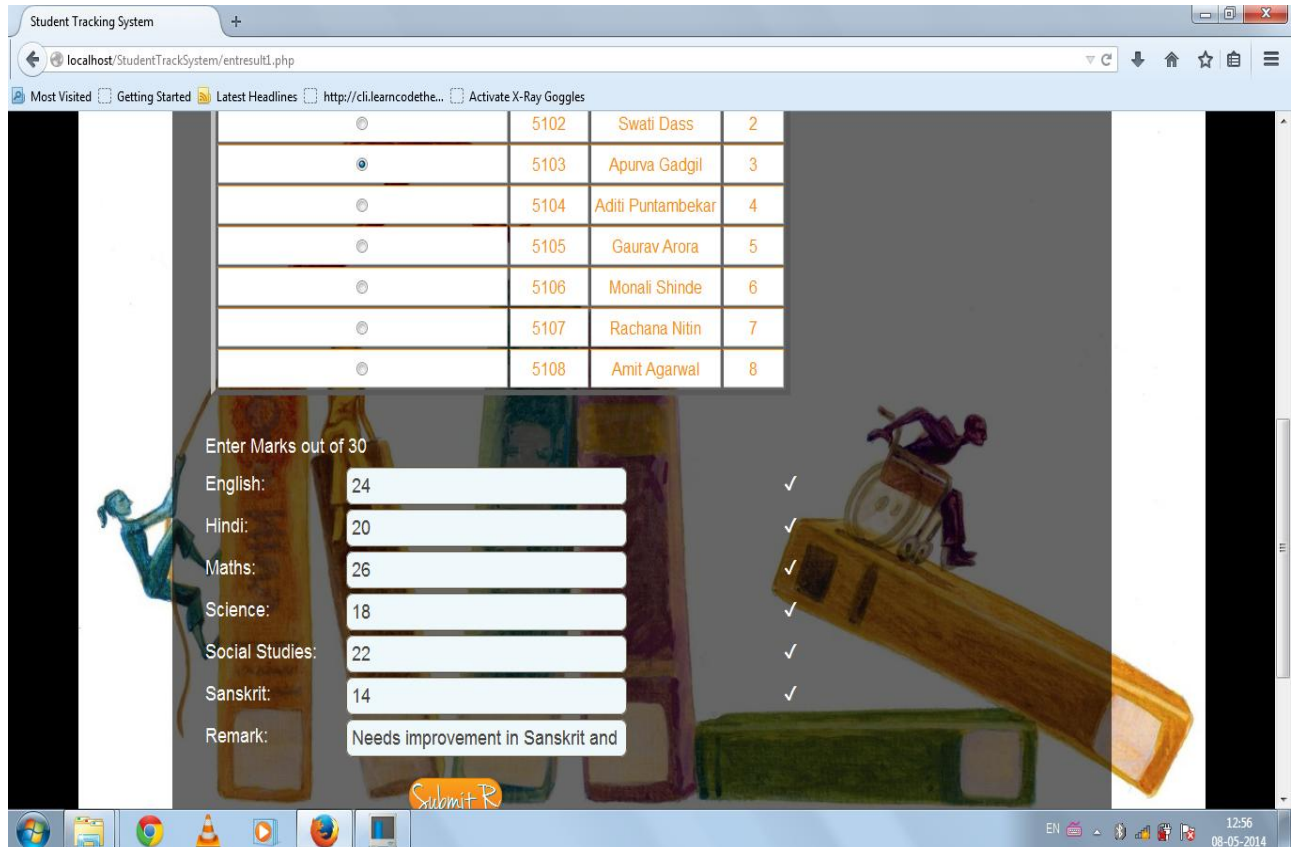




## Teacher Login



## Enter Result



## Enter Performance

Student Tracking System

localhost/StudentTrackSystem/entperformance.php

Most Visited Getting Started Latest Headlines http://cli.learncodethe... Activate X-Ray Goggles

<input type="radio"/>	5102	Swati Dass	2	
<input checked="" type="radio"/>	5103	Apurva Gadgil	3	
<input type="radio"/>	5104	Aditi Puntambekar	4	
<input type="radio"/>	5105	Gaurav Arora	5	
<input type="radio"/>	5106	Monali Shinde	6	
<input type="radio"/>	5107	Rachana Nitin	7	
<input type="radio"/>	5108	Amit Agarwal	8	

Select Month:

Discipline:

Class Alertness:

Ex Curr Activities:

Sports:

Attendance:

Comments:

Submit Pe

12:51 09-05-2014

## Select student and exam to Update Result

Student Tracking System

localhost/StudentTrackSystem/updateres.php

Most Visited Getting Started Latest Headlines http://cli.learncodethe... Activate X-Ray Goggles

Select Exam:

Please Select Student

	Student_Id	Student_Name	Roll_No
<input type="radio"/>	5101	Diwanshi Pandey	1
<input type="radio"/>	5102	Swati Dass	2
<input checked="" type="radio"/>	5103	Apurva Gadgil	3
<input type="radio"/>	5104	Aditi Puntambekar	4
<input type="radio"/>	5105	Gaurav Arora	5
<input type="radio"/>	5106	Monali Shinde	6
<input type="radio"/>	5107	Rachana Nitin	7
<input type="radio"/>	5108	Amit Agarwal	8

Update

14:11 09-05-2014



## Enter Updated Result

Student Tracking System

localhost/StudentTrackSystem/updateresult.php

Most Visited Getting Started Latest Headlines http://cli.learncodethe... Activate X-Ray Goggles

### Online Student Tracking System

Simple and easy way to track your children's activities!!!!

Home About Us Contact Us Logout

English: 74 ✓  
Hindi: 64 ✓  
Maths: 56 ✓  
Science: 89 ✓  
Social Studies: 92 ✓  
Sanskrit: 62 ✓  
Remark: Needs Improvement in Maths and S ✓

Submit R

Hello!!!!!!  
rajnlpandey

22:51  
09-05-2014

## Select Month and Student to update Performance

Student Tracking System

localhost/StudentTrackSystem/updateperf.php

Most Visited Getting Started Latest Headlines http://cli.learncodethe... Activate X-Ray Goggles

### Please Select Student

	Student_Id	Student_Name	Roll_No
<input type="radio"/>	5101	Diwanshi Pandey	1
<input type="radio"/>	5102	Swati Dass	2
<input checked="" type="radio"/>	5103	Apurva Gadgil	3
<input type="radio"/>	5104	Aditi Puntambekar	4
<input type="radio"/>	5105	Gaurav Arora	5
<input type="radio"/>	5106	Monali Shinde	6
<input type="radio"/>	5107	Rachana Nitin	7
<input type="radio"/>	5108	Amit Agarwal	8

Select Month: August

Update

Tyaga Public School Student Tracking System

23:10  
09-05-2014

## Enter Updated Performance

Student Tracking System

localhost/StudentTrackSystem/updateperformance.php

Most Visited Getting Started Latest Headlines http://cli.learncodethe... Activate X-Ray Goggles

### Online Student Tracking System

Simple and easy way to track your children's activities!!!!

Home About Us Contact Us Logout

Discipline	8
Class Alertness:	7
Ex Curr Activities:	8
Sports:	9
Attendance:	8
Comments:	Need to concentrate in class more.

Submit

Help!!!!!!

rajnirandey

23:24 09-05-2014

## Admin Login

Student Tracking System

localhost/StudentTrackSystem/login\_success.php

Most Visited Getting Started Latest Headlines http://cli.learncodethe... Activate X-Ray Goggles

administrator

- See Student Claim Requests
- Search Student
- Search Authorized Student
- Search Teacher
- Add Student
- Assign Teacher to New Class
- Assign Teacher to Existing Class
- Add Teacher
- Update Student
- Update Teacher
- Deactivate Student
- Activate/Deactivate Teacher

20:15 12-05-2014

## Add Student

Student Tracking System

localhost/StudentTrackSystem/addstud.php

Home About Us Contact Us Logout

Enter Student Details

All fields are mandatory.

Roll No: 2 ✓

First Name: Mehak ✓

Last Name: Taneja ✓

Select Class: VI ✓

Date Of Birth: 06/14/2004 ✓

Gender: ☒ Female ☐ Male ✓

Address: A-2/ 28-C, Keshav Puram, Delhi-110035 ✓

Landline No: 01127381132 ✓

Add Student

Hello!!!!!!

administrator

00:00 13-05-2014

## Add Student with same roll no in same class

Student Tracking System

localhost/StudentTrackSystem/addstud.php

Home About Us Contact Us Logout

Enter Student Details

All fields are mandatory.

Roll No: 1 ✓

First Name: Preeti ✓

Last Name: Agarwal ✓

Select Class: VI ✓

Date Of Birth: 02/04/2003 ✓

Gender: ☒ Female ☐ Male ✓

Address: B-3/12-A, Keshav Puram, Delhi-110035 ✓

Landline No: 01127391832 ✓

Add Student

Hello!!!!!!

administrator

00:07 13-05-2014



## Add Teacher

Student Tracking System

localhost/StudentTrackSystem/addteacher.php

Enter Teacher Details

Hello!!!!!!  
administrator

All fields are mandatory.

First Name: Rajesh ✓  
Last Name: Kashyap ✓  
Date Of Birth: 04/21/1977 ✓  
Gender: ☒ Female ☐ Male ✓  
Address: Pashaan, Pune ✓  
Mobile No: 09786546789 ✓  
Email-Id: rajeshkashyap@gmail.com ✓  
Username: rajeshkashyap ✓  
Password: \*\*\*\*\* ✓  
Re-enter: \*\*\*\*\* ✓

00:48  
14-05-2014

## Assign Teacher to New Class

Student Tracking System

localhost/StudentTrackSystem/addclass.php

Online Student Tracking System

Simple and easy way to track your children's activities!!!!

Home About Us Contact Us Logout

Enter Class Details

Class Id: 10 ✓  
Class Name: X ✓

Select Teacher:

Select	Id	Name	Gender	Address
<input checked="" type="radio"/>	106	Amit Agarwal	Male	Katraj, Pune-411041
<input type="radio"/>	107	Nikita Lande	Female	Yawatmal, Nagpur, Maharashtra

Assign Tea

Hello!!!!!!  
administrator

21:13  
12-05-2014

## Assign Teacher to Existing Class

Student Tracking System

localhost/StudentTrackSystem/exclass.php

Most Visited Getting Started Latest Headlines http://cli.learncodethe... Activate X-Ray Goggles

### Online Student Tracking System

Simple and easy way to track your children's activities!!!!

Home About Us Contact Us Logout

Select Class X ✓

Hello!!!!!!  
administrator

Please Select Teacher

Select	Id	Name	Date Of Birth	Gender	Address
<input type="radio"/>	106	Amit Agarwal	1980-02-06	Male	Katraj, Pune-411041
<input type="radio"/>	107	Nikita Lande	1989-10-05	Female	Yawatmal, Nagpur, Maharashtra

Assign

21:42 12-05-2014

## Deactivate Student

Student Tracking System

localhost/StudentTrackSystem/changestastud.php

Most Visited Getting Started Latest Headlines http://cli.learncodethe... Activate X-Ray Goggles

Select	Id	Name	Age	Gender	Date Of Birth	Address	
<input type="radio"/>	5103	Apurva Gadgil	3	V	2005-09-11	Penguin Society, Jai Bhavani Road, Nashik-422003	1
<input type="radio"/>	5104	Aditi Puntambekar	4	V	2005-11-16	3/1047, "Umesh" Bungalow, Model Clony, Pune	1
<input type="radio"/>	5105	Gaurav Arora	5	V	2006-10-17	A-203, Shilpa Society, Paud Road, Pune	1
<input type="radio"/>	5106	Monali Shinde	6	V	2006-04-13	House No 3101, Suyog Society, Pune-411016	1
<input checked="" type="radio"/>	5107	Rachana Nitin	7	V	2005-02-17	Expressions Society, Andheri West, Mumbai	1
<input type="radio"/>	5109	Ankit Gadgil	1	VI	2004-07-30	A-2/19-C, Keshav Puram, Delhi-110035	1
<input type="radio"/>	5110	Mehak Taneja	2	VI	2004-06-14	A-2/ 28-C, Keshav Puram, Delhi-110035	1

Deactivate

01:05 14-05-2014

## Deactivate Teacher

The screenshot shows a web browser window with the URL `localhost/StudentTrackSystem/changestateteacher.php`. The page title is "Online Student Tracking System" with the tagline "Simple and easy way to track your children's activities!!!!". A navigation bar contains links: Home, About Us, Contact Us, and Logout. A yellow box on the right says "Hello!!!! administrator". The main heading is "Please select Teacher". Below it is a table with columns: Select, Id, Name, Date Of Birth, Gender, Address, and Status. The first row is selected, showing Id 107, Name Nikita Lande, Date Of Birth 1989-10-05, Gender Female, Address Yawatmal, Nagpur, Maharashtra, and Status 1. Below the table are two buttons: "Activate" and "Deactivate". The Windows taskbar at the bottom shows the time as 01:10 on 14-05-2014.

Select	Id	Name	Date Of Birth	Gender	Address	Status
<input checked="" type="radio"/>	107	Nikita Lande	1989-10-05	Female	Yawatmal, Nagpur, Maharashtra	1

## Activate Teacher

The screenshot shows the same web browser window as the previous one, but the Status in the table is now 0. The "Activate" button is highlighted, indicating it is the active action. The Windows taskbar at the bottom shows the time as 01:13 on 14-05-2014.

Select	Id	Name	Date Of Birth	Gender	Address	Status
<input checked="" type="radio"/>	107	Nikita Lande	1989-10-05	Female	Yawatmal, Nagpur, Maharashtra	0