

# COFFEE SHOP SALES

store\_location



All



699K

Total\_Revenue

149K

Total\_Orders

5

Avg\_order\_value

214K

Total\_Quantity\_Sold

Month Name



☐ Select all

☐ January

☐ February

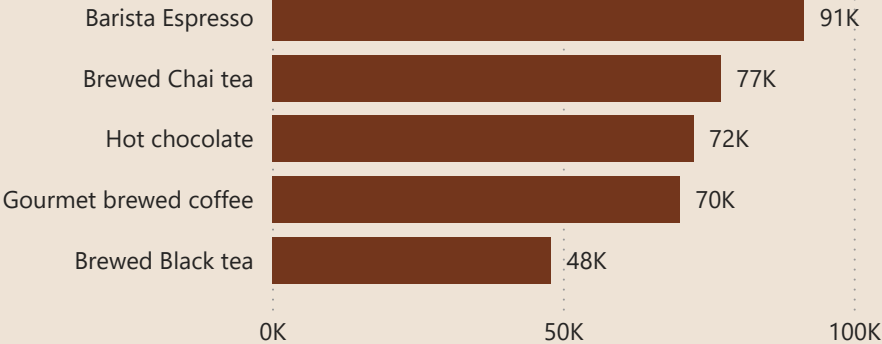
☐ March

☐ April

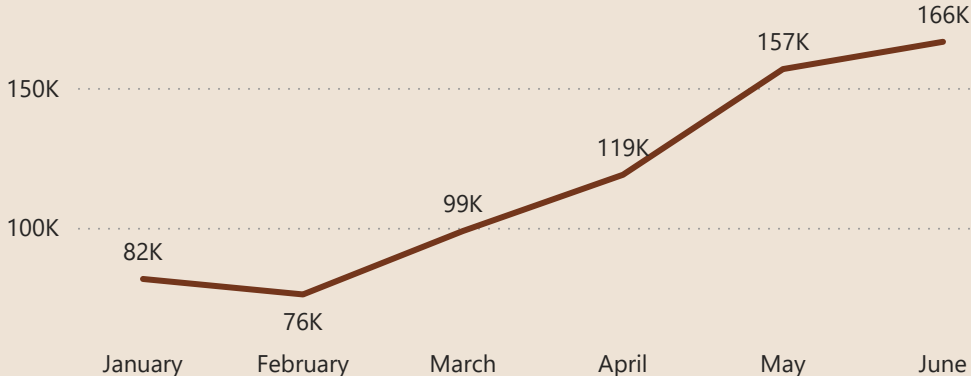
☐ May

☐ June

Total\_Revenue by product\_type



Sales Trend by Month



product\_type



☐ Barista Espresso

☐ Biscotti

☐ Black tea

☐ Brewed Black tea

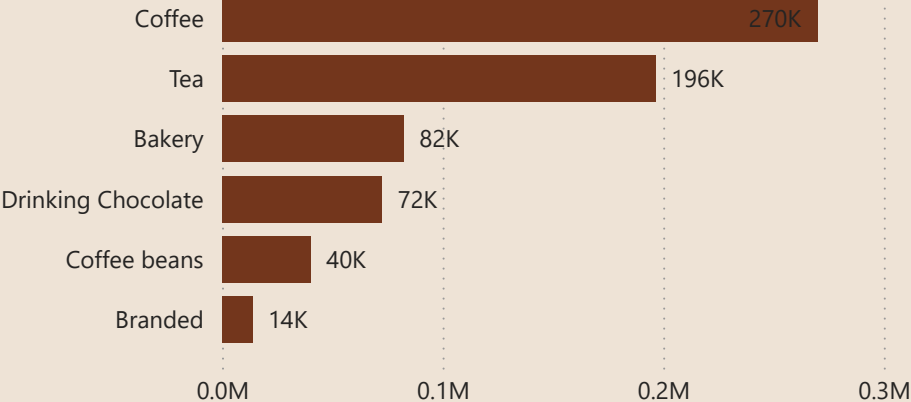
☐ Brewed Chai tea

☐ Brewed Green tea

☐ Brewed herbal tea

☐ Chai tea

Sales by product category



Sales by store Location

