

Users

1

-

Event count

58

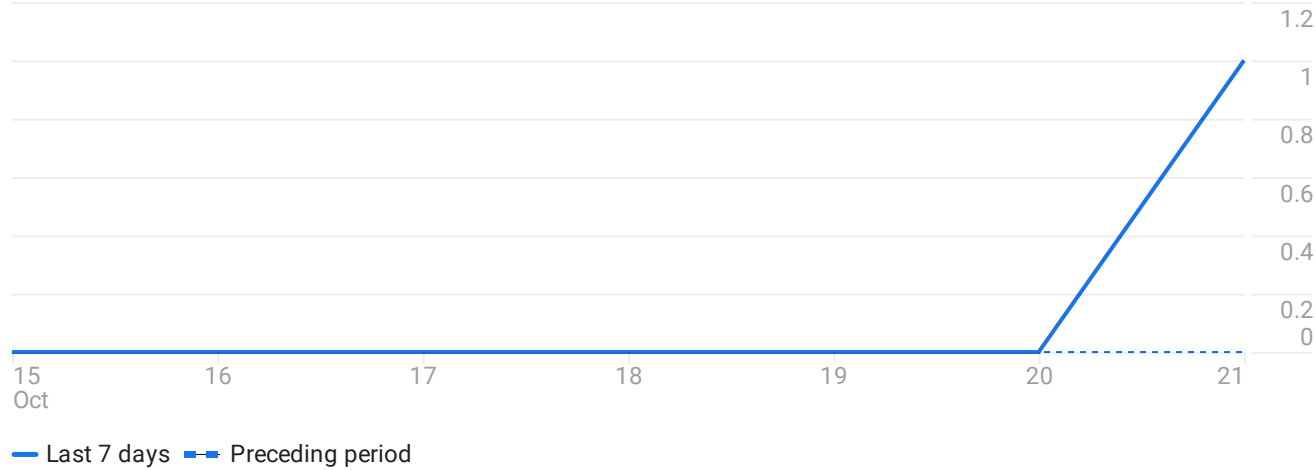
-

Conversions

0

Total revenue

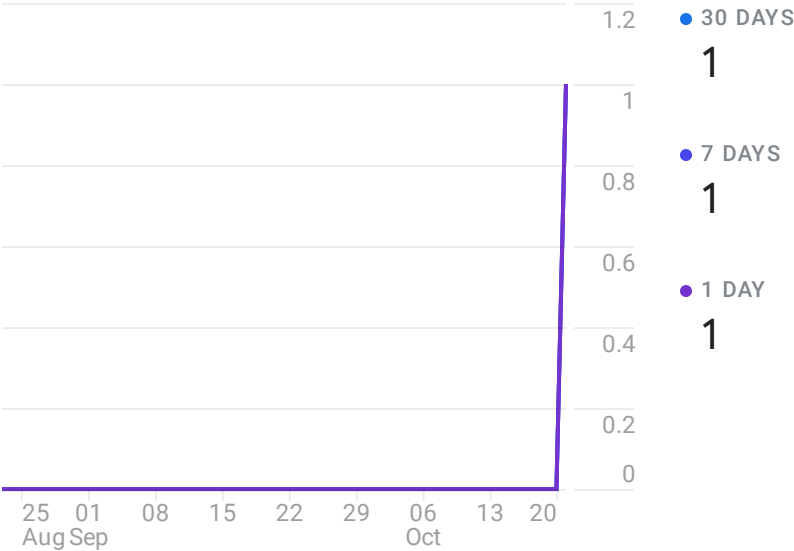
\$0.00



Last 7 days

HOW ARE ACTIVE USERS TRENDING?

User activity over time



Last 60 days

WHERE ARE YOUR USERS VISITING FROM?

Users by Country



COUNTRY	USERS
Greece	1

Last 60 days

View countries

WHICH PAGES AND SCREENS GET THE MOST VIEWS?

Views by Page title and screen class

PAGE TITLE AND SCREEN CLASS	VIEWS
my webpage	21

Last 7 days

View pages and screens

WHAT ARE YOUR TOP EVENTS?

Event count by Event name

EVENT NAME	EVENT COUNT	
page_view	21	-
scroll	21	-
user_engagement	13	-
click	1	-
first_visit	1	-
session_start	1	-

Last 7 days ▾

[View events →](#)

WHAT ARE YOUR TOP CONVERSIONS?

Conversions by Event name

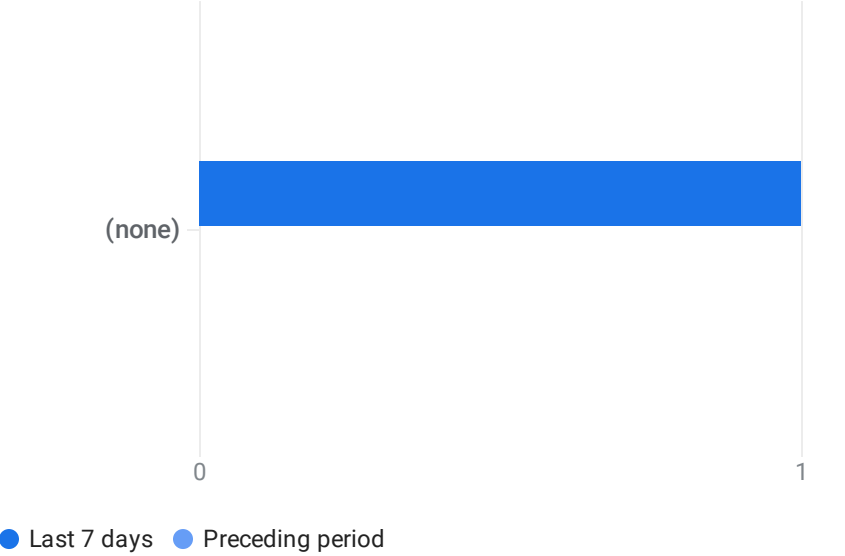
EVENT NAME	CONVERSIONS
------------	-------------

Last 7 days ▾

[View conversions →](#)

WHERE DO YOUR NEW USERS COME FROM?

New users by User medium ▾



Last 7 days ▾

[View new users →](#)

HOW WELL DO YOU RETAIN YOUR USERS?


User activity by cohort

	Week 0	Week 1	Week 2	Week 3	Week 4	Week 5
All Users	0.0%	0.0%	0.0%	0.0%	0.0%	0.0%
8 Sep - 14 Sep						
15 Sep - 21 Sep						
22 Sep - 28 Sep						
29 Sep - 5 Oct						
6 Oct - 12 Oct						
13 Oct - 19 Oct						

6 weeks ending Oct 19

HOW DOES ACTIVITY ON YOUR PLATFORMS COMPARE?

Total revenue ▾ by Platform



WHAT'S THE GROUPING OF USERS BY PLATFORM?

