

GLOBAL METHANE EMISSIONS

Total Emissions

995.76K

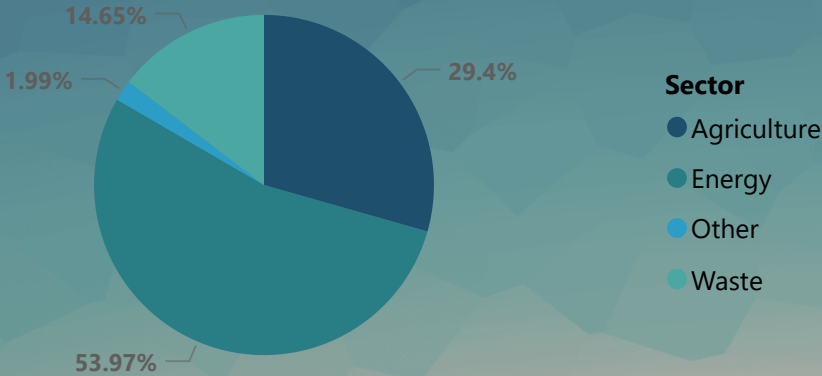
Sectors



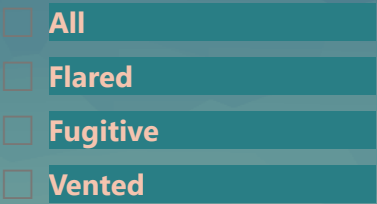
Year



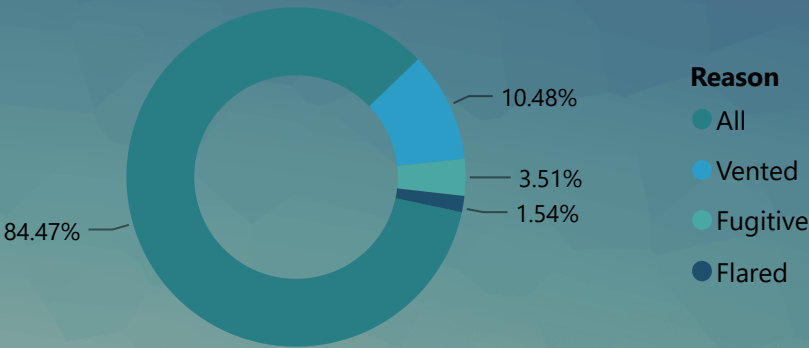
Emissions (kt) by Sector



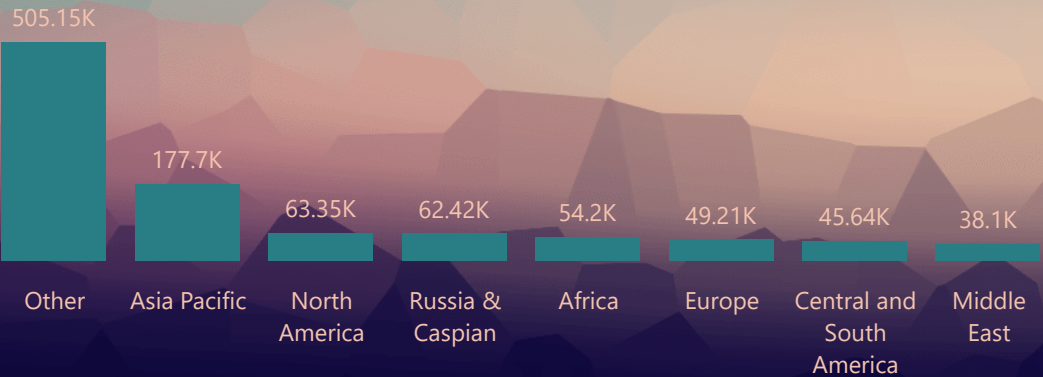
Reason



Emissions (kt) by Reason



Emissions (kt) by Region



Sub-Sector	2021	2022	Total
Bioenergy		19.13K	19.13K
Coking coal		20.32K	20.32K
Gas pipelines and LNG facilities		24.60K	24.60K
Offshore gas		8.69K	8.69K
Offshore oil		16.78K	16.78K
Onshore gas		36.05K	36.05K
Onshore oil		68.56K	68.56K
Other from coal		3.22K	3.22K
Other from oil and gas		4.79K	4.79K
Satellite-detected large oil and gas emissions		6.21K	6.21K
Steam coal		60.34K	60.34K
Total	458.36K	268.70K	727.06K
Total	458.36K	537.40K	995.76K