

# Attrition Dashboard

Attrition  
☒ No  
☒ Yes

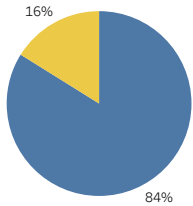
## Employee Counts

1,470

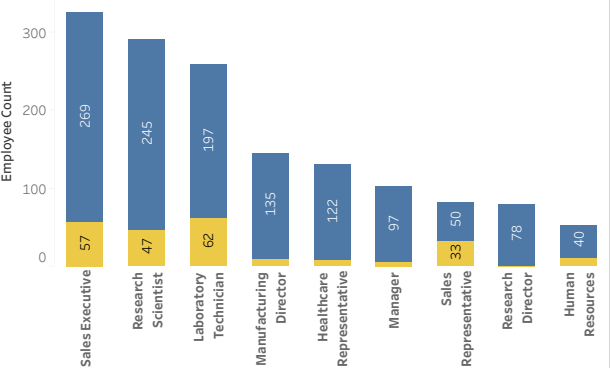
## Avg Monthly Income

6,503

### Attrition Report



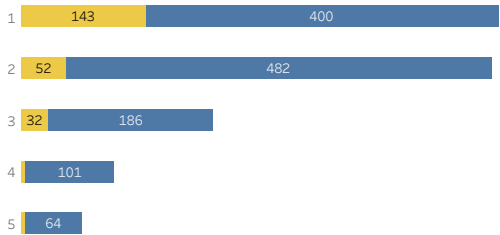
### Jobrole wise Attrition



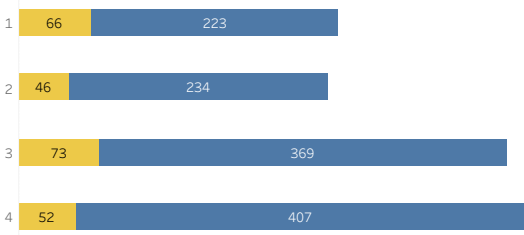
Attrition  
☒ No  
☒ Yes

Attrition  
☒ No  
☒ Yes

### Attrition by JobLevel

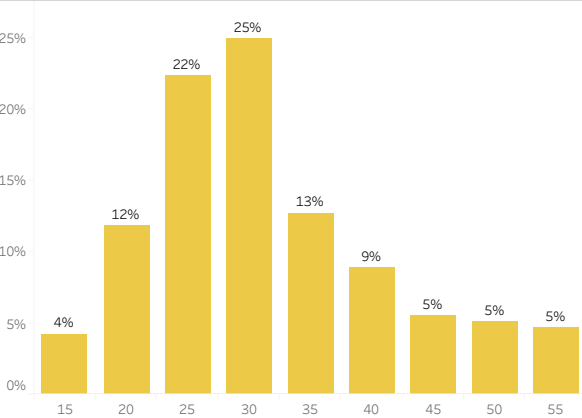


### Attrition by Jobsatisfaction



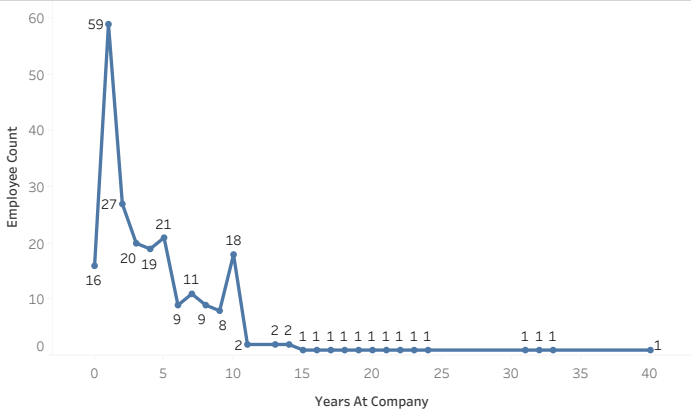
### Attrition by Age

Attrition level is higher at the age of 25 - 30



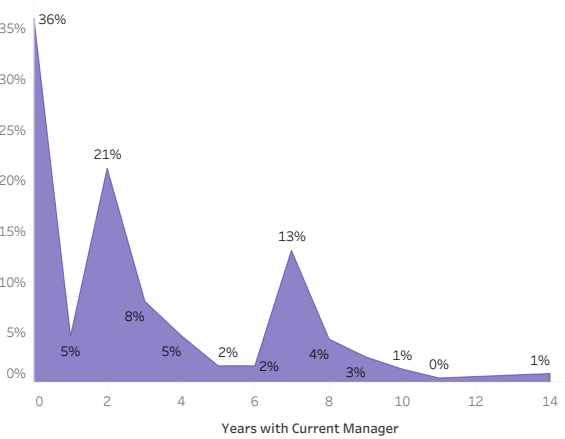
### Time to Quit the job

Employees are most likely to leave their job around their one year work anniversary



### Attrition by Years with Current Manager

36% of employees are quitting not even completing a year at the company with his current manager



### Attrition by Years since last promotion

46% of employees quits within a year

