

# ROAD ACCIDENT ANALYSIS

Road Surface Conditions

All

CY Slight Casualties

165.8K

-10.6%

CY Serious Casualties

27.0K

-16.2%

CY Fatal Casualties

2.9K

-33.3%

Total CY Accidents

144K

-11.7%

Total CY Casualties

195.7K

-11.9%

## Casualties by Vehicle Type



Agricultural vehicle

399



Bike

15610



Bus

6573



Car

155804



Other

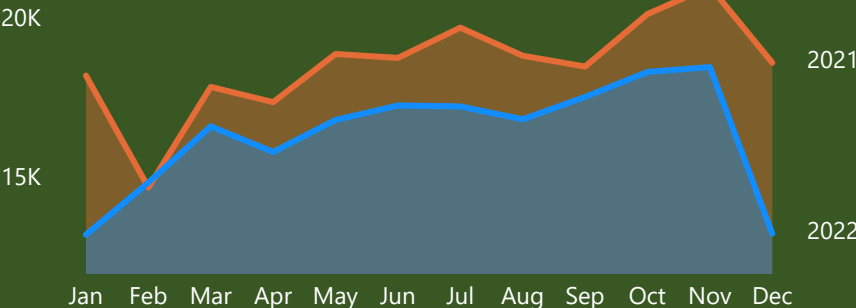
1446




Van

15905

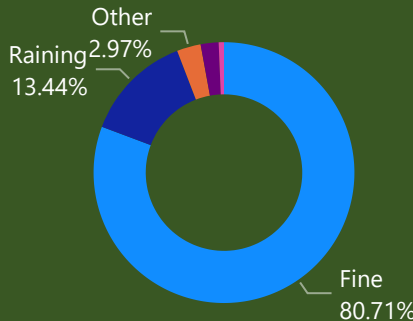
## CY Casualties VS PY Casualties Monthly Trend



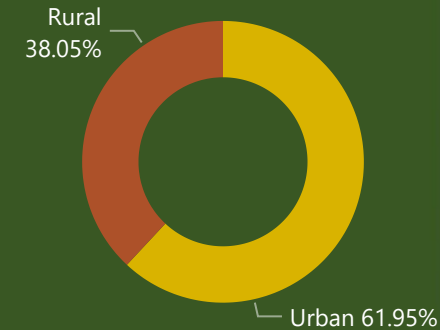
## CY Casualties by Road\_Type



## CY Casualties by Weather\_Conditions



## CY Casualties by Urban/Rural



## Casualties by Location

