

Cucumber Report

Jun 9, 2021 7:18:38 PM

Start : Jun 09, 7:18:31.651 PM

End : Jun 09, 7:18:37.898 PM

Duration : 6.247 s

Features

Scenarios

Steps

PASSED - 0

FAILED - 1

SKIPPED - 0

PASSED - 0

FAILED - 1

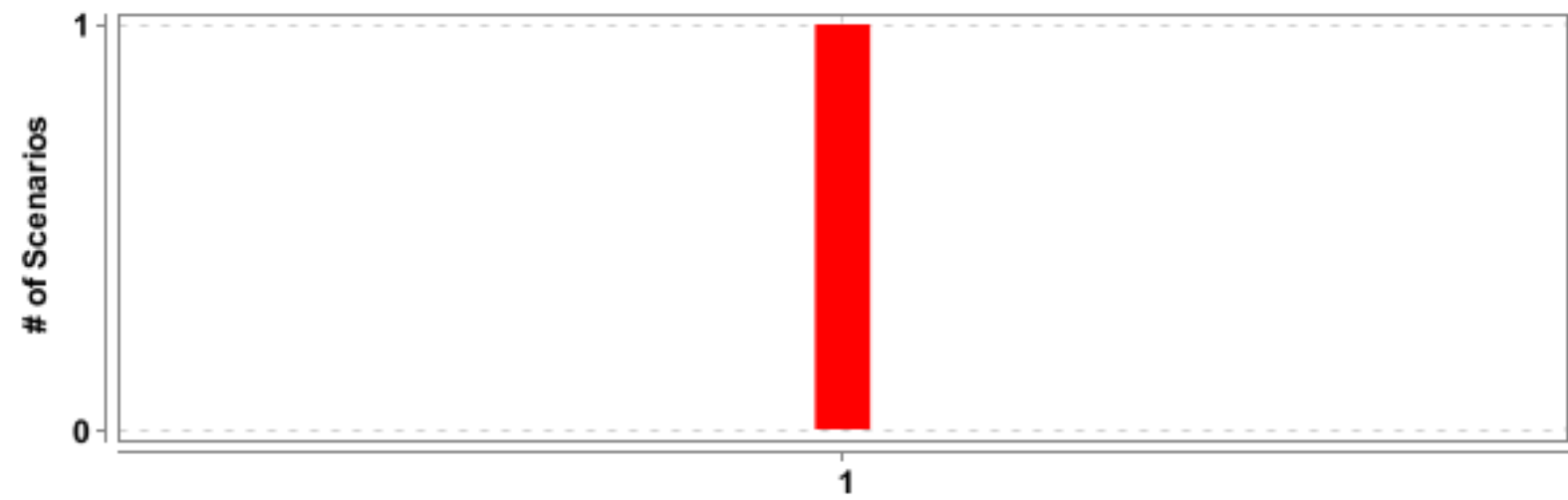
SKIPPED - 0

PASSED - 3

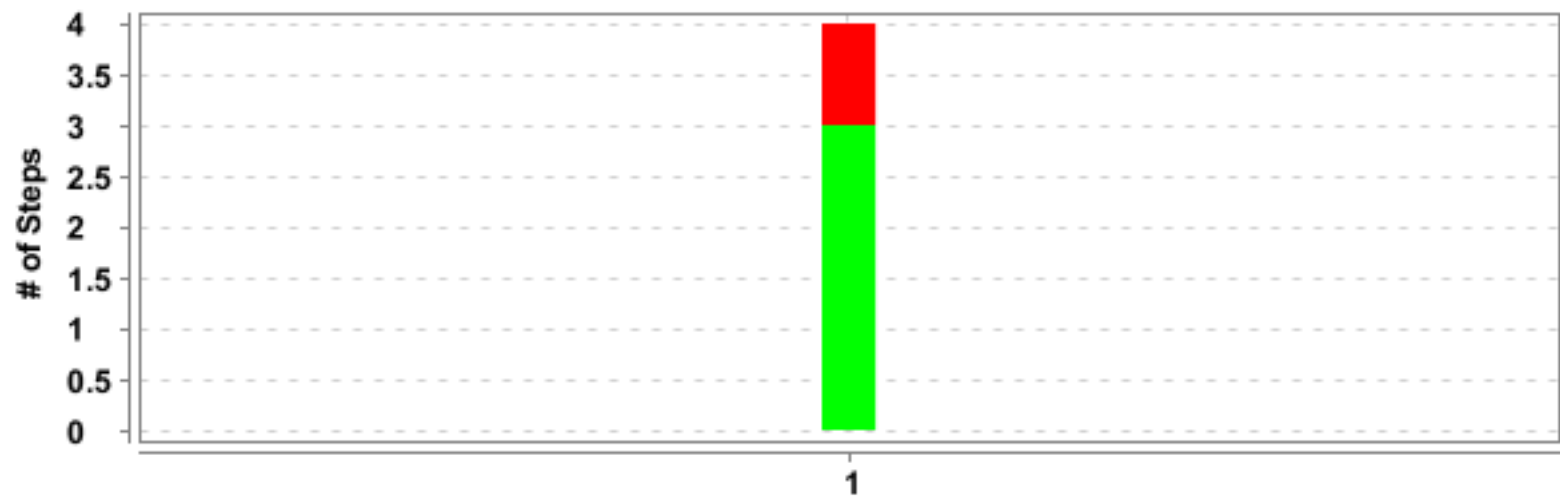
FAILED - 1

SKIPPED - 0







| # | Feature Name | T | P | F | S | Duration |
|---|-----------------------------|---|---|---|---|----------|
| 1 | <u>Perform simple tests</u> | 1 | 0 | 1 | 0 | 6.247 s |

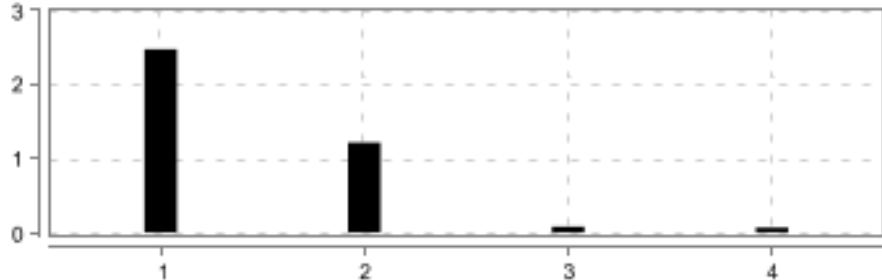



| # | Feature Name | Scenario Name | T | P | F | S | Duration |
|---|-----------------------------|----------------------------|---|---|---|---|----------|
| 1 | <u>Perform simple tests</u> | <u>Input Fields verify</u> | 4 | 3 | 1 | 0 | 6.245 s |

(F)- Perform simple tests

| | | | | | |
|--------------------------------------|---------------------------|-----------|---|-----------|---|
| FAILED | DURATION - 6.247 s | Scenarios |  | Steps |  |
| / 7:18:31.651 PM // 7:18:37.898 PM / | | Total - 1 | | Total - 4 | |
| | | Pass - 0 | | Pass - 3 | |
| | | Fail - 1 | | Fail - 1 | |
| | | Skip - 0 | | Skip - 0 | |

(S)- Input Fields verify

| | | | | |
|---|--|--|---|---|
| <div><div>FAILED</div><div>DURATION - 6.245 s</div></div> | |  | <div>Steps</div> <div>Total - 4</div> <div>Pass - 3</div> <div>Fail - 1</div> <div>Skip - 0</div> |  |
| / 7:18:31.653 PM // 7:18:37.898 PM / | | | | |
| Perform simple tests | | | | |
| @PerformSimpleTests @tag | | | | |


| # | Step / Hook Details | Status | Duration |
|---|---|--------|----------|
| 1 | Given I am on Input Fields page | PASSED | 2.474 s |
| 2 | And I am entering field | PASSED | 1.214 s |
| 3 | When I click on show message button | PASSED | 0.078 s |
| 4 | Then I validate the message java.lang.AssertionError: The message is not equal!!! expected [ABCd] but found [ABC] at org.testng.Assert.fail(Assert.java:99) at org.testng.Assert.failNotEquals(Assert.java:1037) at org.testng.Assert.assertEqualsImpl(Assert.java:140) at org.testng.Assert.assertEquals(Assert.java:122) at org.testng.Assert.assertEquals(Assert.java:629) at stepDefinition.DefinitionsInputFields.i_validate_the_message(DefinitionsInputFields.java:67) at ?.I validate the message(file:///D:/WorkCucumber/TestNG/src/test/resources/features/ImputFields.feature:10) * Not displayable characters are replaced by '?'. | FAILED | 0.068 s |
| | AFTER_STEP - stepDefinition.DefenitionsDriverSetup.addScreenshot(io.cucumber.java.Scenario) | PASSED | 0.699 s |
| | image | | |


[illegible]

(Step) AFTER_STEP - stepDefinition.
DefenitionsDriverSetup.addScreenshot(io.
cucumber.java.Scenario)

(S) Input Fields verify

(F) Perform simple tests

**Selenium Easy**
Complete Automation Testing Tutorials

Sponsored By
 **CrossBrowserTesting**

Input Forms ▾ Date pickers ▾ Table ▾ Demo Home Progress Bars ▾ Alerts & Modals ▾ List Box ▾ Others ▾

Menu List

- ▼ All Examples
 - Input Forms
 - Date pickers
 - Table
 - Progress Bars & Sliders
 - Alerts & Modals
 - List Box
 - Others

This would be your first example to start with Selenium.

The tag `input` specifies an input field where the user can enter data.

Single Input Field

First Let us try be very simple with only one input field and a Button

- Enter your message
- Click on 'Show Message' button to display message entered in input field

Enter message

ABC

Show Message

Your Message: ABC

Two Input Fields

First Let us try with Two input fields and a Button

- Enter Value for a
- Enter Value for b
- Click on 'Get Total' button to display the sum of two numbers 'a and b'

Enter a

Enter value