

SSH KeysServersSSH TunnelsKnown Hosts

SSH Tunnels

This configures [SSH Tunnels](#).

Servers

| Name | Hostname | Port | User | Identity Key | |
|-------|---------------|------|------|-----------------------|-----------------------|
| 79rub | 91.149.218.39 | 22 | root | /root/.ssh/id_ed25519 | <div>EditDelete</div> |

Add

Save & Apply

Save

Reset

ImmortalWrtStatusSystemServicesNASVPNNetworkLog out

SSH KeysServersSSH TunnelsKnown Hosts

SSH Tunnels

This configures [SSH Tunnels](#).

SSH Keys

Add the pub key to `/root/.ssh/authorized_keys` or `/etc/dropbear/authorized_keys`. In LuCI you can do that with [System / Administration / SSH-Keys](#)

| Name | Public Key |
|------------|---|
| id_ed25519 | <div>ssh-ed25519 AAAAC3NzaC1lbnRpdjE7...Wrt</div> |

Generate a new key

Name: id_ed25519

Generate

Add

VPN Tunnels

Configure TUN/TAP devices for VPN tunnels.

| Enabled | Server | VPN type | Local dev | Remote dev | |
|---------|--------|----------------|-----------|------------|-----------------------|
| Yes | 79rub | point-to-point | 77 | 77 | <div>EditDelete</div> |


Add

Save & Apply

Save

Reset

tun

tun77

Protocol: Static address

Uptime: 0h 21m 47s

RX: 4.78 KB (61 Pkts.)

TX: 4.71 KB (36 Pkts.)

IPv4: 192.168.222.2/32

Restart

Stop

Edit

Delete


General Settings

Advanced Settings

Firewall Settings

DHCP Server

Status

 **Device:** tun77
Uptime: 0h 22m 37s
RX: 4.78 KB (61 Pkts.)
TX: 4.71 KB (36 Pkts.)
IPv4: 192.168.222.2/32

Protocol

Static address

Device

 tun77

Disable this interface

☐

Bring up on boot

☒

IPv4 address

192.168.222.2



Add IPv4 address...



IPv4 gateway

10.91.213.1 (wan)

IPv4 broadcast

IPv6 address

Add IPv6 address...



IPv6 gateway

IPv6 routed prefix



 Public prefix routed to this device for distribution to clients.

Routing

Routing defines over which interface and gateway a certain host or network can be reached.

- Static IPv4 Routes
- Static IPv6 Routes
- IPv4 Rules
- IPv6 Rules




Static IPv4 Routes

| Interface | Target | Gateway | Metric | Table | Disable | | | |
|--|------------------|---------|--------|-------|--------------------------|---|------|--------|
| tun:  | 192.168.222.1/32 | 0.0.0.0 | auto | auto | <input type="checkbox"/> |  | Edit | Delete |
| <div>Add</div> | | | | | | | | |
| <div><div>Save & Apply</div><div>Save</div><div>Reset</div></div> | | | | | | | | |

Interfaces » tun

- General Settings
- Advanced Settings
- Firewall Settings
- DHCP Server

Create / Assign firewall-zone

lan  lan:  tun: 

Choose the firewall zone you want to assign to this interface. Select *unspecified* to remove the interface from the associated zone or fill out the *custom* field to define a new zone and attach the interface to it.

Dismiss

Save