

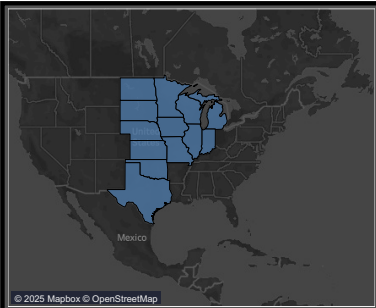
REGION - CENTRAL

Region 1 Details

1/3/2014
Sum of Profit: 2,088
Sum of Sales: 1,955
Total No of Customers: 629
Total no of Orders: 1,175
Total no of Products: 1,310

Min. Order .. Distinct cou.. Distinct cou.. Distinct cou..

1/3/2014 2,088 1,955 629



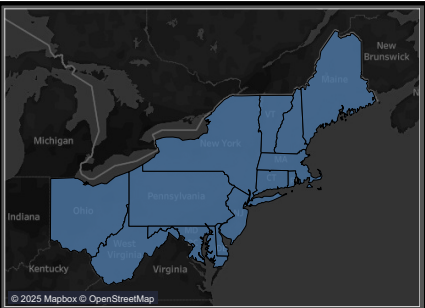
REGION - EAST

1/3/2014

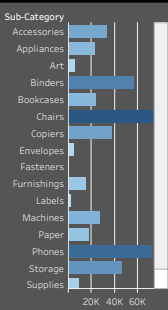
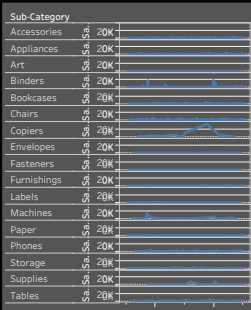
Sum of Sales : 2,297,200.86029995
Sum of Profit : 286,397.0217
Total No of Customers : 793
Total No of Orders : 5,009
Total No of Products : 1,862

Min. Order .. Sales Profit Distinct cou.. Distinct cou..

1/3/2014 2,297,200... 286,397.02... 793 5,009



Sub-Category	Sales	Min. Sales	Max. Sales
Accessories	33,956.076	1.98	1,928.78
Appliances	23,582.033	0.444	
Art	5,765.34	1.344	209.94
Binders	56,923.2820...	0.556	
Bookcases	24,157.1768	67.9932	2,396.2656
Chairs	85,230.6460...	26.64	
Copiers	37,259.57	319.984	17,499.95
Envelopes	4,636.872	1.632	
Fasteners	778.03	1.81	58.368
Furnishings	15,254.37	1.892	
Labels	2,451.472	2.088	491.55
Machines	26,797.384	83.9	
Paper	17,491.902	3,528	629.1
Phones	72,403.282	5.5	
Storage	45,930.112	8.72	1,554.936
Supplies	9,467.372	1.744	
Tables	39,154.971	66.645	2,678.94



Sub-Category	Sales	Min. Sales	Max. Sales
Accessories	45,033.372	2.97	2,309.65
Appliances	34,188.466	2.22	34,111
Art	7,485.764	1.504	289.2
Binders	53,497.997	0.852	53,411
Bookcases	43,819.334	35.49	4,404.9
Chairs	96,260.683	47.992	96,211
Copiers	53,219.462	479.984	11,199.968
Envelopes	4,375.874	2.04	4.3
Fasteners	819.718	1.24	40.67
Furnishings	29,071.38	2.96	29,011
Labels	2,602.934	3.15	122.12
Machines	66,106.165	12.585	66,111
Paper	20,172.692	3.38	447.84
Phones	100,614.982	2.97	100,611
Storage	71,612.584	8.384	2,934.33
Supplies	10,760.116	3.488	10,711
Tables	39,139.807	27.414	2,065.32

