

tikzPikz

Source code at:

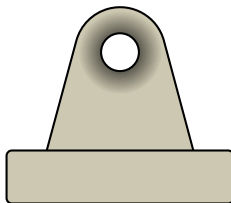
<https://github.com/dmorgorg/tikzPikz>

Last updated on May 7, 2022

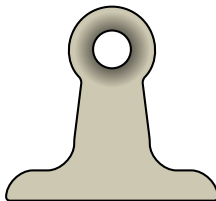
1. Statics
 - Widgets
 - Math Review
 - Complex Frames
2. Strength
 - Axial Deformation
3. Fluids
 - Open Channel Flow

```
\EyeConnection[rotate=0]{coordinate}{fill}{draw}{line width}{scale}
```

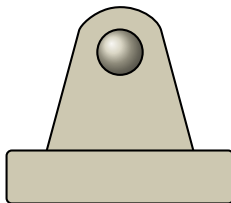
```
\EyeConnection{A}{Cornsilk3}{Black}{0.25}{2}
```



```
\EyeConnectionTwo[rotate=0]{coordinate}{fill}{draw}{line width}{scale}  
\EyeConnectionTwo{A}{Cornsilk3}{Black}{0.25}{2}
```

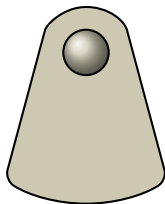


```
\PinnedConnection[rotate=0]{coordinate}{fill}{draw}{line width}{scale}  
\PinnedConnection{A}{Cornsilks3}{Black}{0.25}{2}
```



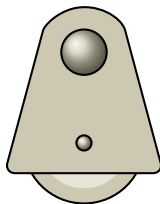
```
\Rocker[rotate=0]{coordinate}{fill}{draw}{line width}{scale}
```

```
\Rocker{A}{Cornsilk3}{Black}{0.25}{2}
```



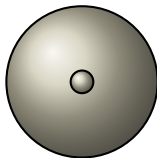
```
\RollerOne[rotate=0]{coordinate}{fill}{draw}{line width}{scale}
```

```
\RollerOne{A}{Cornsilk3}{Black}{0.25}{2}
```



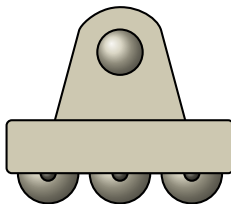
```
\RollerOnly[rotate=0]{coordinate}{fill}{draw}{line width}{scale}
```

```
\RollerOnly{A}{Cornsilks}{Black}{0.25}{1}
```




```
\RollerThree[rotate=0]{coordinate}{fill}{draw}{line width}{scale}
```

```
\RollerThree{A}{Cornsilks3}{Black}{0.25}{2}
```



a frame could go here

but it doesn't yet

TO DO

title

green, or should be

nothing yet, bud

COMING SOON