

# MANUAL TESTING

## (positive test cases)

Test Case ID	Test title (REQ)	Step description	Test Data	Expected Result	Actual Result	Status (Pass /Fail)	Bug reports
	BR-01						
TC - 001-01	Register on the site with valid username and password	1.Enter the <a href="https://qasvus.wixsite.com/ca-marketing">https://qasvus.wixsite.com/ca-marketing</a> in the browser					
		2. Find navigation "Sign up"		Found navigation "Sign up"	no found navigation "Sign up"	Fail	<a href="https://qasvus.atlassian.net/browse/QA-6488">https://qasvus.atlassian.net/browse/QA-6488</a>
	BR-02						
TC - 002-01	Register on the site with valid username and password			user got into your account	user got into your account		
		1.Enter the <a href="https://qasvus.wixsite.com/ca-marketing">https://qasvus.wixsite.com/ca-marketing</a> in the browser				Pass	
		2. Find the navigation "Log in"					
		3. Click "Log in"					
		4. Find the navigation "Sign up" and click					

		5. Enter valid email id and password	User= user99@gmail.com password:999999				
		6. Click "Sign up"					
	BR-03						
TC - 003-01	Open the main window on the shop page			open main shop window	open main shop window		
		1. Enter the <a href="https://qasvus.wixsite.com/ca-marketing">https://qasvus.wixsite.com/ca-marketing</a> in the browser				Pass	
		Log in valid email id and password	User= user99@gmail.com password:999999				
		2. Go to the main window on website					
		3. Find the main menu					
		4. Click shop button					
		5. Go to the main page of the shop					
	BR-04						
TC-004-01	Check the description on the main shop window	1. Enter the <a href="https://qasvus.wixsite.com/ca-marketing">https://qasvus.wixsite.com/ca-marketing</a> in the browser		Correct description of items	Incorrect description of items	Fail	
		2. Log in valid email id and password	User= user99@gmail.com password:999999				<a href="https://qasvus.atlassian.net/browse/QA-6487">https://qasvus.atlassian.net/browse/QA-6487</a>

		3.Go to the main window on the website					
		4. Find the main menu and click "shop button"					
		5. Go to the main window on the shop page					

### (negative test cases)

Test Case ID	Test title (REQ)	Step description	Test Data	Expected Result	Actual Result	Status (Pass/Fail)
	BR-01					
TC - 001-01	Verify that invalid email id and valid password is entered.	1.Enter the <a href="https://qasvus.wixsite.com/ca-marketing">https://qasvus.wixsite.com/ca-marketing</a> in the browser	user66@gmail.com password:999999	Double check your email and try again.	Double check your email and try again.	Pass
		2. Find navigation "Log in"				
		3. Pick "Log in with email"				
		4. Enter email id and password				
		5. Click "Log in"				
	BR-02					


TC - 001-02	Verify that valid email id and invalid password is entered	1.Enter the https://qasvus.wixsite.com/ca-marketing in the browser	user99@gmail.com password:666666	Double check your password and try again.	Double check your password and try again.	Pass
		2. Find navigation "Log in"				
		3. Pick "Log in with email"				
		4. Enter email id and password				
		5. Click "Log in"				
		6. Click "Submit"				
	BR-03					
TC - 001 -03	Verify subscription with invalid email	1.Enter the https://qasvus.wixsite.com/ca-marketing in the browser	mail@gmail	Please enter valid email	Please enter valid email	Pass
		2. Find navigation "Log in"				
		3. Pick "Log in with email"				
		4. Enter email id and password				
		5. Click "Log in"				
		6. On the main menu find footer				
		7. Find "subscribe form"				
		8. Enter invalid email				

**(Boundary test case cases)**

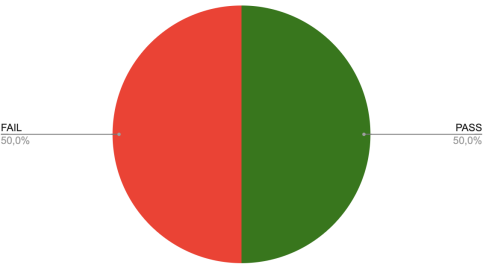
Step description	Test Data	Expected Result	Actual Result	Status (Pass/Fail)
1.Enter the <a href="https://qasvus.wixsite.com/ca-marketing">https://qasvus.wixsite.com/ca-marketing</a> in the browser	Enter 0	Enter a minimum amount of 1	Enter a minimum amount of 1	Pass
2. Go to the top "Shop"	color: black			
3. Pick "product 1"				
4. Pick white color				
5. Enter 0 (zero)				
6.Click "Add to cart"				
1.Enter the <a href="https://qasvus.wixsite.com/ca-marketing">https://qasvus.wixsite.com/ca-marketing</a> in the browser	Enter 1	user can pick 1 white item product 12	user can pick 1 white item product 12	Pass
2. Go to the top "Shop"	color: black			
3. Pick "product 1"				
4. Pick white color				
5. Enter 1 (one)				
6.Click "Add to cart"				
1.Enter the <a href="https://qasvus.wixsite.com/ca-marketing">https://qasvus.wixsite.com/ca-marketing</a> in the browser	Enter 2	user can pick 2 white items product 12	user can pick 2 white items product 12	Pass
2. Go to the top "Shop"	color: black			
3. Pick "product 1"				
4. Pick white color				
5. Enter 2 (two)				

6.Click "Add to cart"				
1.Enter the <a href="https://qasvus.wixsite.com/ca-marketing">https://qasvus.wixsite.com/ca-marketing</a> in the browser	Enter 99998	user can pick 99998 white items product 12	user can pick 99998 white items product 12	Pass
2. Go to the top "Shop"	color: black			
3. Pick "product 1"				
4. Pick white color				
5. Enter 99998				
6.Click "Add to cart"				
1.Enter the <a href="https://qasvus.wixsite.com/ca-marketing">https://qasvus.wixsite.com/ca-marketing</a> in the browser	Enter 99999	user can pick 99999 white items product 12	user can pick 99999 white items product 12	Pass
2. Go to the top "Shop"	color: black			
3. Pick "product 1"				
4. Pick white color				
5. Enter 99999				
6.Click "Add to cart"				
1.Enter the <a href="https://qasvus.wixsite.com/ca-marketing">https://qasvus.wixsite.com/ca-marketing</a> in the browser	Enter 100000	Only 99999 left in stock	Only 99999 left in stock	Pass
2. Go to the top "Shop"	color: black			
3. Pick "product 1"				
4. Pick white color				
5. Enter 100000				
6.Click "Add to cart"				


Negative test cases



Positive test cases



Boundary test cases



TEST SUMMARY	
Total tests performed	13
Total positive tests	4
Total negative tests	3
Total boundary tests	6
Tests passed	11
Tests failed	2