

HR ANALYTICS DASHBOARD

Human Resources

Research & Development

Sales

OVERALL
EMPLOYEE

1470

ATTRITION

237

ATTRITION
RATE

16.1%

AVG AGE

37

AVG SALARY

6.5K

YEARS AT
COMPANY

7.0

AVG % of
Salary hike

15.2

AVG of Total
working years

11

Attrition by Gender

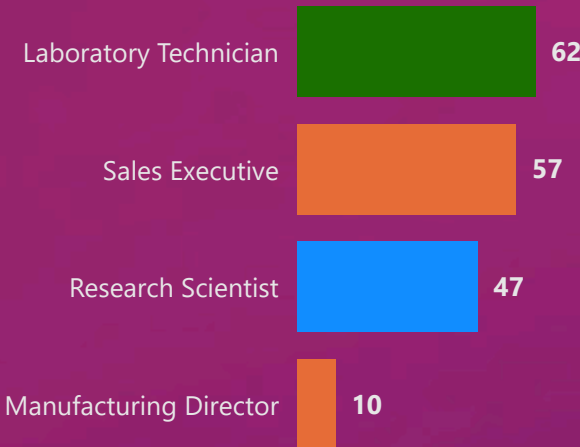
Male

882

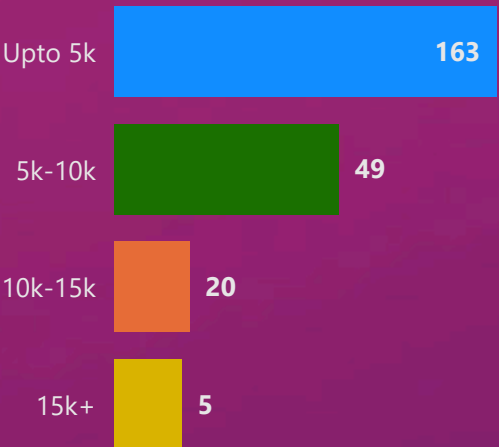
Female

588

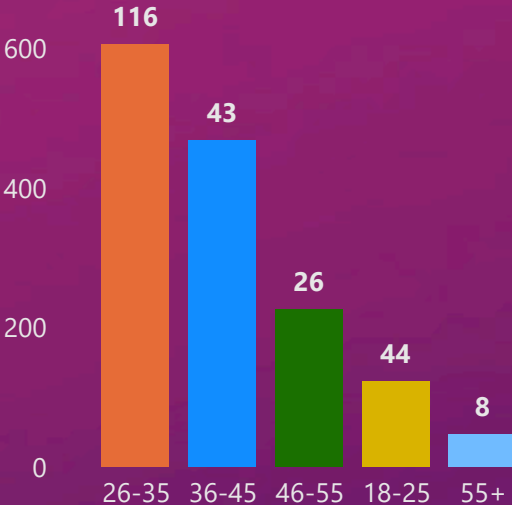
Attrition by Job Role



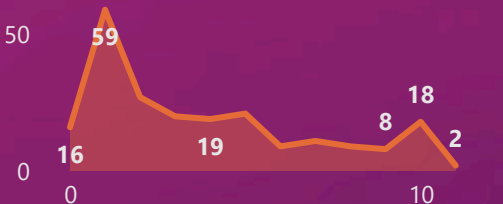
Attrition by Salary Slab



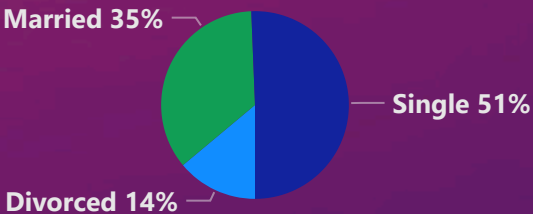
Attrition by Age



Attrition by Years at Company

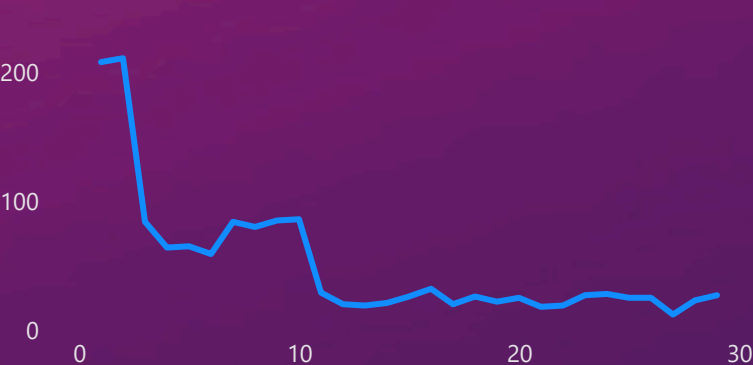


Attrition by MaritalStatus



JobRole	1	2	3	4	Total
Healthcare Representative	26	19	43	43	131
Human Resources	10	16	13	13	52
Laboratory Technician	56	48	75	80	259
Manager	21	21	27	33	102
Manufacturing Director	26	32	49	38	145
Research Director	15	16	27	22	80
Research Scientist	54	53	90	95	292
Sales Executive	69	54	91	112	326
Sales Representative	12	21	27	23	83
Total	289	280	442	459	1470

Attrition by DistanceFromHome



Attrition by Education

