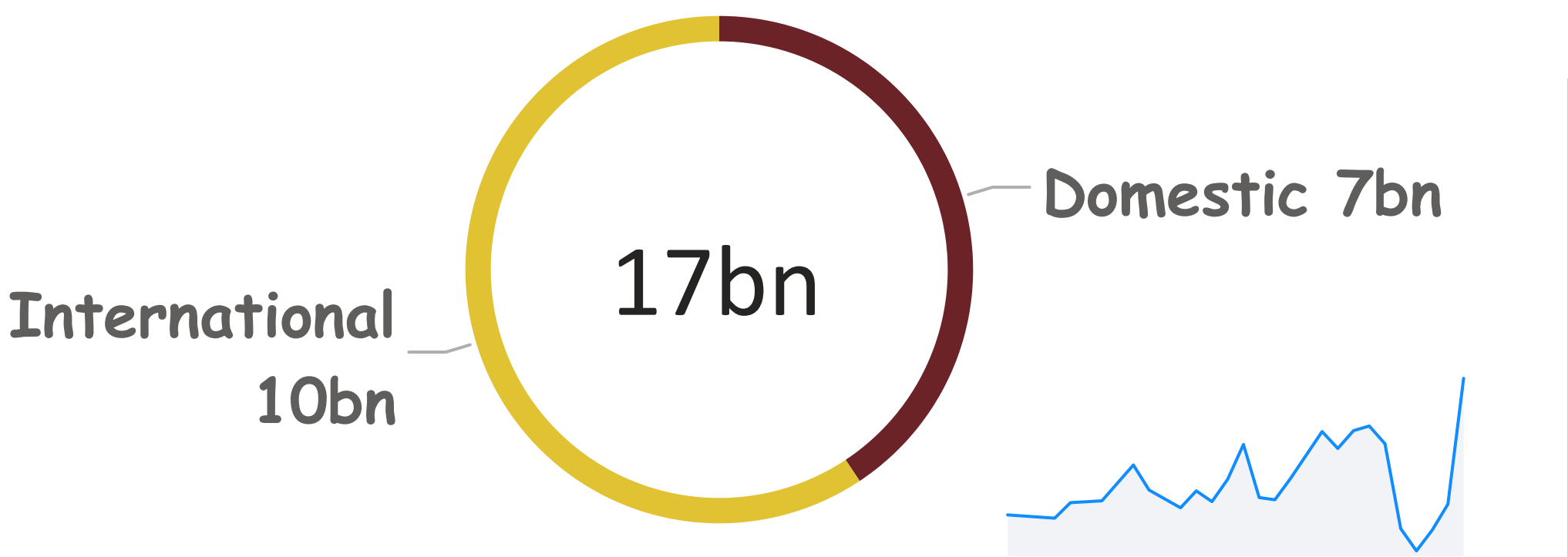


Box - Office Earnings



Box - Office ROI
292%



Academy Awards

Animated Feature	11
Original Score	2
Original Song	3
Sound Editing	1

Ratings

IMDB	7.54
Metacritic	78.14
Rotten Tomatoes	88.36

Revenue

Return on investment

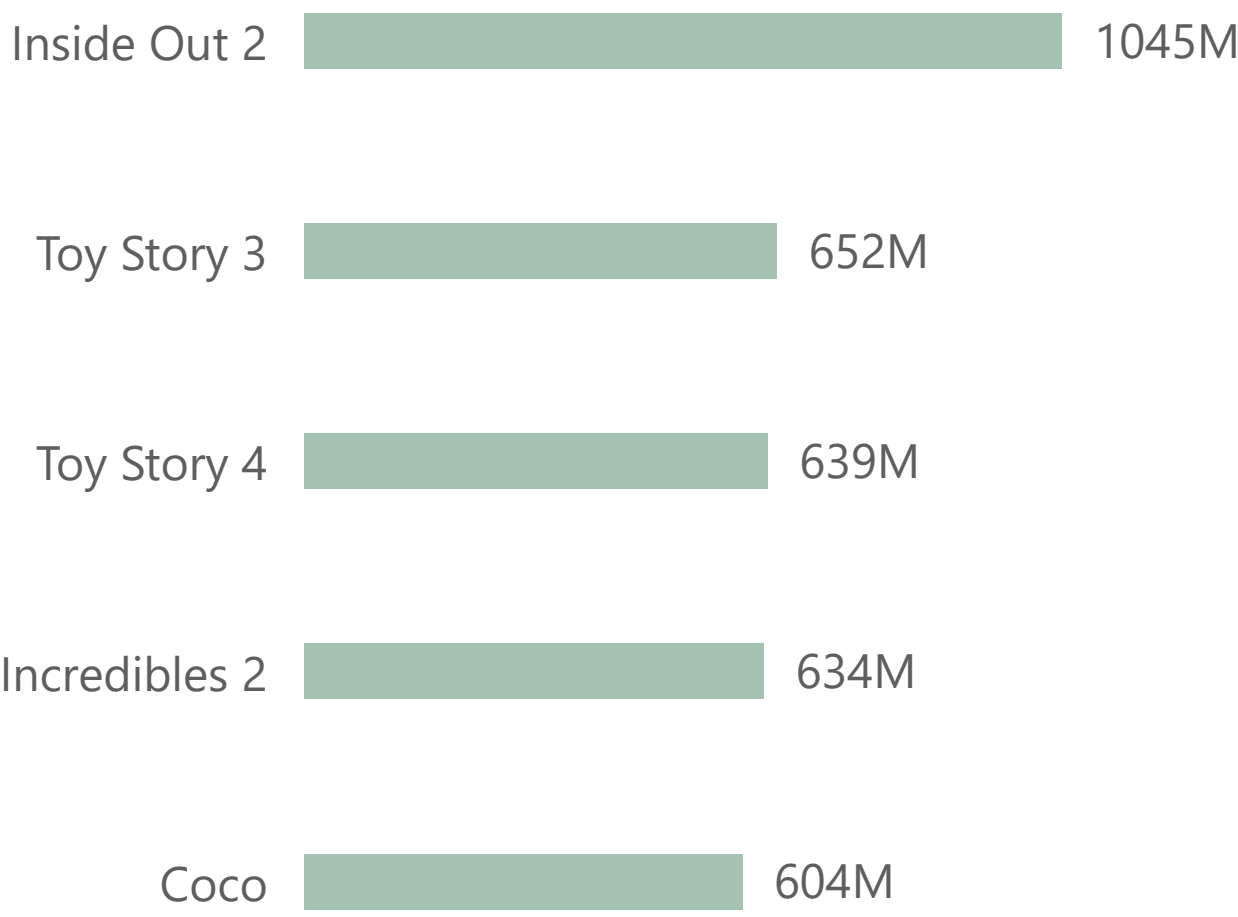
Revenue type

Worldwide

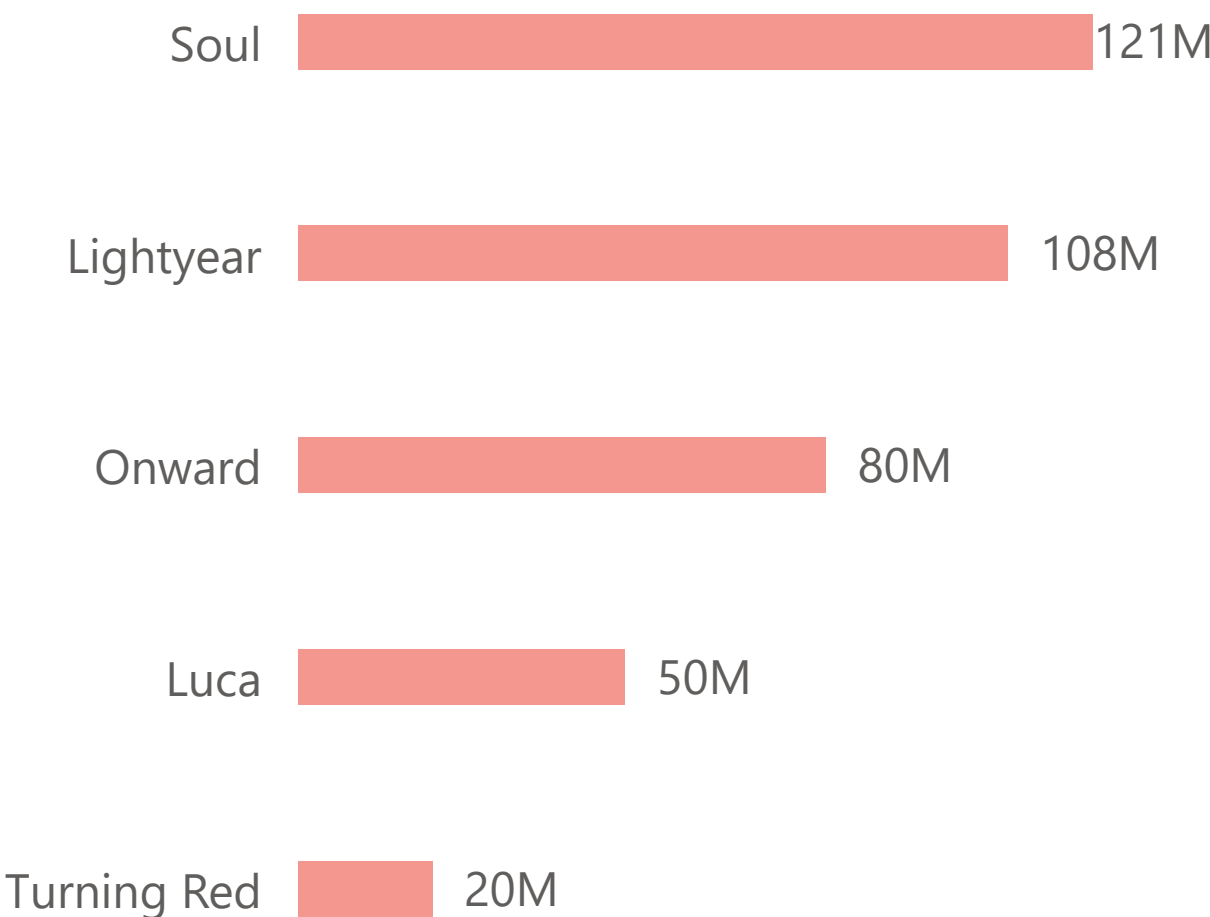
International

Domestic

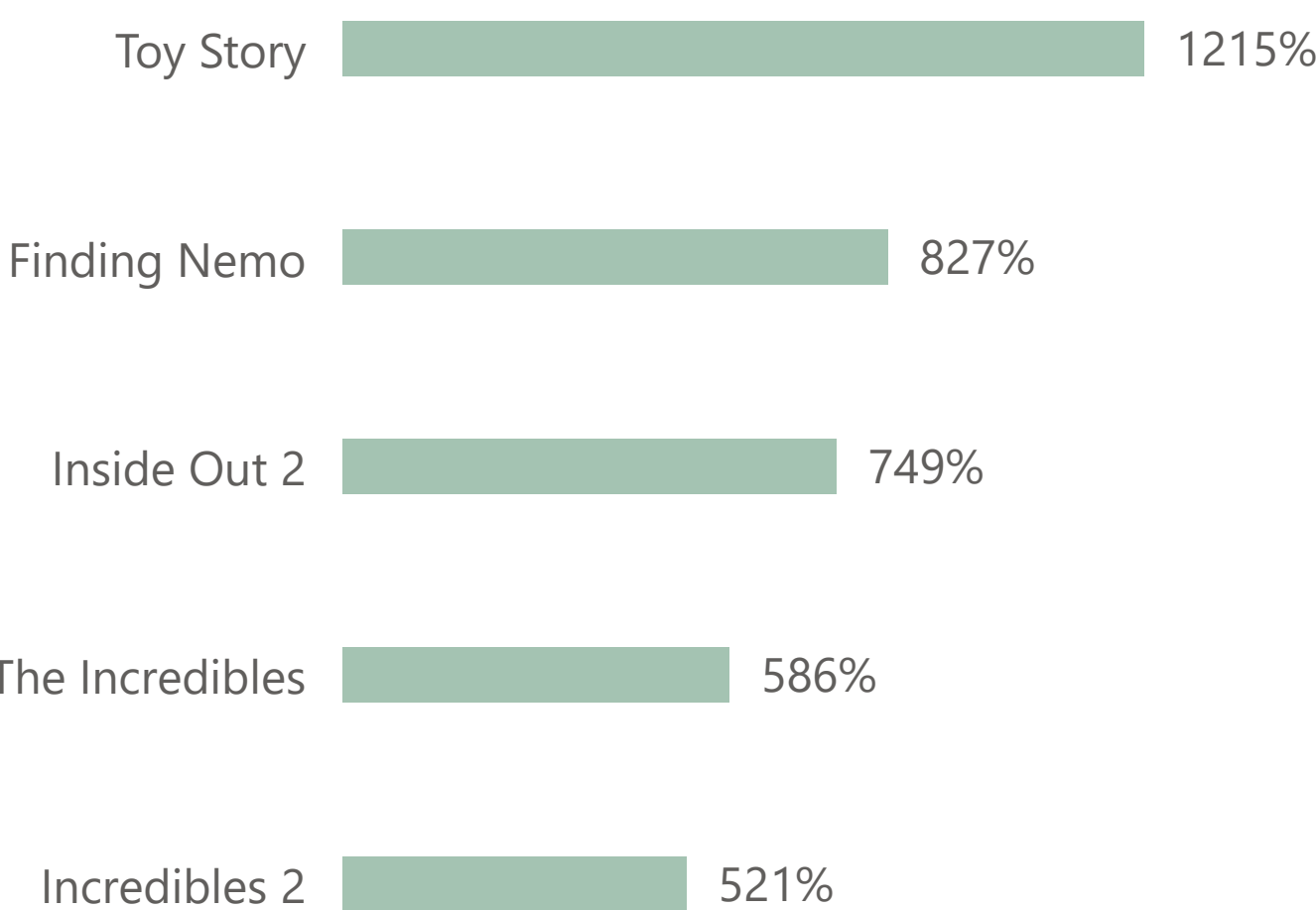
Top 5



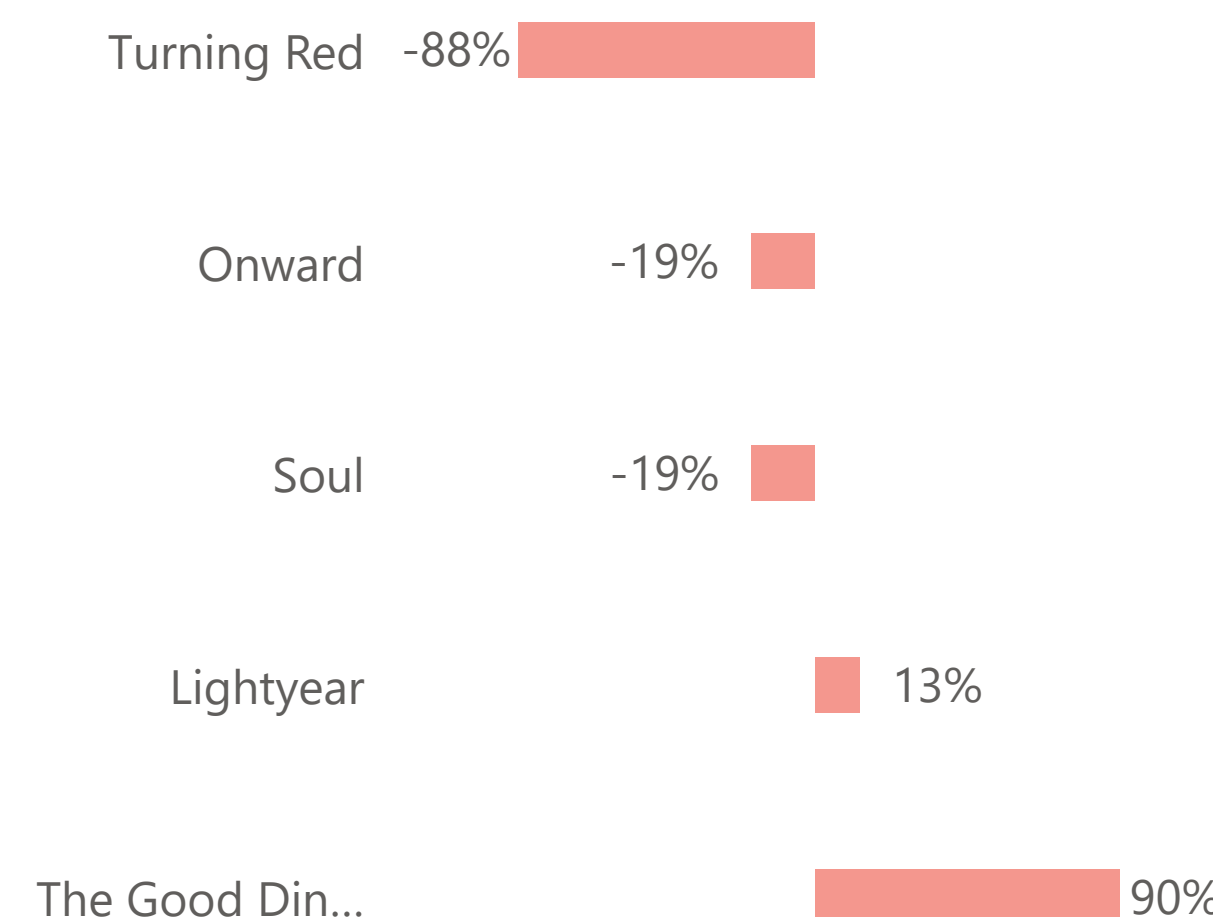
Bottom 5



Top 5



Bottom 5



Public Rating

Academy Award won

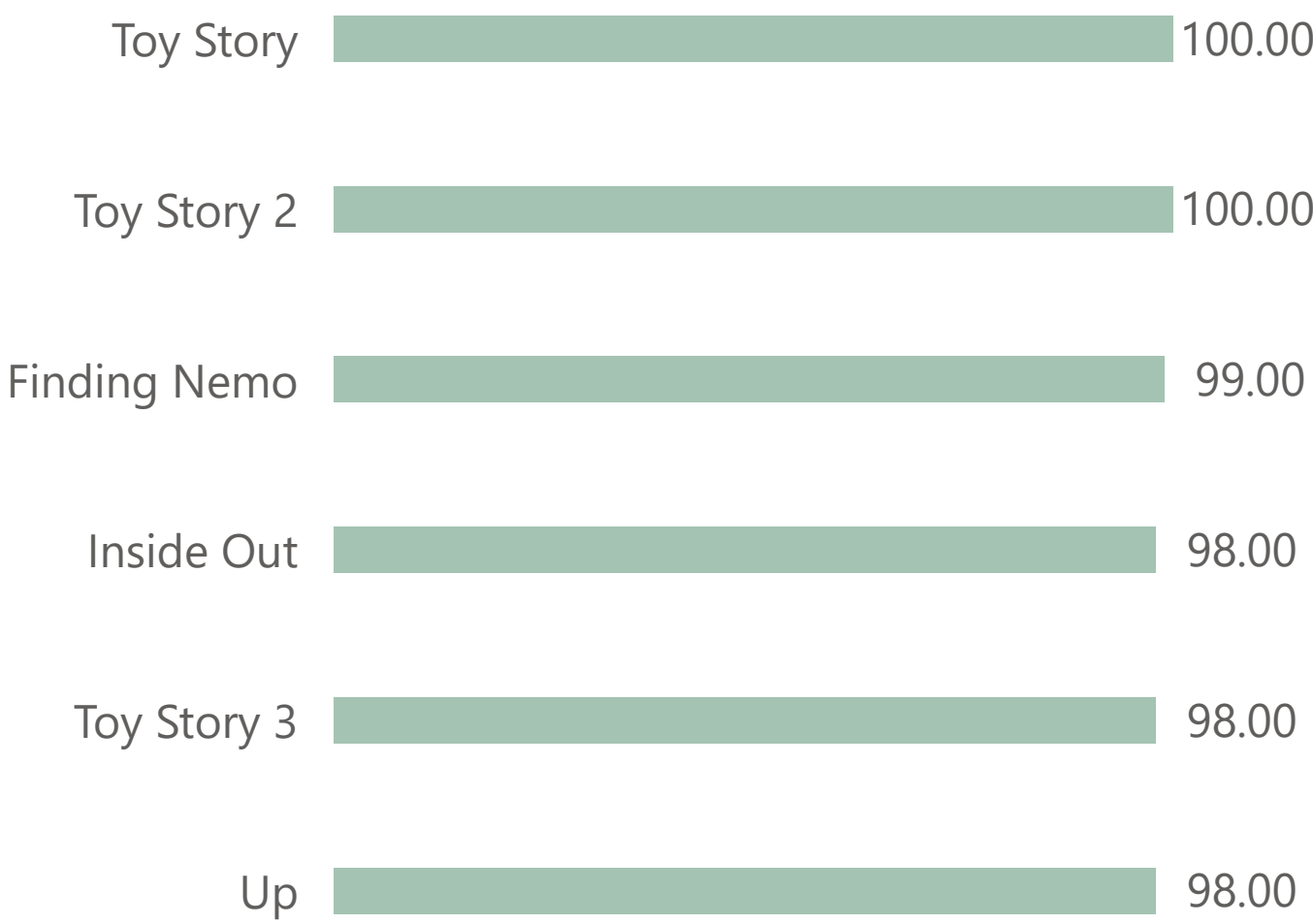
Rating Agency

IMDB

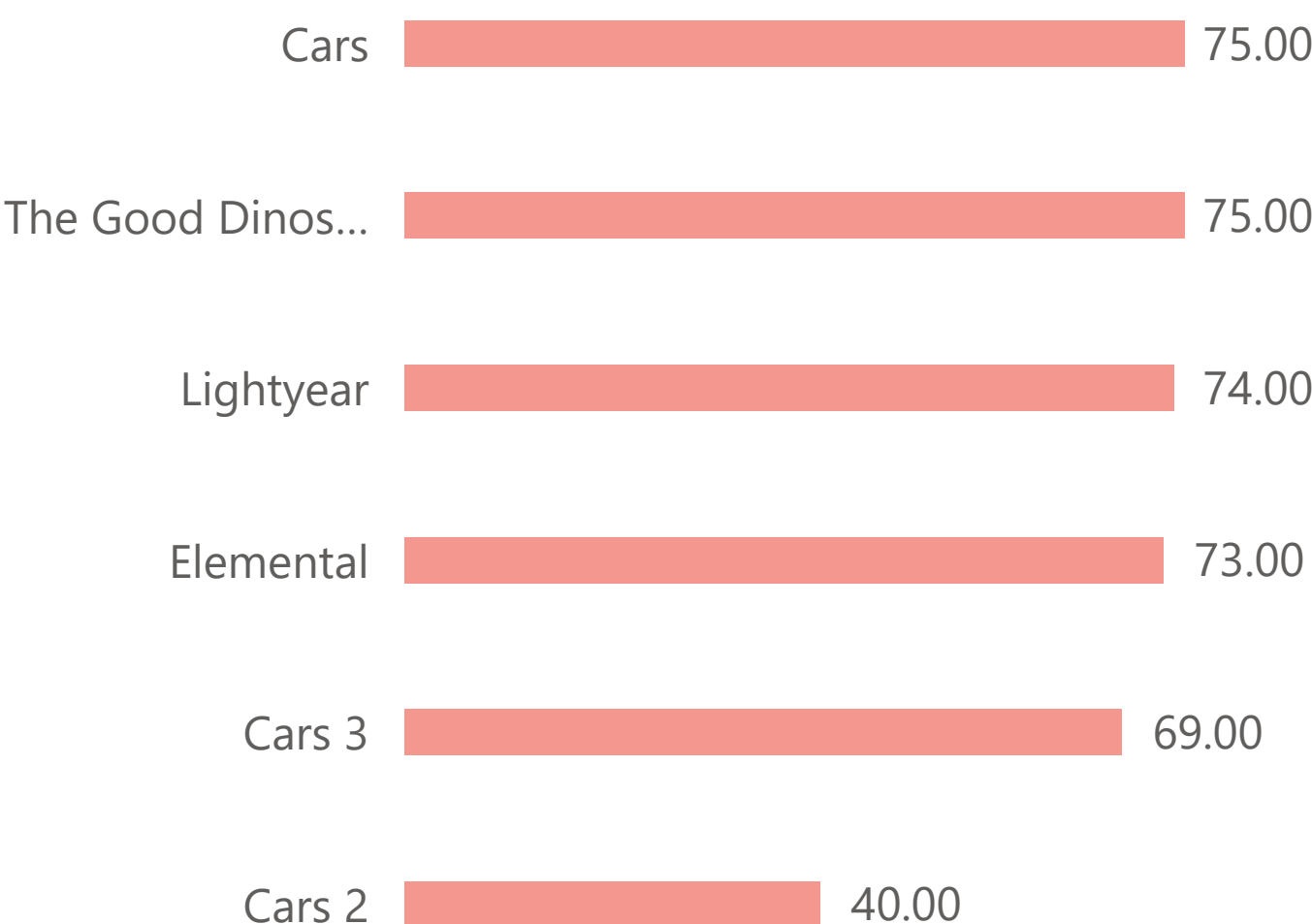
Metacritic

Rotten Tomatoes

Top 5



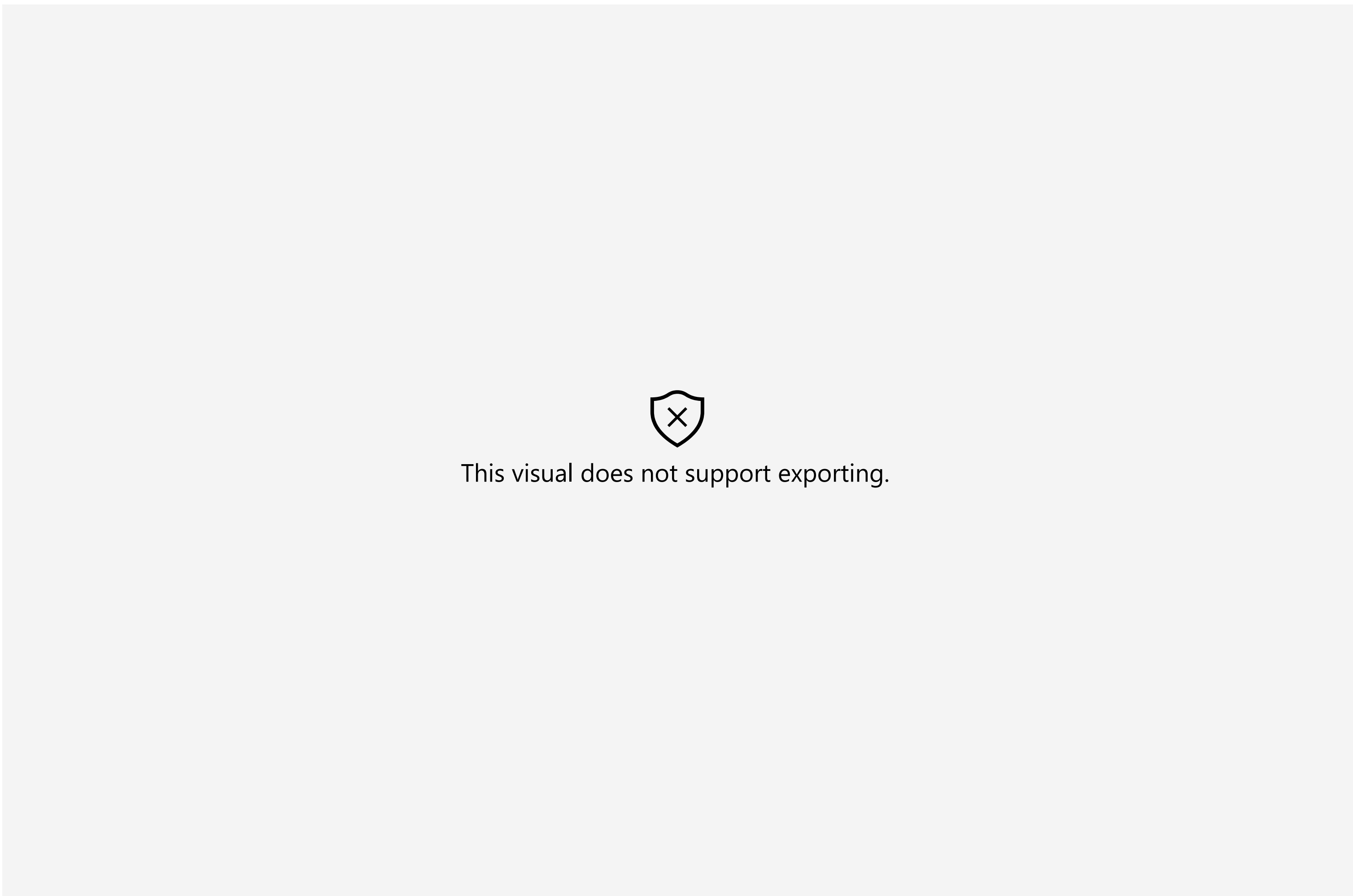
Bottom 5



film	Animated Feature	Original Score	Original Song	Sound Editing
Brave	1			
Coco	1		1	
Finding Nemo	1			
Inside Out	1			
Monsters, Inc.			1	
Ratatouille	1			
Soul	1	1		
The Incredibles	1			1
Toy Story 3	1		1	
Toy Story 4	1			
Up	1	1		
WALL-E	1			

A Bug's Life

A Bug's Life



A misfit ant, looking for "warriors" to save his colony from greedy grasshoppers, recruits a group of bugs that turn out to be an inept circus troupe.

Release Date -	1998-11-25	Co-director	Andrew Stanton
		Director	John Lasseter
Run time (Days) -	95	Musician	Randy Newman
		Producer	Darla K. Anderson
Film Rating -	G	Screenwriter	Andrew Stanton
		Storywriter	Andrew Stanton

Ratings and award

Adapted Screenplay	Ineligible
Animated Feature	Award not yet introduced
Original Score	Nominated



7.20



92



78



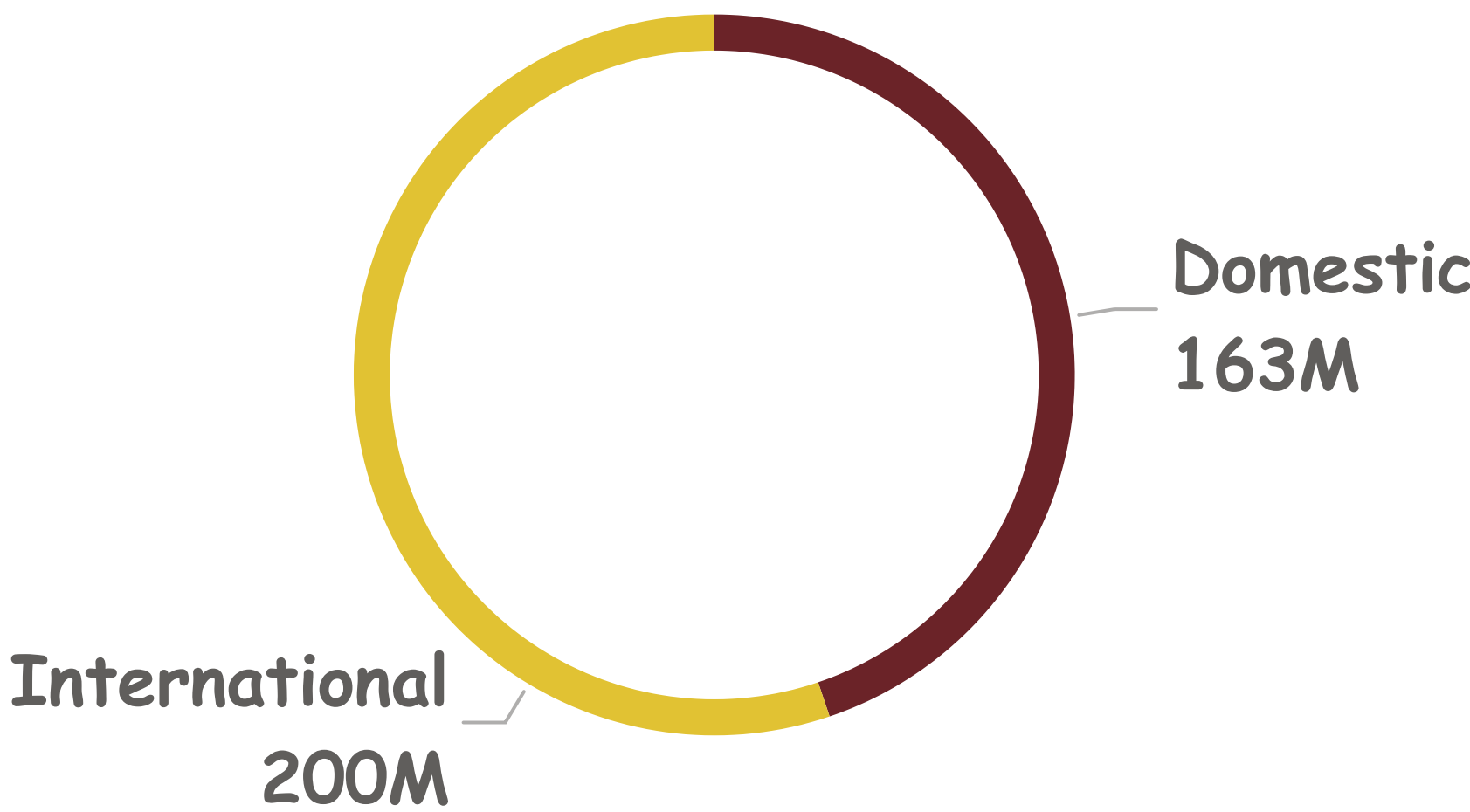
A



Public Response



363M



Budget -	120M
Net Revenue -	243M
ROI -	203%

Box - Office

Worldwide

17bn



International

10bn



Domestic

7bn



Total Budget

4bn



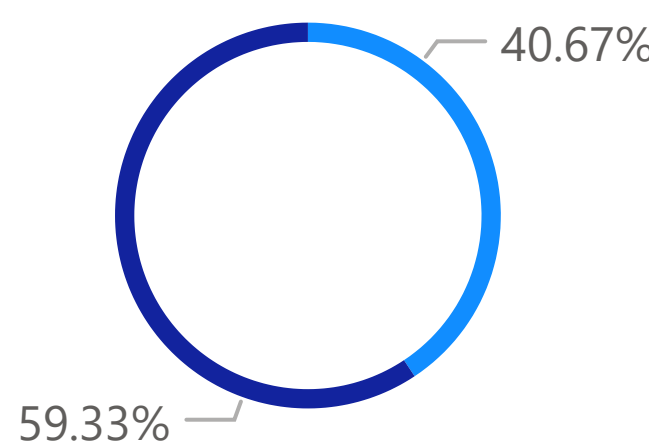
Net Revenue

13bn




Box - Office ROI

292%



film	Total Revenue	Domestic	International	Budget	Net revenue	ROI
Inside Out 2	1698M	653M	1045M	200M	1498M	749%
Incredibles 2	1243M	609M	634M	200M	1043M	521%
Toy Story 4	1073M	434M	639M	200M	873M	437%
Toy Story 3	1067M	415M	652M	200M	867M	433%
Finding Dory	1029M	486M	542M	200M	829M	414%
Finding Nemo	871M	340M	531M	94M	777M	827%
Inside Out	858M	356M	501M	175M	683M	390%
Coco	815M	210M	604M	175M	640M	366%
Up	735M	293M	442M	175M	560M	320%
Monsters University	744M	268M	475M	200M	544M	272%
The Incredibles	631M	261M	370M	92M	539M	586%
Ratatouille	624M	206M	417M	150M	474M	316%
Toy Story 2	511M	246M	266M	90M	421M	468%
Monsters, Inc.	529M	256M	273M	115M	414M	360%
Toy Story	394M	223M	171M	30M	364M	1215%
Cars 2	560M	191M	368M	200M	360M	180%
Brave	539M	237M	302M	185M	354M	191%
Cars	462M	244M	218M	120M	342M	285%
WALL-E	521M	224M	298M	180M	341M	190%
Elemental	496M	154M	342M	200M	296M	148%
A Bug's Life	363M	163M	200M	120M	243M	203%
Cars 3	384M	153M	231M	175M	209M	119%
The Good Dinosaur	332M	123M	209M	175M	157M	90%
Luca	51M	1M	50M	0M	51M	
Lightyear	226M	118M	108M	200M	26M	13%
Soul	122M	1M	121M	150M	-28M	-19%
Onward	142M	62M	80M	175M	-33M	-19%
Turning Red	22M	1M	20M	175M	-153M	-88%

Budget vs Revenue



Key Insight

Highest

Box -office

Inside Out 2

Budget

Cars 2

ROI

Toy Story

Revenue

Inside Out 2

Lowest

Box -office

Turning Red

Budget

Luca

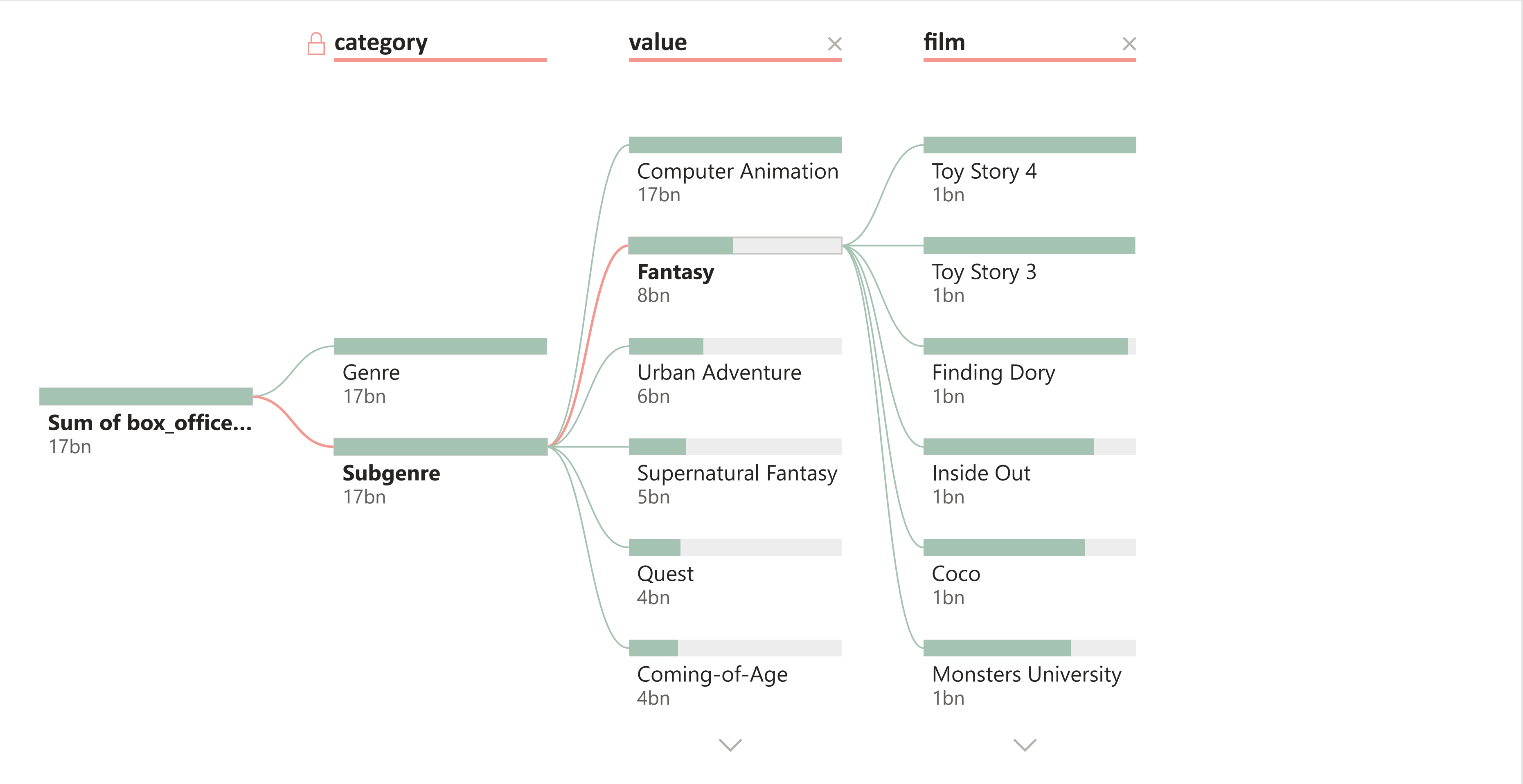
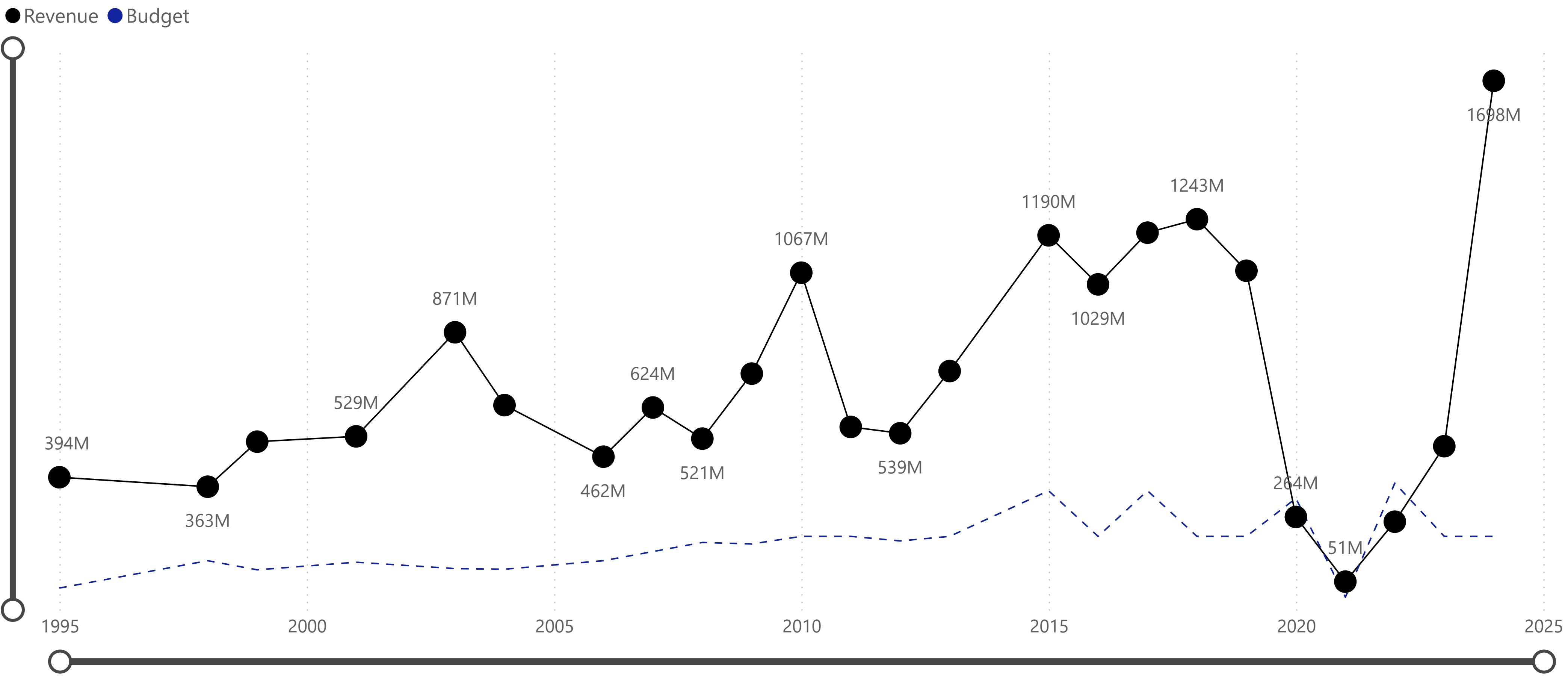
ROI

Turning Red

Revenue

Turning Red

yearly revenue and budget



Awards and Rating

Total Films

28



award Won

17



40



1



7.54



88.36



Metacritic

78.14



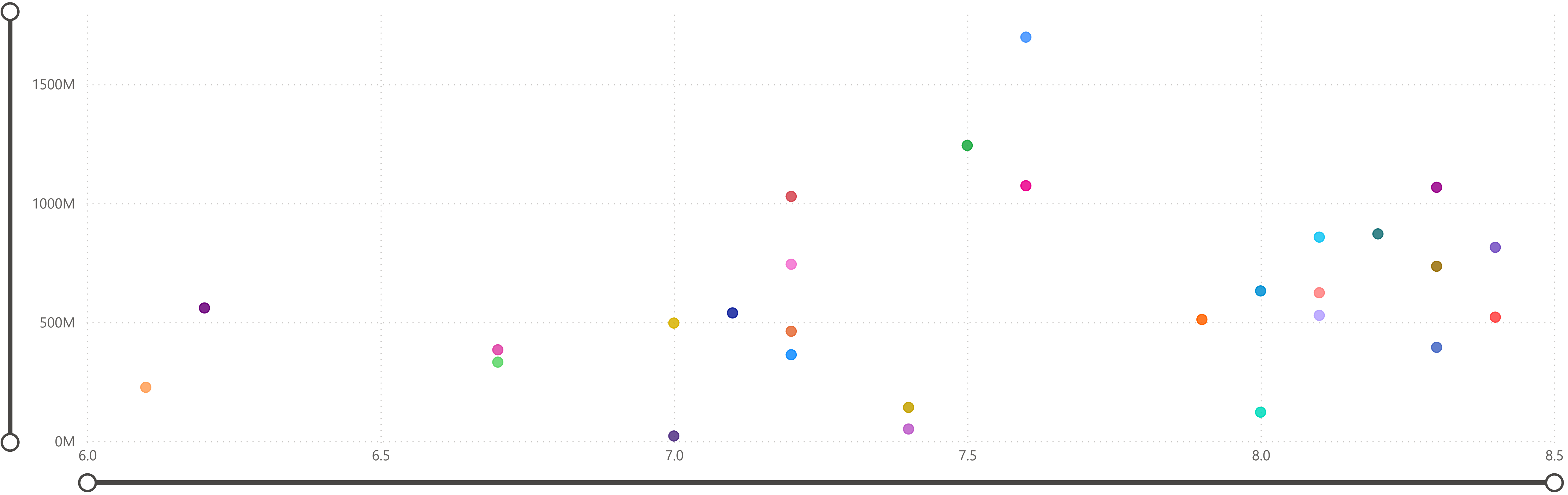
CinemaScore®

A

film	Adapted Screenplay		Animated Feature		Best Picture		Original Score		Original Screenplay		Original Song		Other	Sound Editing		Sound Mixing		
	status	imdb	status	imdb	status	imdb	status	imdb	status	imdb	status	imdb	status	imdb	status	imdb	status	imdb
A Bug's Life	Ineligible	7.20	Award not yet introduced	7.20			Nominated	7.20										
Brave	Ineligible	7.10	Won	7.10														
Cars	Ineligible	7.20	Nominated	7.20							Nominated	7.20						
Cars 2									Ineligible	6.20								
Cars 3									Ineligible	6.70								
Coco	Ineligible	8.40	Won	8.40							Won	8.40						
Elemental	Ineligible	7.00	Nominated	7.00														
Finding Dory									Ineligible	7.20								
Finding Nemo	Ineligible	8.20	Won	8.20			Nominated	8.20	Nominated	8.20			Nominated	8.20				
Incredibles 2			Nominated	7.50					Ineligible	7.50								
Inside Out	Ineligible	8.10	Won	8.10					Nominated	8.10								
Inside Out 2			Nominated	7.60					Ineligible	7.60								
Lightyear									Ineligible	6.10								
Luca	Ineligible	7.40	Nominated	7.40														
Monsters University									Ineligible	7.20								
Monsters, Inc.	Ineligible	8.10	Nominated	8.10			Nominated	8.10			Won	8.10		Nominated	8.10			
Onward	Ineligible	7.40	Nominated	7.40														
Ratatouille	Ineligible	8.10	Won	8.10			Nominated	8.10	Nominated	8.10			Nominated	8.10	Nominated	8.10		

Revenue		Award		status
Inside Out 2	1698M		Adapted Screenplay	Ineligible
Inside Out 2	1698M		Adapted Screenplay	Nominated
Inside Out 2	1698M		Animated Feature	Award not yet introduced
Inside Out 2	1698M		Animated Feature	Nominated
Inside Out 2	1698M		Animated Feature	Won
Inside Out 2	1698M		Best Picture	Nominated
Inside Out 2	1698M		Original Score	Nominated
Inside Out 2	1698M		Original Score	Won
Inside Out 2	1698M		Original Screenplay	Ineligible
Inside Out 2	1698M		Original Screenplay	Nominated
Inside Out 2	1698M		Original Song	Nominated
Inside Out 2	1698M		Original Song	Won
Inside Out 2	1698M		Other	Won Special Achievement
Inside Out 2	1698M		Sound Editing	Nominated
Inside Out 2	1698M		Sound Editing	Won
Inside Out 2	1698M		Sound Mixing	Nominated
Incredibles 2	1243M		Adapted Screenplay	Ineligible
Incredibles 2	1243M		Adapted Screenplay	Nominated
Incredibles 2	1243M		Animated Feature	Award not yet introduced
Total	17043M		17042600936	

IMDB vs Revenue Analysis



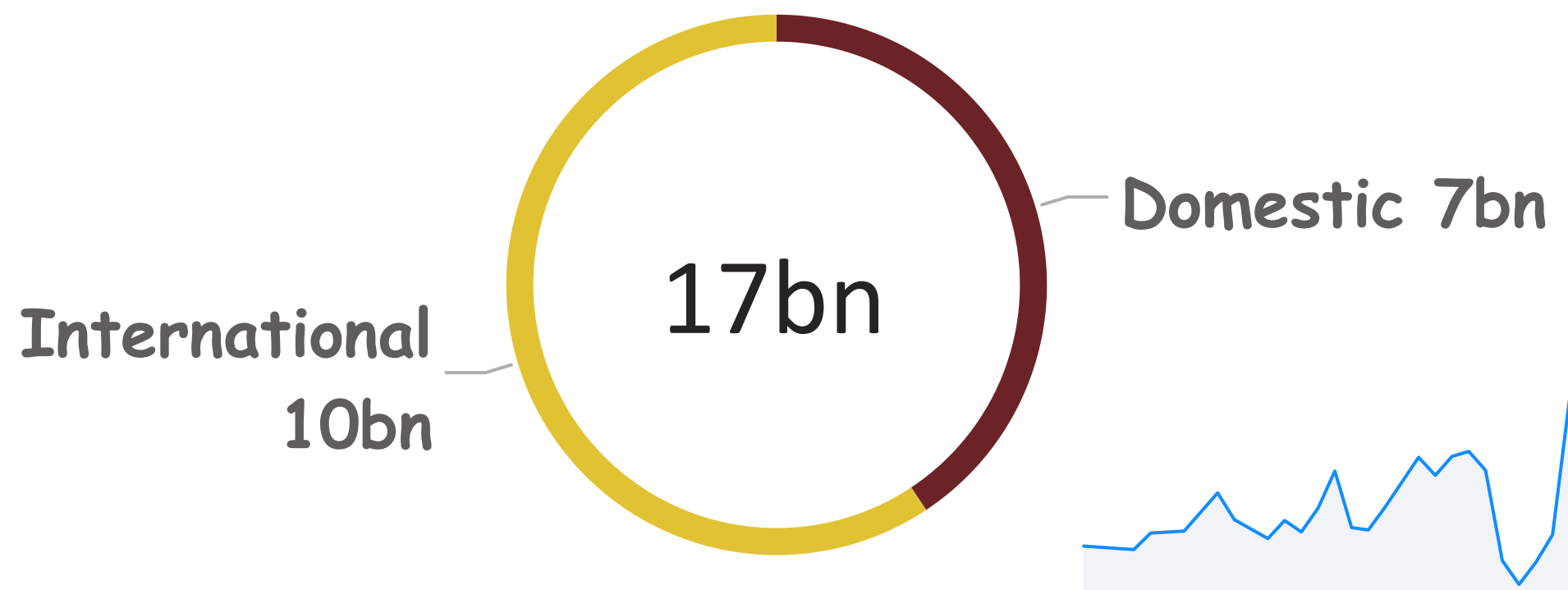
Revenue		imdb	Metacritic	Rotten Tomatoes
Inside Out 2	1698M	7.60	73	90
Incredibles 2	1243M	7.50	80	93
Toy Story 4	1073M	7.60	84	97
Toy Story 3	1067M	8.30	92	98
Finding Dory	1029M	7.20	77	94
Finding Nemo	871M	8.20	90	99
Inside Out	858M	8.10	94	98
Coco	815M	8.40	81	97
Monsters University	744M	7.20	65	80
Up	735M	8.30	88	98
The Incredibles	631M	8.00	90	97
Ratatouille	624M	8.10	96	96
Cars 2	560M	6.20	57	40
Brave	539M	7.10	69	79
Monsters, Inc.	529M	8.10	79	96
WALL-E	521M	8.40	95	95
Total	17043M	211.20	2188	2474

Box - Office Earnings

Academy Awards

Ratings

Role



Box - Office ROI
292%



Animated Feature

11

Original Score

2

Original Song

3

Sound Editing

1

IMDB

7.54

Metacritic

78.14

Rotten Tomatoes

88.36

Co-director

15

Director

29

Musician

31

Producer

33

value	film	Average Revenue	ROI
Teen Drama	1	1698M	749%
Road Trip	1	1073M	437%
Teen Comedy	2	860M	359%
Mystery	1	815M	366%
Urban Adventure	8	743M	428%
Globetrotting Adventure	1	735M	320%
Superhero	3	700M	327%
Quest	6	687M	377%
Sci-Fi	3	664M	243%
Coming-of-Age	6	650M	329%
Sea Adventure	3	650M	564%
Supernatural Fantasy	7	647M	360%
Animal Adventure	5	644M	336%
Computer Animation	28	609M	292%
Fantasy	14	595M	305%
Crime	1	560M	180%
Spy	1	560M	180%
Teen Adventure	1	539M	191%
Buddy Comedy	4	532M	414%
Adventure Epic	1	521M	190%
Artificial Intelligence	1	521M	190%
Dystopian Sci-Fi	1	521M	190%
Romance	1	496M	148%
Car Action	2	472M	152%
Motorsport	3	469M	184%
Sport	3	469M	184%
Space Sci-Fi	2	374M	97%
Sword & Sorcery	2	340M	89%
Dinosaur Adventure	1	332M	90%
Music	3	319M	92%
Fairy Tale	2	295M	219%
Time Travel	1	226M	13%
Fantasy Epic	1	142M	-19%

name	Co-director	Director	Musician	Producer	Screenwriter	Storywriter
Andrew Stanton	1	3			8	8
Pete Docter		4			3	7
John Lasseter		5			1	7
Mark Andrews	1	2	1	1	4	1
Brad Bird		3			3	3
Randy Newman			9			
Jesse Andrews		1	1	1	2	3
Michael Giacchino			8			
Lee Unkrich	3	2				2
Bob Peterson	1				3	2
Dan Scanlon		2			2	2
Darla K. Anderson				5		
Joe Ranft	1				1	3
Meg LeFauve					3	2
Angus MacLane	1	1			1	1
Jason Headley					2	2
Peter Sohn		2				2
Thomas Newman			4			
Adrian Molina	1				1	1
Brad Lewis	1			1		1
Dan Gerson					2	1
Denise Ream				3		
Domee Shi		1			1	1
Jonas Rivera				3		
Josh Cooley		1			1	1
Kelsey Mann		1				2
Kemp Powers	1				1	1
Matthew Aldrich					1	2
Ash Brannon	1					1
Ben Queen					1	1
Brenda Hsueh					1	1
Brian Fee		1				1
Dan Fogelman					1	1
Jan Pinkava	1					1
Jeff Danna			2			
John Hoberg					1	1
John Walker				2		

Role

All

name	Box_world	Count of film	ROI
Andrew Stanton	6359M	20	417%
Michael Giacchino	5692M	8	316%
Randy Newman	5528M	9	342%
John Lasseter	4431M	13	362%
Lee Unkrich	3793M	7	463%
Pete Docter	3670M	14	301%
Darla K. Anderson	3236M	5	343%
Thomas Newman	2917M	4	333%
Meg LeFauve	2888M	5	425%
Mark Nielsen	2771M	2	593%
Jonas Rivera	2666M	3	385%
Brad Bird	2498M	9	465%
Bob Peterson	2322M	6	275%
Kelsey Mann	2030M	3	441%
Josh Cooley	1931M	3	415%
John Walker	1874M	2	542%
Andrea Datzman	1698M	1	749%
Dave Holstein	1698M	1	749%
Denise Ream	1389M	3	141%
Dan Gerson	1272M	3	304%
Angus MacLane	1255M	4	214%
Nicole Paradis Grindle	1243M	1	521%
Joe Ranft	1220M	5	352%
Brad Lewis	1184M	3	238%
Martin Hynes	1073M	1	437%
Rashida Jones	1073M	1	437%
Stephany Folsom	1073M	2	437%
Valerie LaPointe	1073M	1	437%
Will McCormack	1073M	1	437%
Michael Arndt	1067M	1	433%
Lindsey Collins	1050M	2	180%
Total	17043M	260	292%