
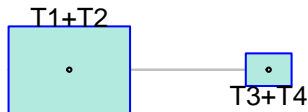


Nomogram

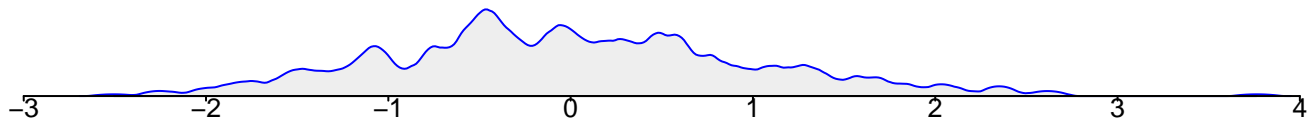
Points



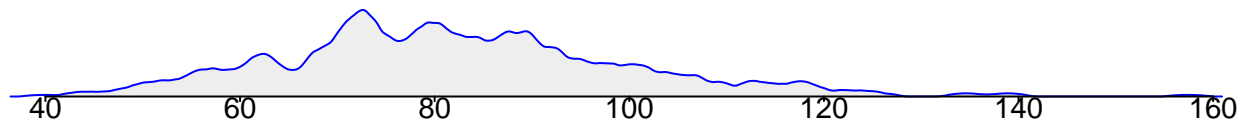
pathologic_T**




RiskScore***




Total points




Pr(time < 5)




Pr(time < 4)



Pr(time < 3)



Pr(time < 2)



Pr(time < 1)

