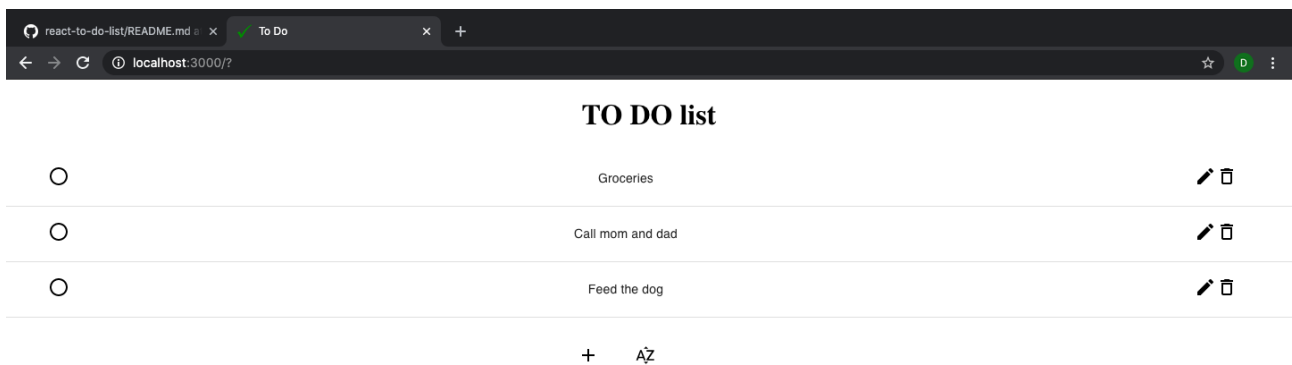


To do list React app

Running commands

```
git clone https://github.com/doinamihailov/react-to-do-list.git
cd react-to-do-list
npm install
npm start
```

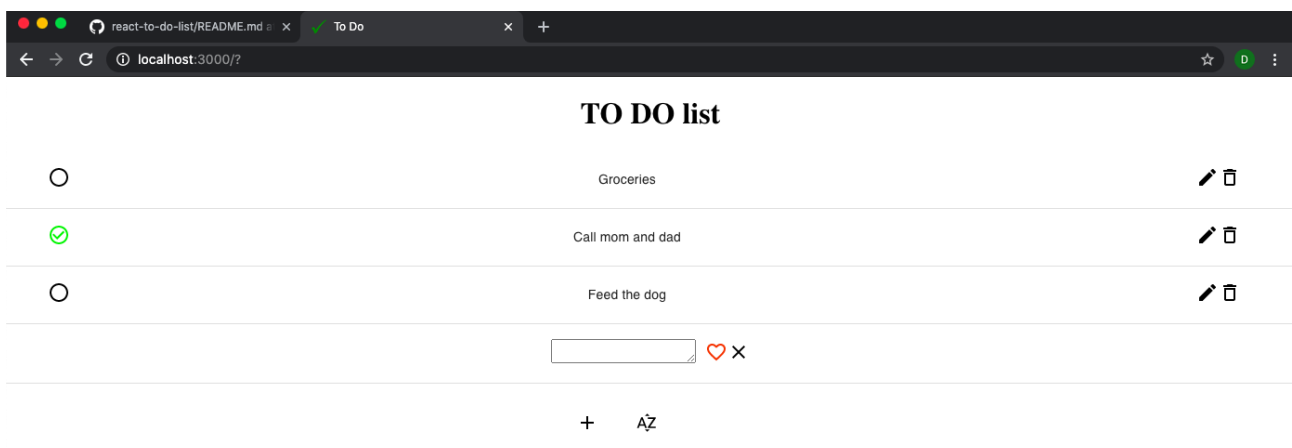
The main look



The app shows a list with tasks. Once a task is completed, the user can check it by clicking on the check icon, and uncheck it after, also by clicking on the icon.



By clicking on the 'add' icon + , an input text will pop, in order for the user to add a new task to the list.



The user will input the task and he can save or cancel the action.

Feed the dog

Clean the bathroom

♥

×

+

AZ

By clicking the 'Save' button the task will be saved in the list. By clicking the 'Cancel'



button, the action will be canceled.

TO DO list

☐

Groceries

✎

🗑

☒

Call mom and dad

✎

🗑

☐

Feed the dog

✎

🗑

☐

Clean the bathroom

✎

🗑

+

AZ

For each task, we can do two separate things: edit and delete.



When clicking on the delete button, the task will be removed from the list.

The edit button will open an input box that will allow the user to modify the task.

TO DO list

☒

Call mom and dad

✎

🗑

☐

Feed the dog

♥

×

✎

🗑

☐

Clean the bathroom

✎









🗑



+

AZ

The input box is resizable. If the user drags the right down corner, he can make it bigger or smaller.







TO DO list



<input checked="" type="checkbox"/>	Call mom and dad	 
<input type="checkbox"/>	<div>Feed the dog</div> <div> </div>	 
<input type="checkbox"/>	Clean the bathroom	 

He can save the changes or cancel the action.

TO DO list


<input checked="" type="checkbox"/>	Call mom and dad	 
<input type="checkbox"/>	Feed the cat	 
<input type="checkbox"/>	Clean the bathroom	 

The 'Sort' button  helps the user to organize the information.

He can sort it in alphabetical order or in reverse alphabetical order.

Clean the bathroom



Sort A -> Z

Sort Z -> A