

# CRYPTO CURRENCY DASHBOARD

Total Revenue

42.3K

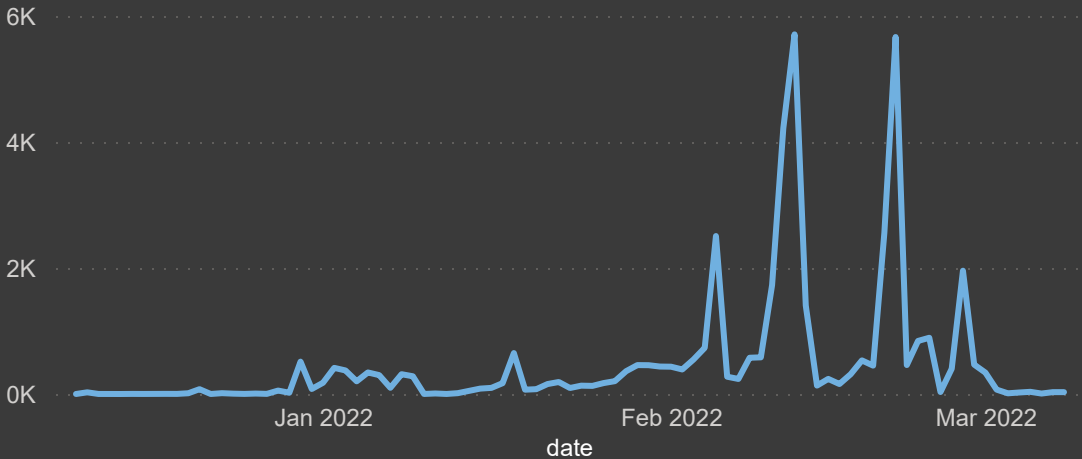
Total Volume

2M

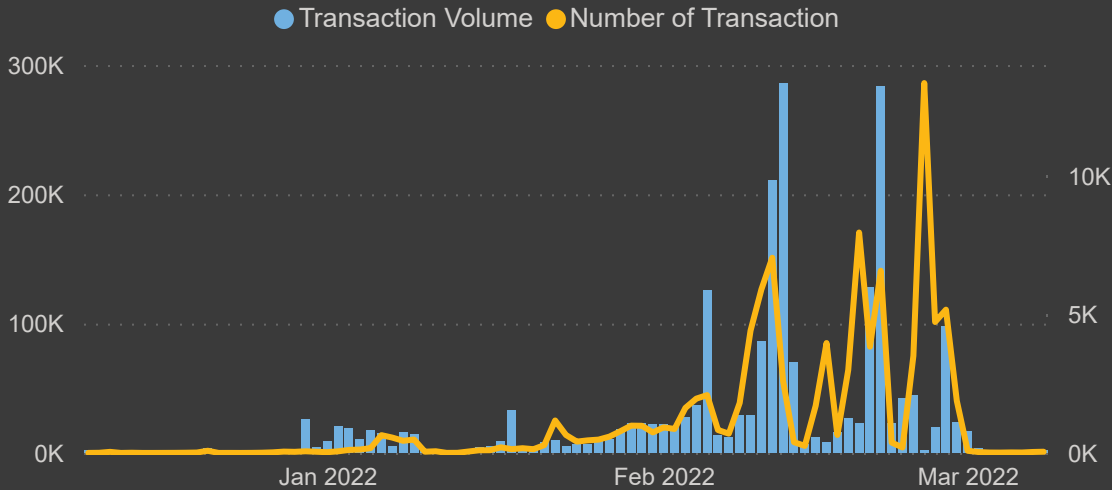
Total Transaction

100K

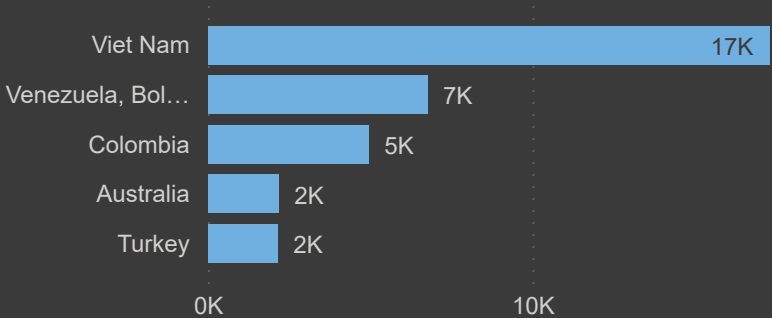
Revenue Increase by Day



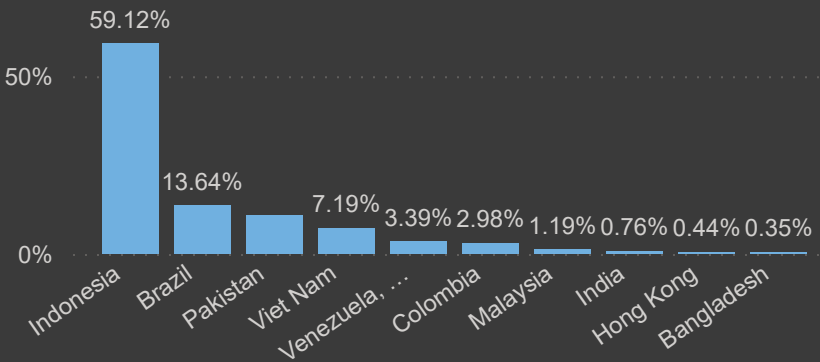
Number of Transactions and Transaction Volume



Top 5 Revenue by Country



% of Total Number of Transaction by Country




Select Country

- ☐ Algeria
- ☐ Australia
- ☐ Bahamas
- ☐ Bangladesh
- ☐ Belarus
- ☐ Brazil

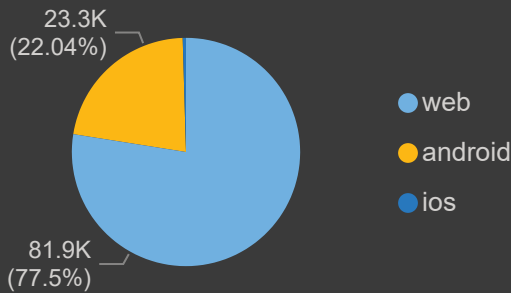
Select Date

10/12/2021

08/03/2022



Number of Transaction by Platform



Revenue by Token Swap

Revenue	Source Token	Dest Token
13,046.08	11	13
12,913.41	13	11
2,157.68	11	355
2,124.26	577	490
1,936.31	355	11
1,732.53	602	237
452.13	351	237
190.88	11	490
35,255.85		

Number of Transaction by Token Type

