

Sales Overview

Customer City

All

Sub Category

All

Product Category

All

Product Name

All

Year

2019

2022

2020

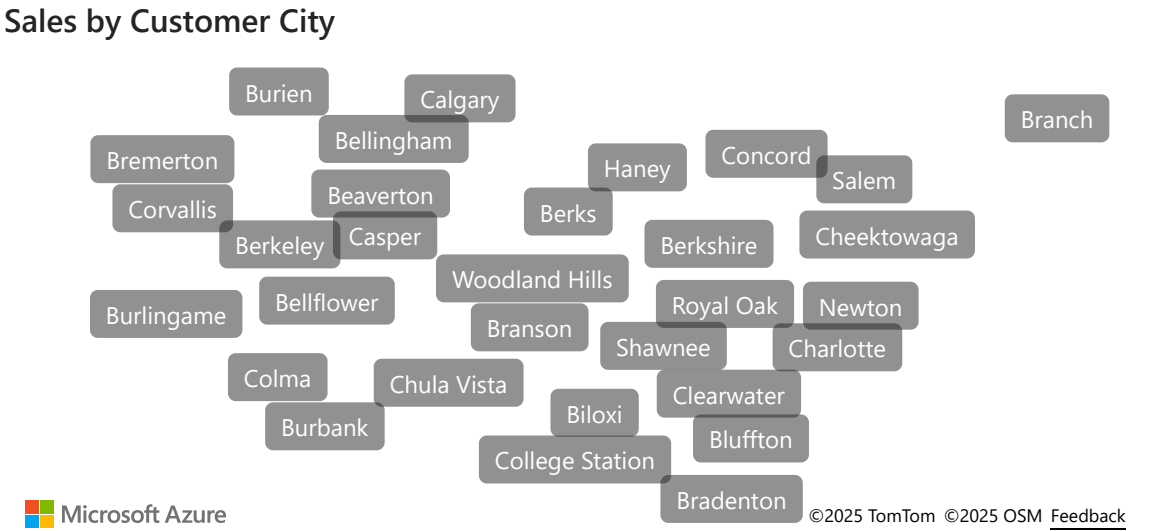
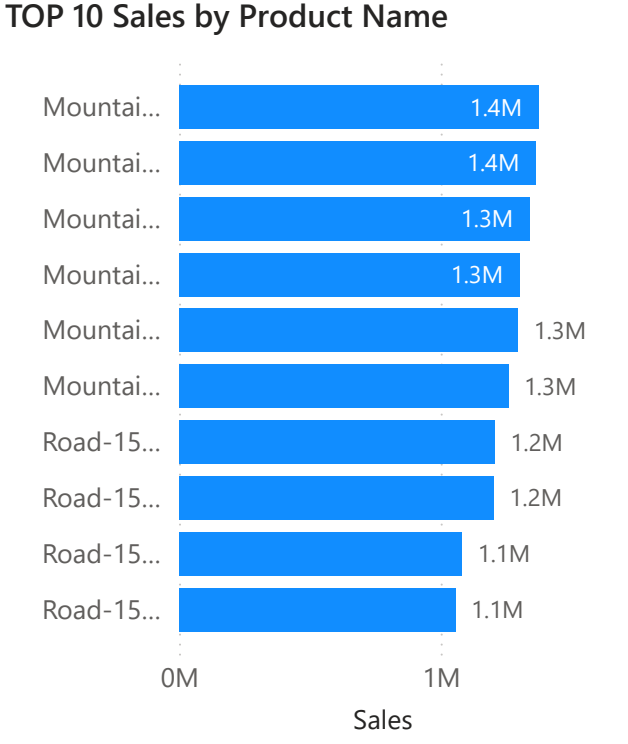
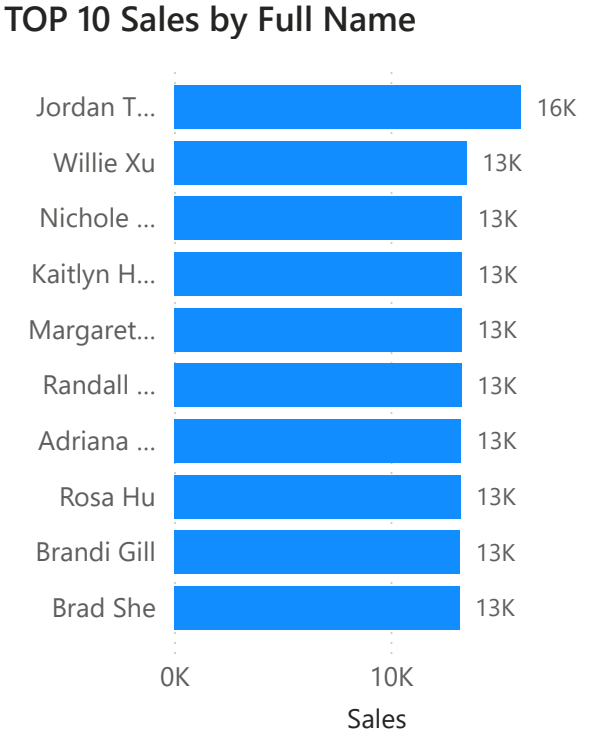
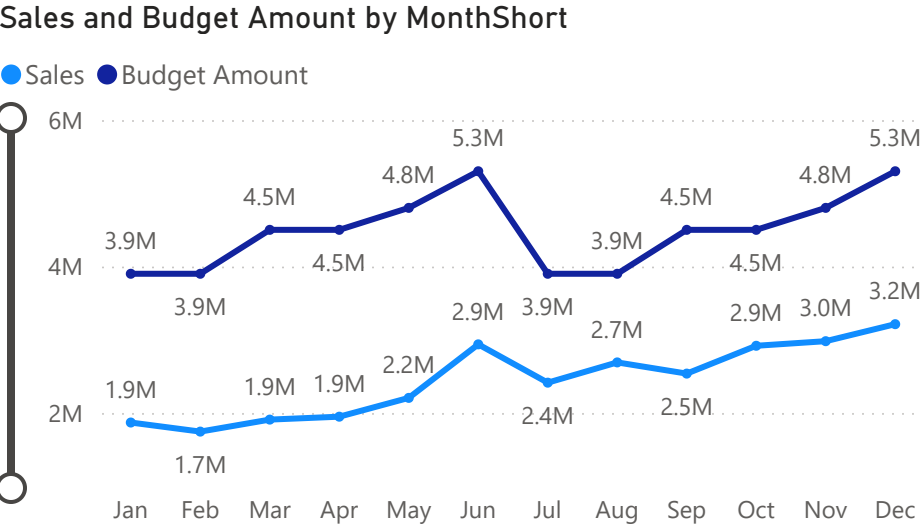
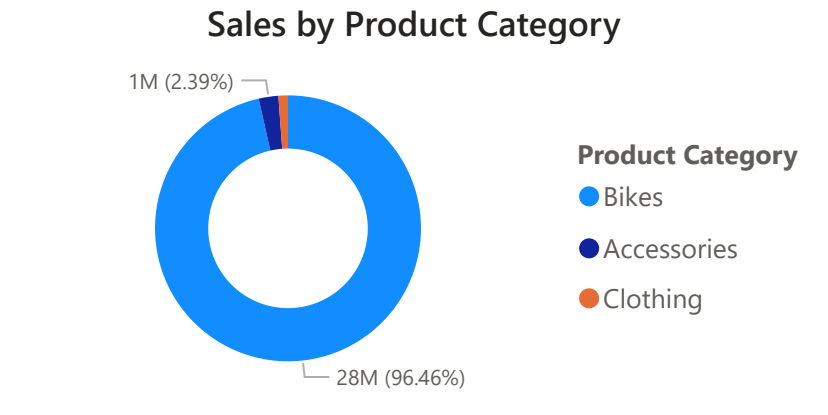
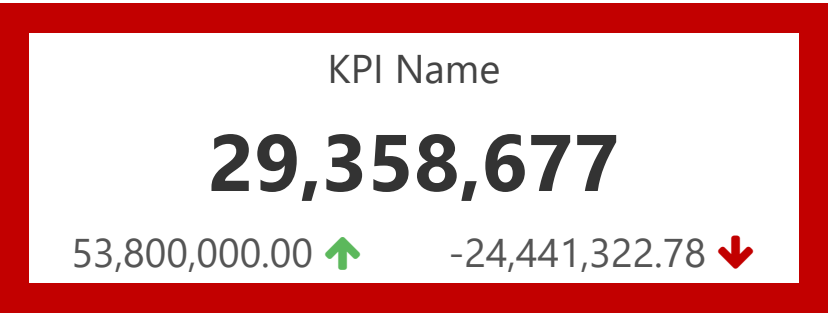
2023

2021

2024

Month

All



Customer Detail

Customer City

All

Year

All

Month

All

Product Category

All

Product Name

All

29,358,677

Sales

Sales by Sub Category

Sub Category

Road Bikes

Mountain Bikes

Touring Bikes

Tires and Tubes

Helmets

0M

10M

Sales

Budget Amount and Sales by MonthShort

Budget Amount

Sales

6M

4M

2M

Jan

Feb

Mar

Apr

May

Jun

Jul

Aug

Sep

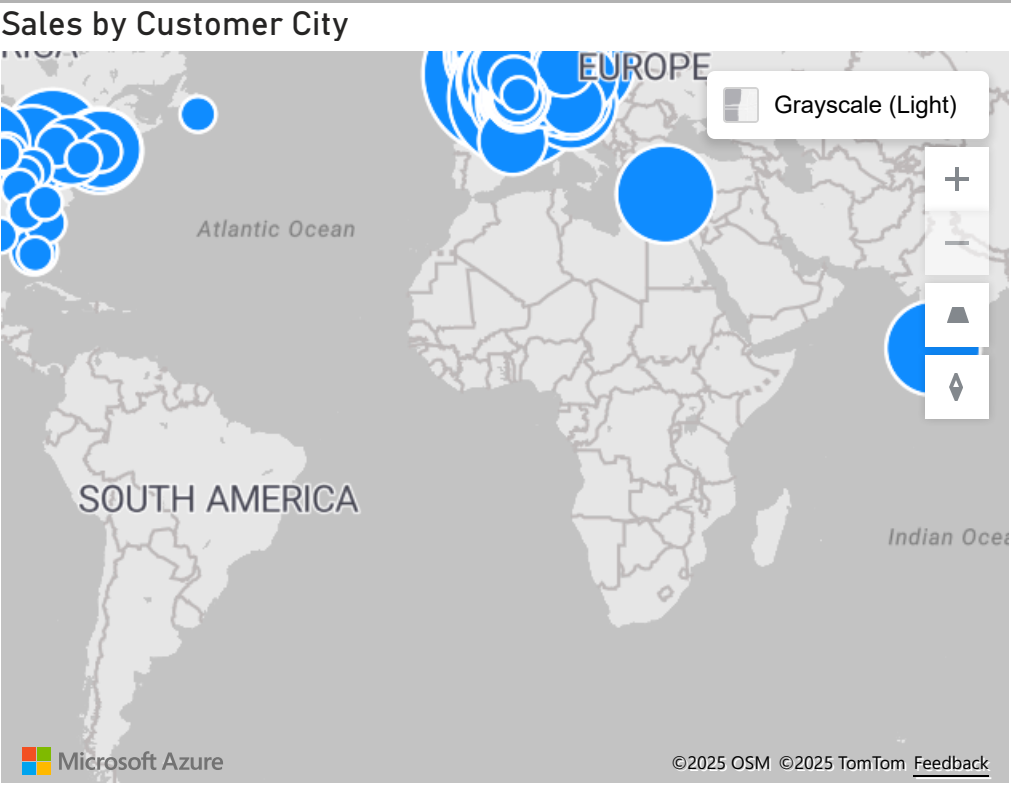
Oct

Nov

Dec

Budget Amount and Sales

MonthShort



Full Name	Jan	Feb	Mar	Apr	May	Jun	Jul	Aug	Sep	Oct	Nov	Dec	Total
Jordan Turner	2,377	2,443			2,355		540	2,433	540		5,311		15,999
Willie Xu			777	3,578		2,071	2,375			2,295	2,393		13,490
Nichole Nara	2,482			2,494	5,901						2,419		13,295
Kaitlyn Henderson	3,578	2,508		2,295						2,398		2,515	13,294
Margaret He	2,500			2,423	2,340	3,578					2,428		13,269
Randall Dominguez	4,864	3,578		2,355						2,469			13,266
Adriana Gonzalez	2,498		2,393		5,898					2,453			13,243
Rosa Hu			2,492		4,747	3,578					2,398		13,216
Brandi Gill	6,030		2,340							2,398		2,428	13,196
Brad She	2,443			2,423	5,923						2,384		13,173
Total	26,773	8,530	8,003	15,567	27,164	9,228	2,915	2,433	540	12,013	17,333	4,943	135,441

Product Detail

Product Category

All

Sub Category

All

Product Name

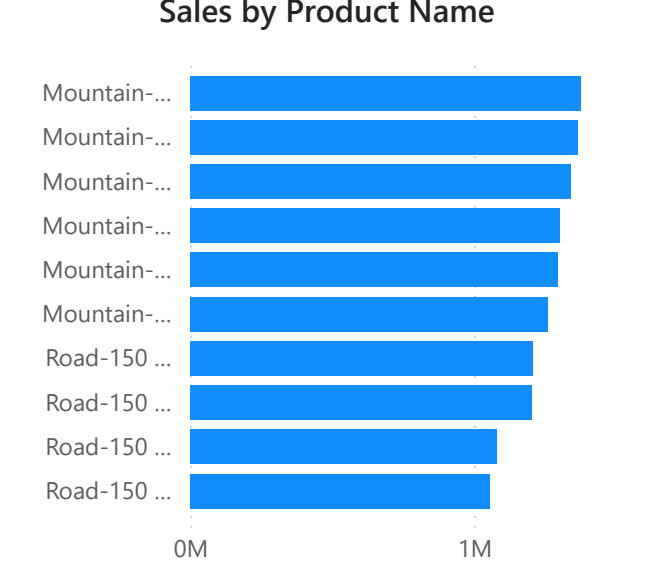
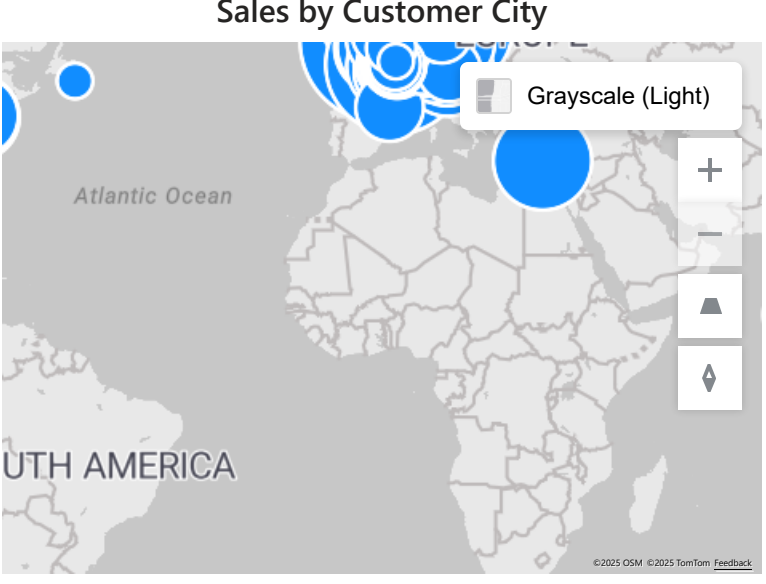
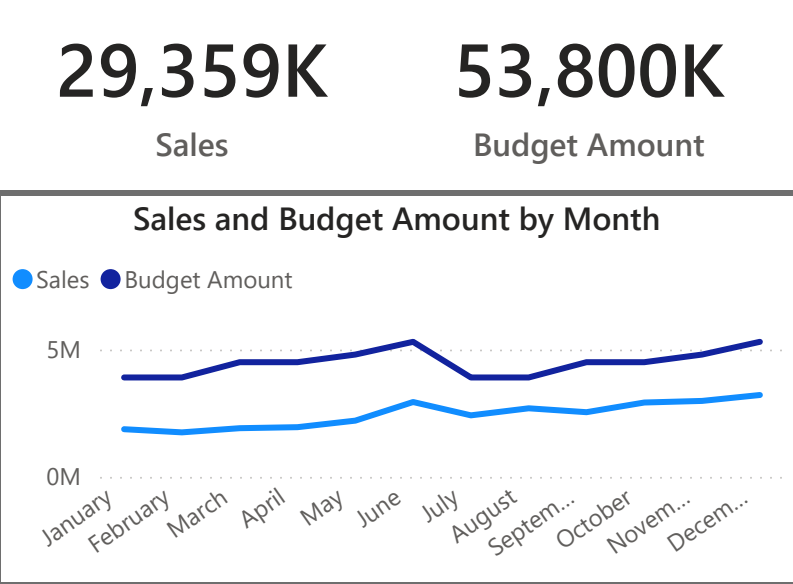
All

Month

All

Year

All



Product Category	Jan	Feb	Mar	Apr	May	Jun	Jul	Aug	Sep	Oct	Nov	Dec	Total
<div><div></div>Accessories</div>	49,421	46,246	55,339	51,722	57,877	62,527	58,002	59,737	58,523	66,168	67,268	67,930	700,76
All-Purpose Bike Stand	3,021	2,544	3,180	4,134	3,816	3,816	2,703	2,862	2,862	4,929	3,657	2,067	39,59
Bike Wash - Dissolver	549	477	580	541	549	668	747	612	485	556	700	755	7,21
Fender Set - Mountain	3,495	2,967	3,319	3,715	3,737	4,220	4,418	3,583	3,649	4,242	4,616	4,660	46,62
Hitch Rack - 4-Bike	3,960	2,520	4,200	2,160	3,000	3,120	2,400	3,120	3,240	3,360	4,560	3,720	39,36
HL Mountain Tire	3,150	3,185	3,990	3,010	4,480	4,165	4,410	4,130	3,955	3,885	5,565	4,935	48,86
HL Road Tire	2,836	2,315	2,152	2,673	2,380	2,086	2,478	2,380	2,021	2,608	2,021	2,021	27,97
Hydration Pack - 70 oz.	2,695	2,365	3,519	3,079	3,079	3,189	3,519	3,849	3,684	3,024	3,849	4,454	40,36
LL Mountain Tire	1,674	1,724	1,649	1,699	1,624	2,124	1,799	1,899	1,974	2,174	1,399	1,799	21,54
LL Road Tire	1,655	1,569	1,891	1,891	1,612	1,934	1,805	2,063	1,612	2,321	2,042	2,042	22,43
ML Mountain Tire	2,579	2,429	3,239	2,669	3,089	3,239	3,179	2,699	3,179	2,969	2,639	2,909	34,81
Total	1,868,573	1,744,678	1,908,589	1,948,432	2,205,152	2,936,178	2,412,981	2,689,541	2,536,757	2,916,661	2,979,421	3,211,715	29,358,67