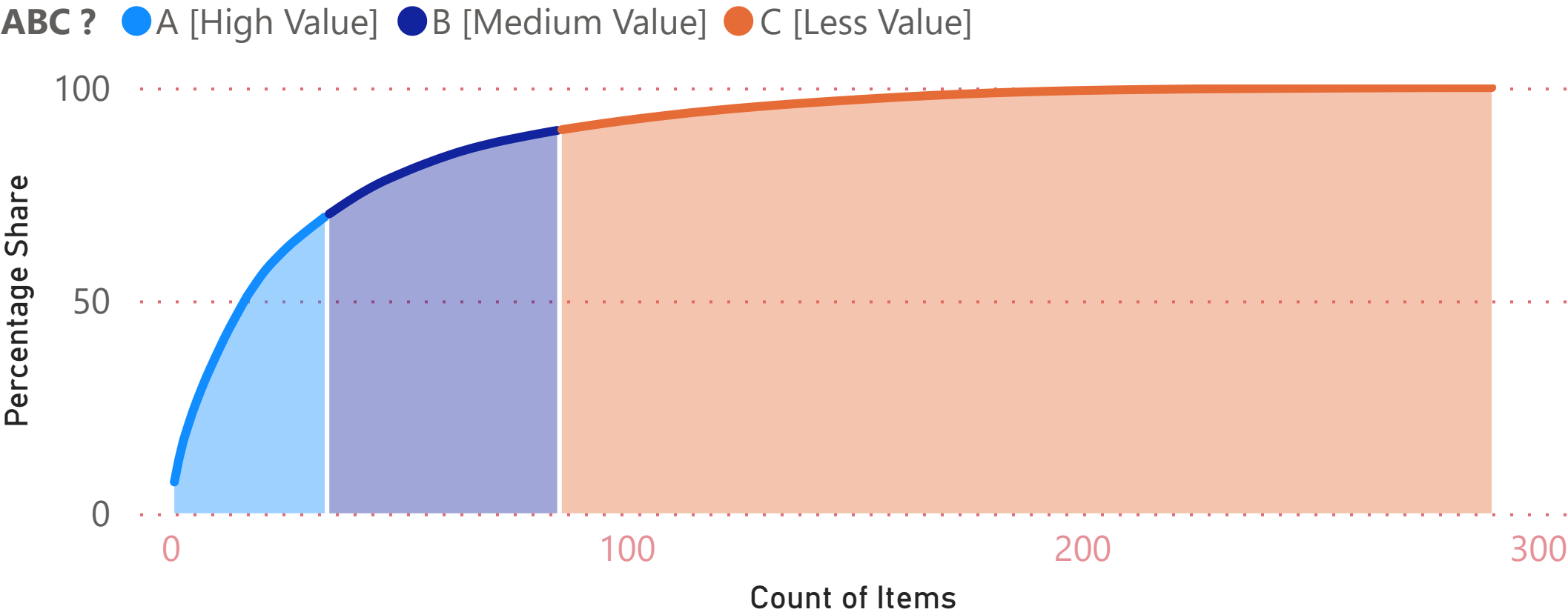


Inventory Management Dashboard

Distribution of ABC



303

Number of SKUs

77.33M

Current Value in WH


SKUs to Reorder



5.41

Invetory Turnover ratio

Stock Status



Distribution of Annual Revenue

ABC ?	X [Uniform Demand]	Y [variable Demand]	Z [Uncertian Demand]
A [High Value]	144.39M	96.65M	50.22M
B [Medium Value]	8.02M	32.05M	45.03M
C [Less Value]	4.30M	13.43M	24.45M

Distribution of Current Stock

ABC ?	X [Uniform Demand]	Y [variable Demand]	Z [Uncertian Demand]
A [High Value]	4.64M	9.95M	9.50M
B [Medium Value]	0.74M	5.05M	24.43M
C [Less Value]	0.46M	5.45M	17.11M

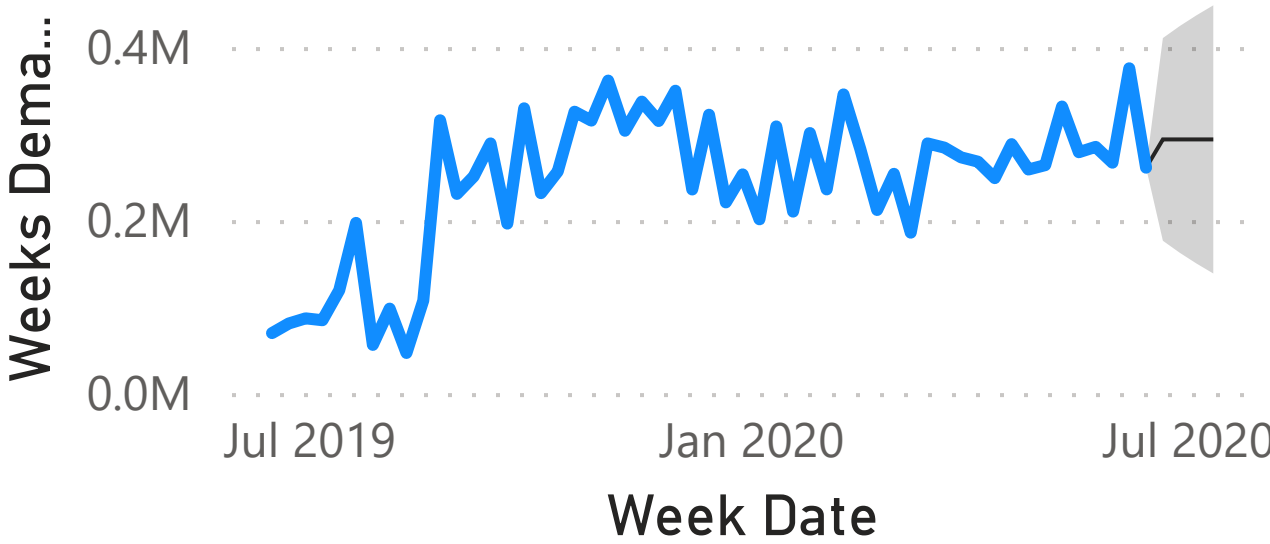
Distribution of Inventory Turnover Ratio

ABC ?	X [Uniform Demand]	Y [variable Demand]	Z [Uncertian Demand]
A [High Value]	31.13	9.72	5.28
B [Medium Value]	10.76	6.34	1.84
C [Less Value]	9.40	2.47	1.43

Revenue Flow



Quantity Flow



SKU ID	Current Stock Quantity	Average Lead Time (days)	Re order point	Safety Stock	Average Weekly Demand	Stock Status
1283CA	0.00	60.00	82.40	64.27	2	Out of Stock
1491CA	0.00	30.00	0.00	0.00	0	Out of Stock
3274CA	0.00	60.00	0.00	0.00	0	Out of Stock
3276AA	0.00	30.00	0.00	0.00	0	Out of Stock
3291CA	0.00	60.00	0.00	0.00	0	Out of Stock