

Credit Card Transactions Report

Total Revenue

57M

Trans. Amount

46M

Total Interest

8M

Trans. Count

667K

card_category	Sum of Revenue	Sum of total_trans_amt	Sum of interest_earned
Blue	47188612	37840749	6614173
Silver	5659109	4647596	821923
Gold	2533682	2091362	384755
Platinum	1135608	953314	161629
Total	56517011	45533021	7982480

Q4

Q3

Q2

Q1

Week start date

All

F

M

Gold

Blue

Silver

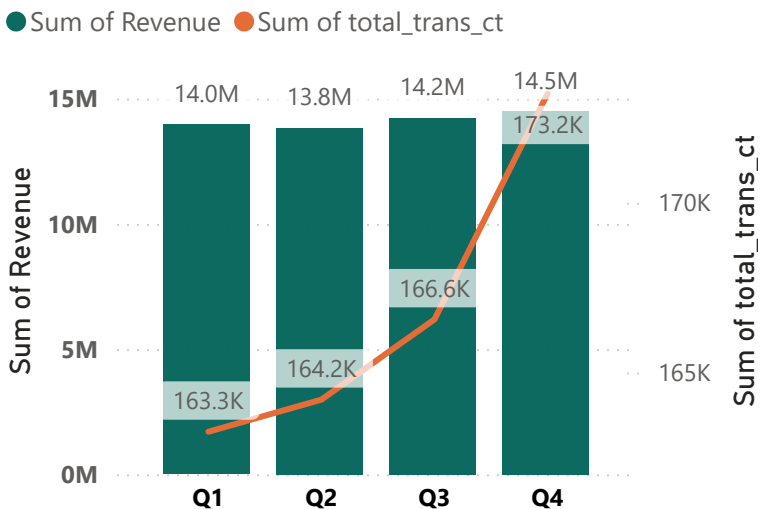
Platinum

Low

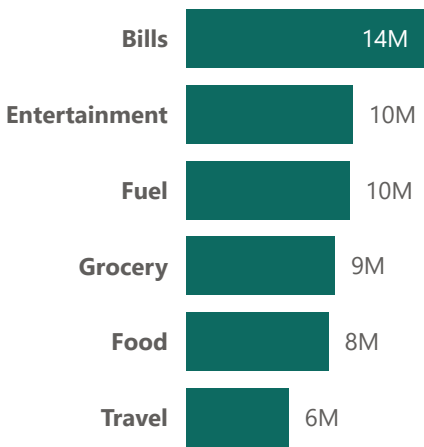
Med

High

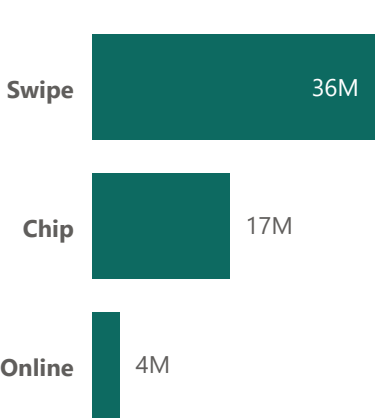
QTR revenue and total transaction count



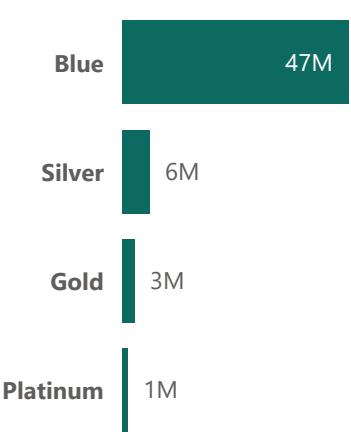
Revenue by Expenditure



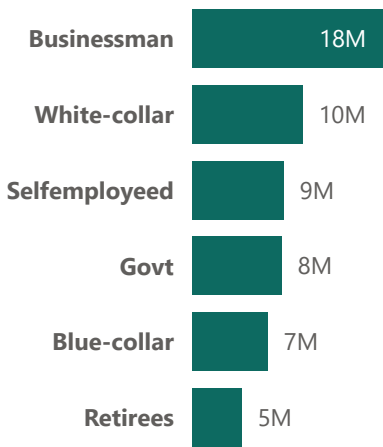
Revenue by Chip use



Revenue by Card Category



Revenue by Job



Revenue by Education level

