


On-Time Departures




A donut chart with a green outer ring and a small grey inner segment. The green ring represents 97% of the total, while the grey segment represents 3%. In the center of the chart is an airplane icon and the text '97%' and 'On Time Departures'.

Category	Count
On Time Departures	87
Delays	2

- 87 On Time Departures
- 2 Delays

Connection Costs



A bar chart titled 'Connection Costs' comparing three cost categories. The 'Connection Cost' bar is the tallest at 12500, followed by 'Effective Recovery' at 7145, and 'Recovery Cost' is the shortest at 1200. All bars are blue.

Category	Cost
Connection Cost	12500
Recovery Cost	1200
Effective Recovery	7145

Arriving Guests

The chart displays the number of arriving guests over a 24-day period. The y-axis represents the count of guests, ranging from 0 to 2000 in increments of 200. The x-axis represents the day number, from 1 to 24. Yellow bars represent actual data for days 1 through 18. Black bars represent forecasted data for days 1 through 24. The data shows a general upward trend, peaking around day 12, followed by a decline and then a slight increase towards the end of the period.

Day	Actual	Forecasted
1	180	250
2	380	450
3	420	500
4	580	550
5	500	550
6	850	850
7	780	880
8	1150	1150
9	1080	1180
10	1580	1550
11	1420	1580
12	1720	1550
13	680	700
14	820	800
15	620	700
16	1120	1150
17	1080	1200
18	880	1200
19		
20		
21		850
22		420
23		200
24		




Stands Status

1 2 3 4 5 6 7 8 9 10 11 12 13 14 15 16 17 18 19 20 21 22 23 24

25 26 27 28 29 30 31 32 33 34 35 36 37 38 39 40 41

- 7 Available Gates
- 33 Occupied Gates
- 1 Needs Attention

Alerts

ALERT	DESCRIPTION	ACTION
 Flight Delay	300 Guests may miss th...	MORE DETAILS
 Weather	Severe snow storm inco...	MORE DETAILS
 Error 315	Hardware issues at gate...	MORE DETAILS

Dashboard

Connections



2315 Connections
175 Issues

On-Time Departures



87 On Time
Departures
2 Delays

Turnaround Status

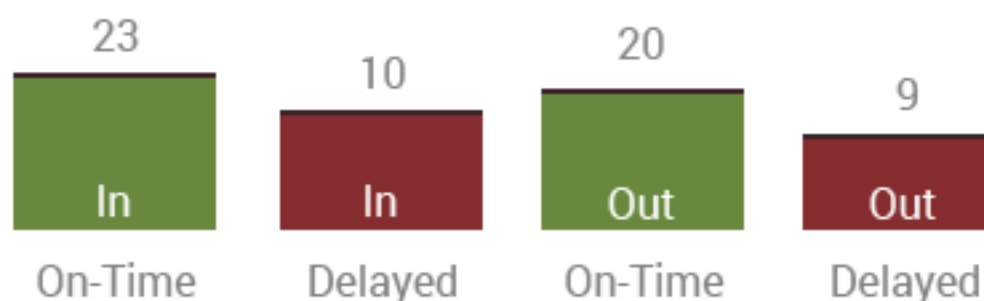


View Delayed
View On Time
Edit

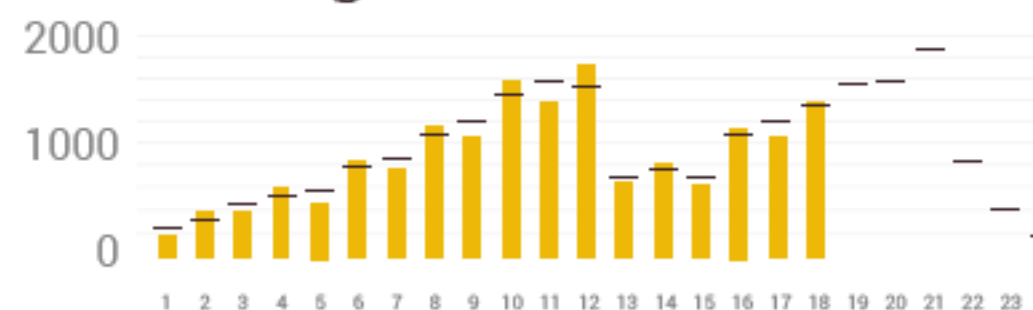
Connection Costs



Flight Status



Arriving Guests



Baggage Flow



5261
928

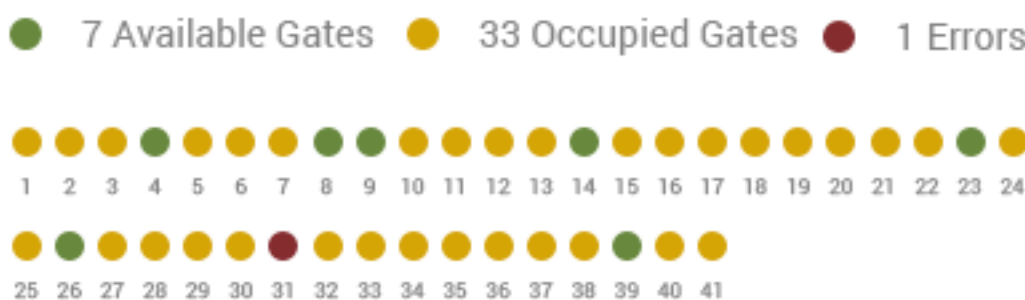


4867
366

Current Status

Previous Hour

Stands Status



Terminal Volume

TERMINAL	ARRIVAL	DEPARTURE	TOTAL GUESTS	FLIGHTS
Terminal 1	2115	3125	5240	12
Terminal 3	532	653	1185	15
Midfield	6215	6153	12368	27

Turnaround Overview

22 Flights // 148 Tasks

09:35



FLIGHT NUMBER	UPLINE CITY	STA	ATA	SDT	STATUS	A/C TYPE	AIRCRAFT	TURNAROUND STATUS	GATE	TERMINAL	FLIGHT NUMBER	DOWNLINE CITY	SOLUTION STATUS
EY 020	AUH	08:00	07:45	09:00	Enroute	388	A6-APB	100%	5	Terminal 1	EY 103	AMS	0 ✓
EY 008	AUH	09:00	09:30	10:00	Arrived	333	A6-EYK	20%	27	Terminal 2	EY 003	DUB	2 ⚠
EY 018	AMS	09:00	09:05	09:00	Arrived	388	A6-APB	40%	57	Terminal 1	EY 103	DUB	0 ✓
EY 015	AMS	09:00	08:45	10:00	Arrived	333	A6-EYK	80%	56	Midfield	EY 003	DUB	0 ✓
EY 017	DUB	09:10	09:05	09:00	Arrived	388	A6-APB	25%	18	Terminal 2	EY 103	AUH	0 ✓
EY 003	DUB	09:15	09:10	10:00	Arrived	333	A6-EYK	60%	12	Terminal 2	EY 003	AUH	0 ✓

Turnaround Overview

22 Flights // 148 Tasks

09:35



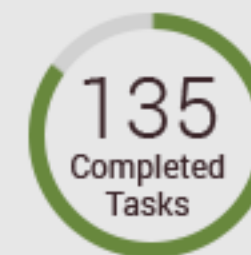
20%

TURNAROUND STATUS	TASK	OPERATION	SCHEDULED START TIME	SCHEDULED FINISH TIME	TIME STATUS	SOLUTION STATUS	
74%	Upload FWD Compartment	Cargo/Baggage Handling	09:04	09:38	+3 min	✓	
54%	Upload & Load Bulk Compartment	Cargo/Baggage Handling	09:04	09:48	+12 min	✓	
Milestone 1 - Be ready to board by 09:50							
67%	Position Passanger Bridges or Stairs	Passenger Services	09:00	09:01	-34 min	⚠	
83%	Service Galleys - Two Trucks	Passenger Services	09:01	09:10	-25 min	⚠	

Turnaround Overview

22 Flights // 148 Tasks

09:35



20%

TURNAROUND STATUS



SOLUTION STATUS

PROBLEM: GATE 31 & 27 HAVE BEEN CLOSED DUE TO FLOODING

ACTIONS



Close gate 31 and 27 & grant access to baggage loading department.

ACCEPT SOLUTION



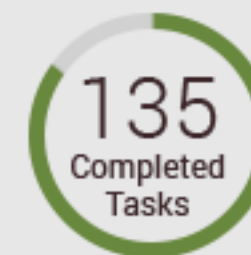
Ignore gate 31 & 27, Refuel truck 2 & prevent access to gate 35.

ACCEPT SOLUTION

Turnaround Events

22 Flights // 148 Tasks

09:35



20%

TURNAROUND STATUS	TASK	MILESTONE	SCHEDULED START TIME	SCHEDULED FINISH TIME	TIME STATUS	ACTION		
✓	Upload FWD Compartment	Cargo/Baggage Handling	09:04	09:38	+3 min	▶ START	✓ COMPLETE	💬 COMMENT
✓	Upload & Load Bulk Compartment	Cargo/Baggage Handling	09:04	09:48	+12 min	▶ START	✓ COMPLETE	💬 COMMENT
Milestone 1 - Be ready to board by 09:50								
⚠	Position Passanger Bridges or Stairs	Passenger Services	09:00	09:01	-1 min	▶ START	✓ COMPLETE	💬 COMMENT
⚠	Service Galleys - Two Trucks	Passenger Services	09:01	09:10	-9 min	▶ START	✓ COMPLETE	💬 COMMENT

Turnaround Events

22 Flights // 148 Tasks

09:35



Turnaround Status						
20%						
TURNAROUND STATUS	TASK	MILESTONE	SCHEDULED START TIME	SCHEDULED FINISH TIME	TIME STATUS	ACTION
✓	Upload FWD Compartment	Cargo/Baggage Handling	09:04	09:38	+3 min	<div> <div>▶ START</div> <div>✓ COMPLETE</div> <div>🗨 COMMENT</div> </div>
✓	Upload & Load Bulk Compartment	Cargo/Baggage Handling	09:04	09:48	+12 min	<div> <div>▶ START</div> <div>✓ COMPLETE</div> <div>🗨 COMMENT</div> </div>
Milestone 1 - Be ready to board by 09:50						
⚠	Position Passenger Bridges or Stairs	Passenger Services	09:00	09:01	-1 min	<div> <div>▶ START</div> <div>🗨 COMMENT</div> </div>
⚠	Service Galleys - Two Trucks	Passenger Services	09:01	09:10	-9 min	<div> <div>▶ START</div> <div>🗨 COMMENT</div> </div>

COMMENTS

× 09:24

Close gate 31 and 27 & grant access to baggage loading department.

× 09:26

Ignore gate 31 & 27, Refuel truck 2 & prevent access to gate 35.

▶ insert comment here...

Comment