

# Superstore Sale Report

This report aims to analyzing superstore data to understand the store's performance, identify trends, and make informed business decisions by some key aspects on :

-Sales by Revenue      -Sales by Product Category      -Sales by Region      -Sales Trends

Date

30/6/2016

20/12/2018

Sale

1,604,412.94

Sum of Sales

7013

Count of Sales

228.78

Average of Sales

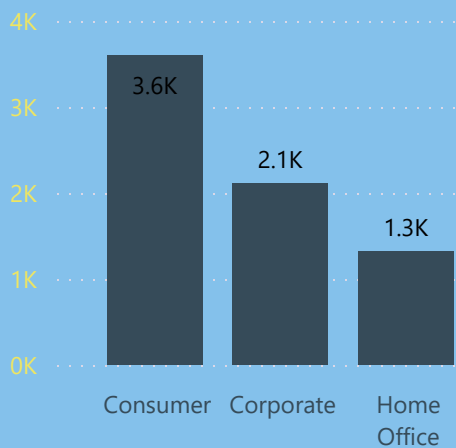
Ship Mode

- ☐ First Class
- ☐ Same Day
- ☐ Second Class
- ☐ Standard Class

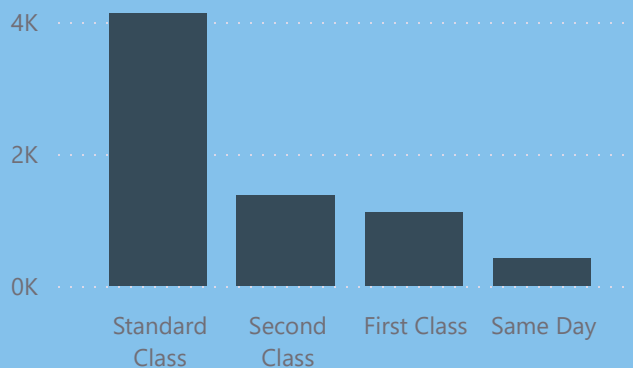
Segment

- ☐ Consumer
- ☐ Corporate
- ☐ Home Office

Count of Segment


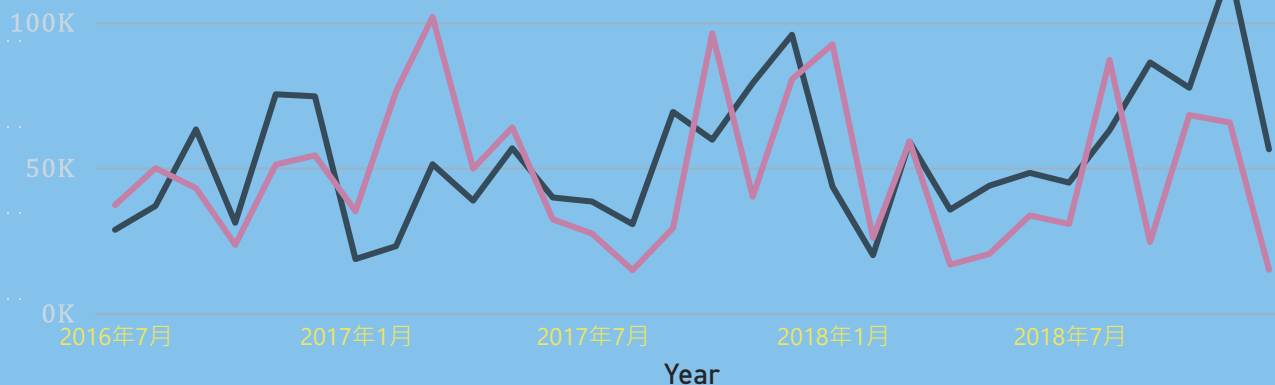


Count of Ship Mode



Sales of Year

Sum of Sales    Average of Sales

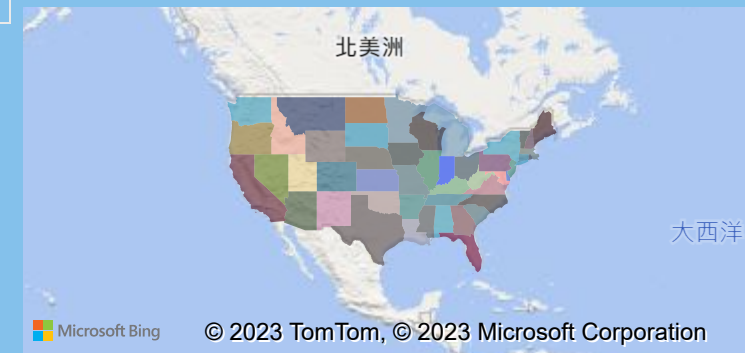


State

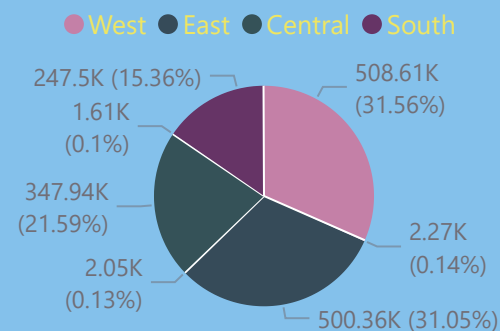
All

State and City

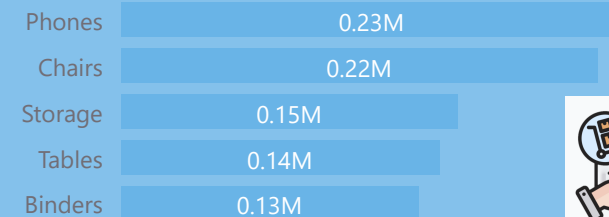
City ● Aberdeen ● Abilene ● Akron ● Albuquerque



Region



Top 5 Best Sales by Sub-Category



Category

Category ● Technology ● Office Supplies ● Furniture

