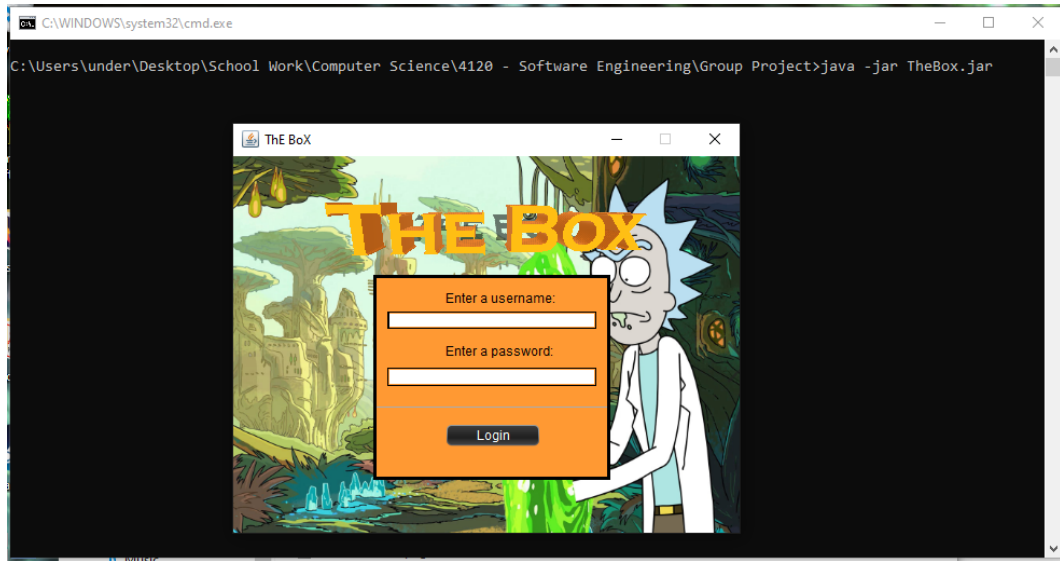
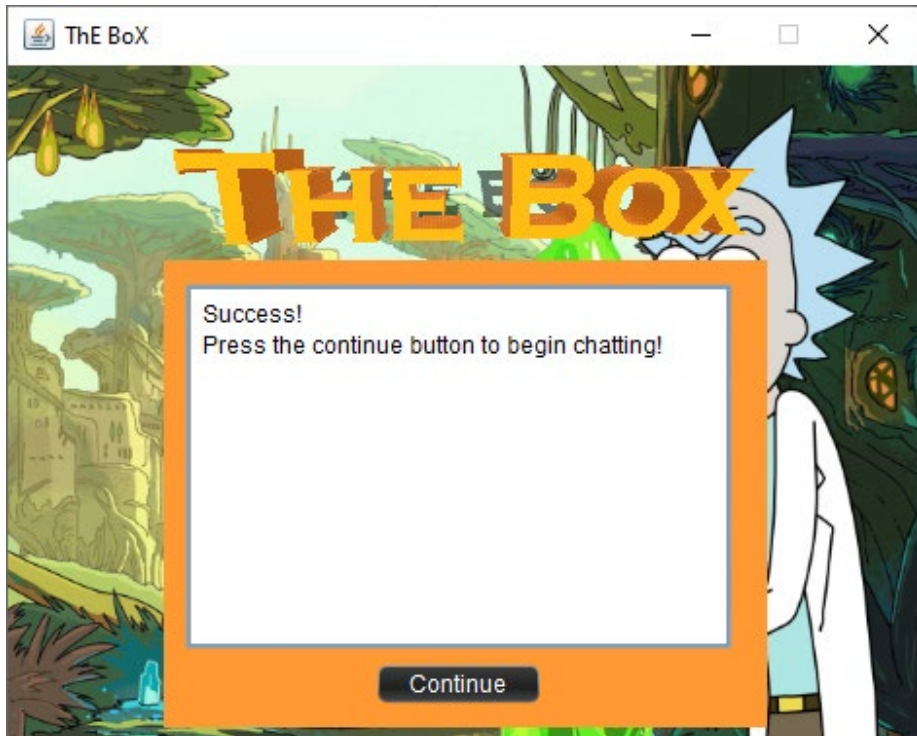


User Manual: The Box

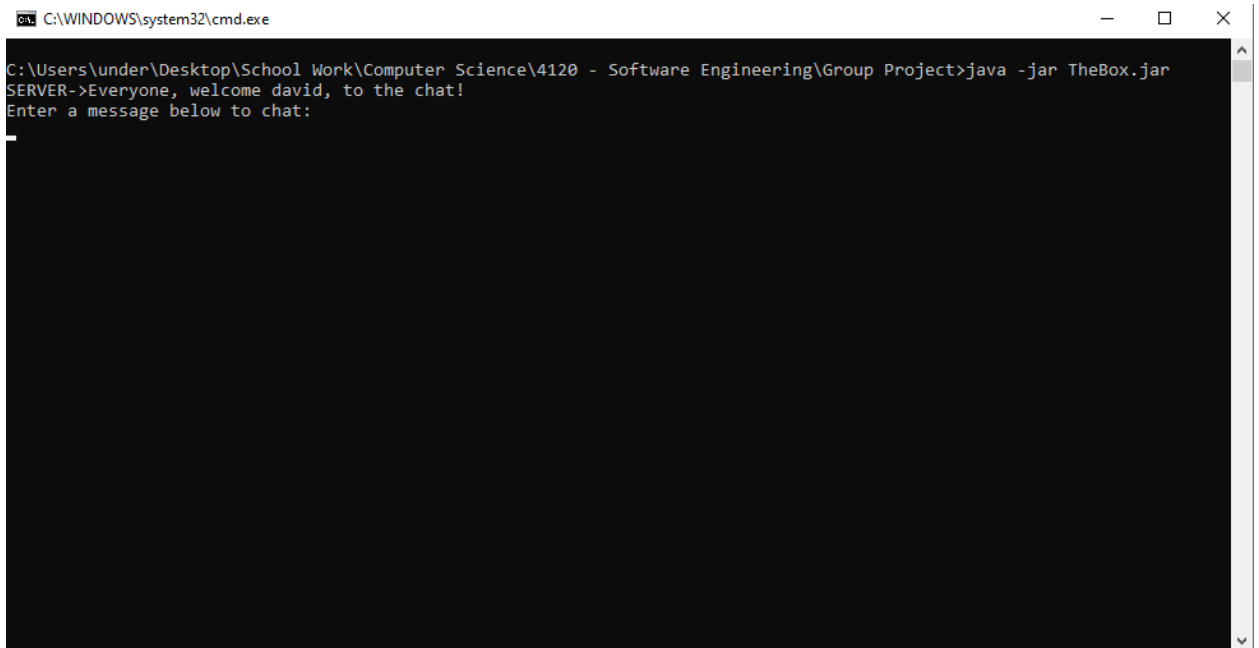
1. Run Chatbox.bat



2. Provide login username and password for an account that has been created.
 - a. If the username you select does exist, then the server will register an account for you automatically.
3. Once the credentials are correct press continue, if the credentials were incorrect, you must select go back.



4. If everything is correct, you will be greeted by the server to everyone actively connected to The Box.



```
C:\WINDOWS\system32\cmd.exe
C:\Users\user\Desktop\School Work\Computer Science\4120 - Software Engineering\Group Project>java -jar TheBox.jar
SERVER->Everyone, welcome david, to the chat!
Enter a message below to chat:
```

The screenshot shows a Windows command prompt window with a black background and white text. The title bar at the top reads "C:\WINDOWS\system32\cmd.exe". The command prompt shows the user's current directory as "C:\Users\user\Desktop\School Work\Computer Science\4120 - Software Engineering\Group Project". The user has executed the command "java -jar TheBox.jar". The output of the command is "SERVER->Everyone, welcome david, to the chat!". Below the output, the prompt "Enter a message below to chat:" is displayed, followed by a blank line for user input. The window has standard Windows window controls (minimize, maximize, close) in the top right corner.