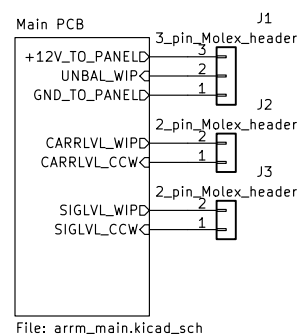
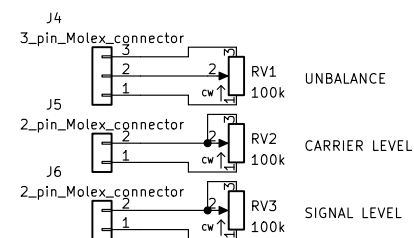


MAIN PCB



PANEL MOUNTED COMPONENTS



Circuit design by Ken Stone.
To the extent possible under law, Richard Holmes has waived all copyright and related or neighboring rights to this work. Published from United States.

Rich Holmes / Analog Output

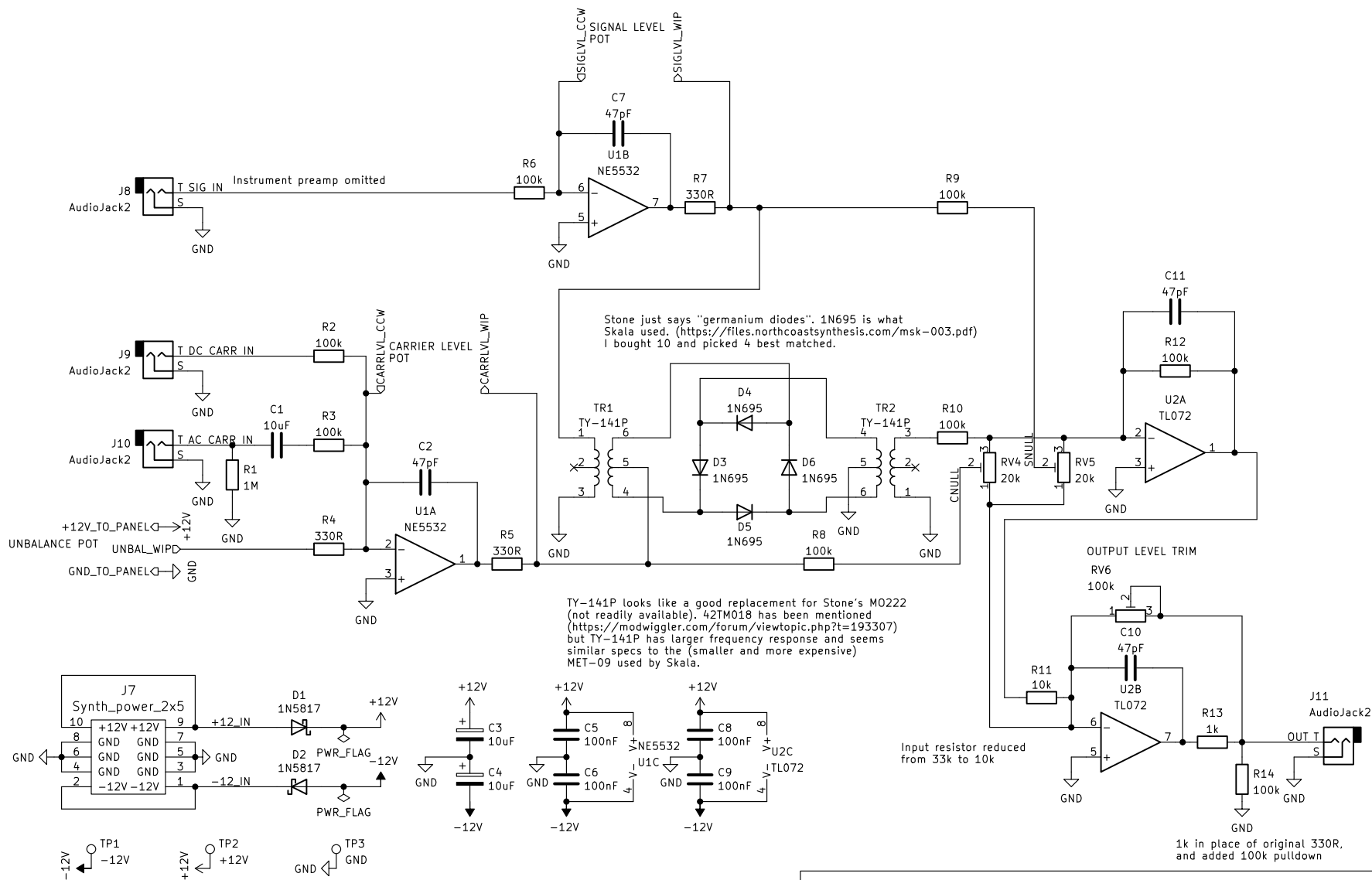
Sheet: /
File: arrm.kicad_sch

Title: Active Real Ring Modulator

Size: USLetter Date: 2021-11-20
KiCad E.D.A. kicad 6.0.4-6f826c9f35-116-ubuntu20.04.1

Rev:
Id: 1/2





ACME GRAF1
Holes

Circuit design by Ken Stone.

To the extent possible under law, Richard Holmes has waived all copyright and related or neighboring rights to this work. Published from United States.

Rich Holmes / Analog Output

Sheet: /Main PCB/

File: arrm_main.kicad_sch

Title: Active Real Ring Modulator

Size: USLetter Date: 2021-11-20

KiCad E.D.A. kicad 6.0.4-6f826c9f35-116-ubuntu20.04.1

Rev:

Id: 2/2