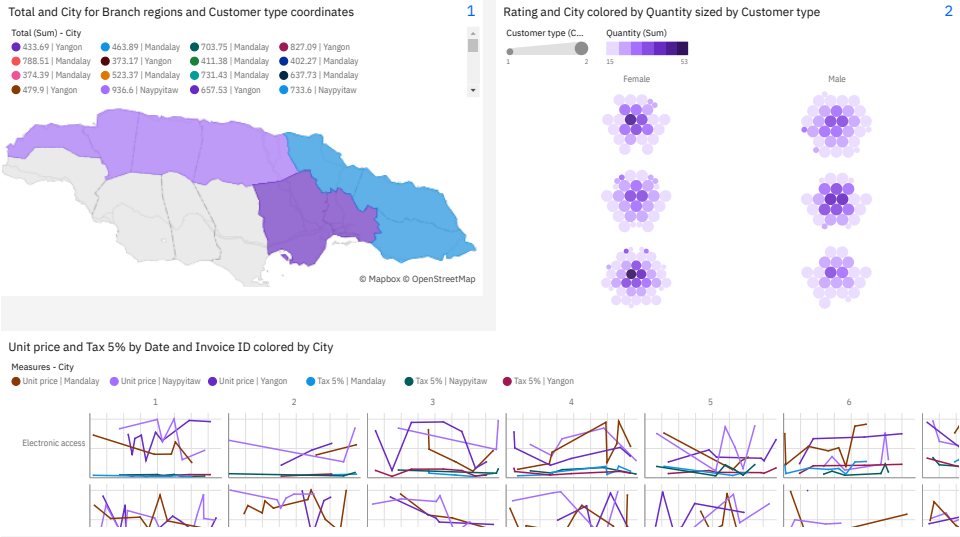
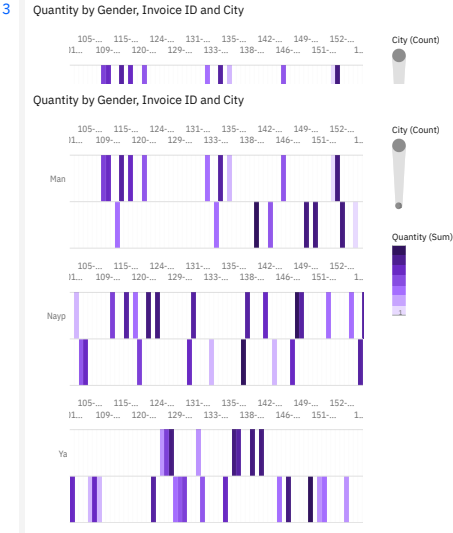
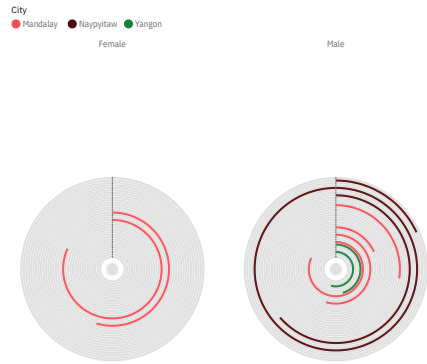


REGION




GENER & BARCHART

Quantity by Branch and Unit price colored by City

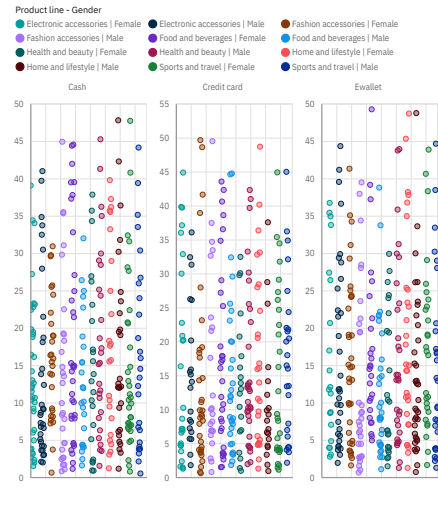


WORLD CLOUD

Unit price colored by Payment sized by cogs



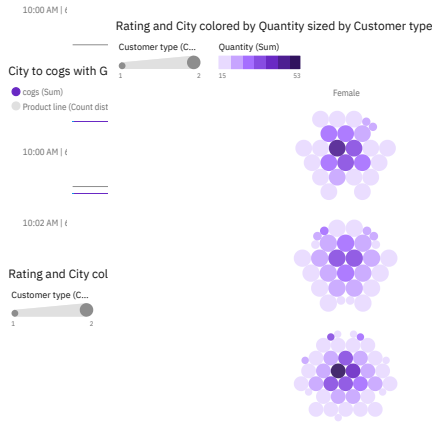
TotalInvoice ID by Tax 5% with points for Branch



Tab 1

City to cogs with Gender, Tax 5% and Product line

- cogs (Sum)
- Gender (Count distinct)
- Tax 5% (Average)
- Product line (Count distinct)
- City (Count distinct)



5 Rating and City colored by Quantity sized by Customer type



6

7

Filter(s) applied to the visualization(s):

Widget 1  
Total Between 267.679 and 1,658.16

Widget 2  
Quantity Between 15 and 53

Widget 3  
Unit price Top 10

Widget 4  
Time Between 11:01 AM and 8:59 PM

Widget 5  
Total Between 341.679 and 1,042.65  
City Includes: Naypyitaw

Widget 6  
Quantity Between 15 and 53

Widget 7  
Quantity Between 15 and 53

Widget 8  
Unit price Top 10

Widget 9  
Total Between 341.679 and 1,042.65  
City Includes: Naypyitaw

Widget 10  
Quantity Between 15 and 53

