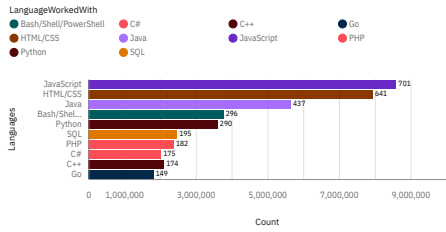



Current Technology Usage

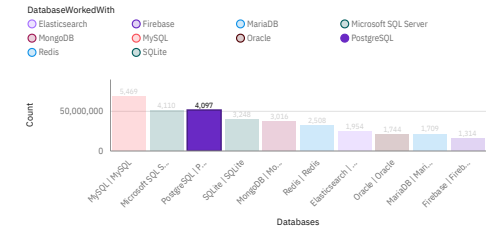
Top 10 Languages worked with



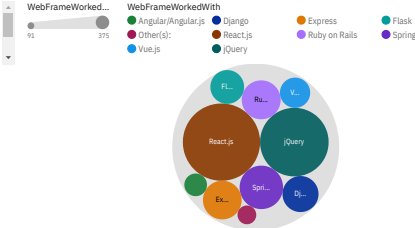
Platform worked with



1 Top 10 Database Worked With

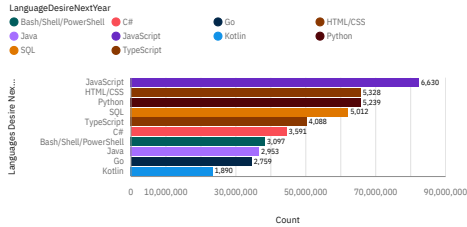


3 Top 10 Web Frame Worked With

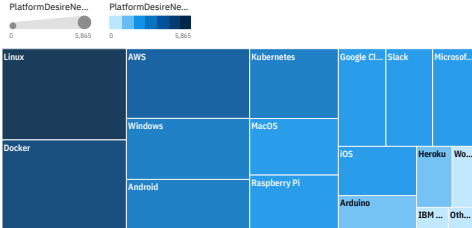


Future Technology Trend

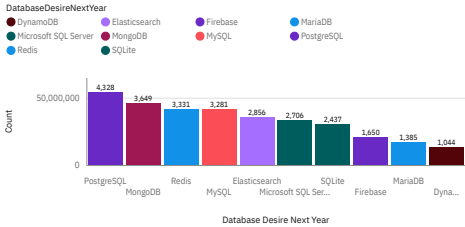
Top 10 Languages Desire Next Year



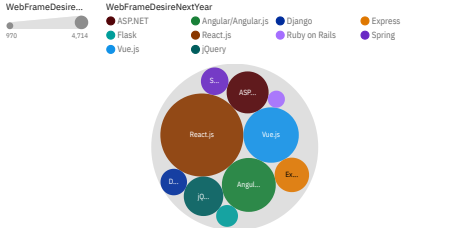
Platform Desire Next Year



Top 10 Database Desire Next Year

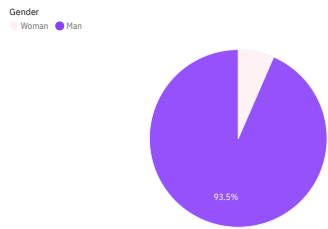


Top 10 Web Frame Desire Next Year

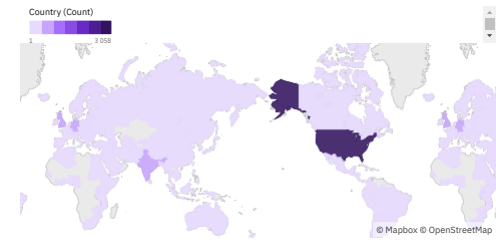


Demographics

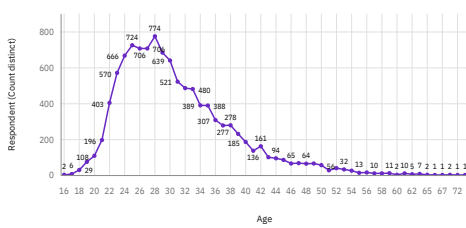
Respondent classified by Gender



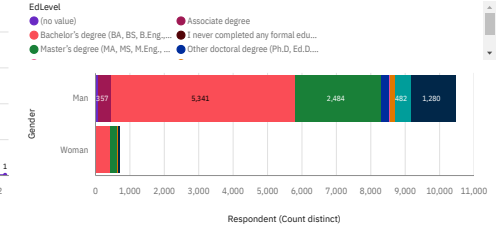
Country for Country regions



Respondent Count by Age



Respondent by Gender classified by EdLevel



Filter(s) applied to the visualization(s):**Widget 1**

DatabaseWorkedWith Includes: PostgreSQL
LanguageWorkedWith Top 10

Widget 2

DatabaseWorkedWith Includes: PostgreSQL
DatabaseWorkedWith Top 10

Widget 3

PlatformWorkedWith Excludes: (no value)
DatabaseWorkedWith Includes: PostgreSQL

Widget 4

DatabaseWorkedWith Includes: PostgreSQL
WebFrameWorkedWith Top 10

Widget 5

LanguageDesireNextYear Excludes: (no value)
LanguageDesireNextYear Top 10

Widget 6

DatabaseDesireNextYear Excludes: (no value)
DatabaseDesireNextYear Top 10

Widget 7

WebFrameDesireNextYear Top 10

Widget 8

Gender Includes: Man, Woman

Widget 9

Gender Includes: Man, Woman

Widget 10

Age Excludes: (no value)
Gender Includes: Man, Woman

Widget 11

Gender Includes: Man, Woman