

Credit Card Transaction Report

Total Revenue

55M

Total Interest

7.8M

Trans Amount

45M

Trans Count

655.7K

card_category	Sum of revenue	Sum of total_trans_amt	Sum of interest_earned
---------------	----------------	------------------------	------------------------

Blue	46139398	36957875	6495887.7
------	----------	----------	-----------

Silver	5586332	4586746	812081.3
--------	---------	---------	----------

Gold	2454072	2024078	373784.2
------	---------	---------	----------

Platinum	1135608	953314	161629.1
----------	---------	--------	----------

Total	55315410	44522013	7843382.2
--------------	-----------------	-----------------	------------------

Q4

Q3

Q2

Q1

F

M

Silver

Blue

Gold

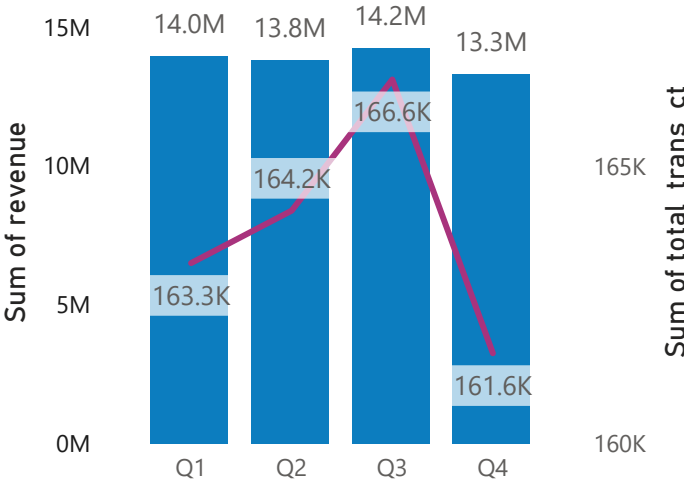
Platinum

Low

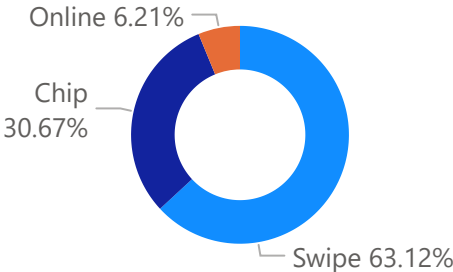
Med

High

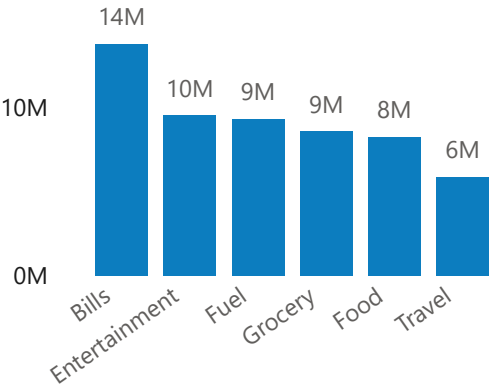
Total Revenue and Total Transaction Count



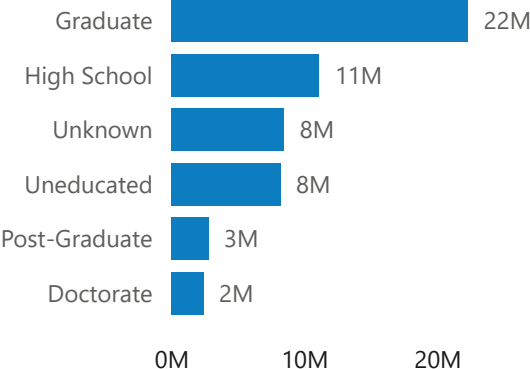
Revenue by Expenditure type



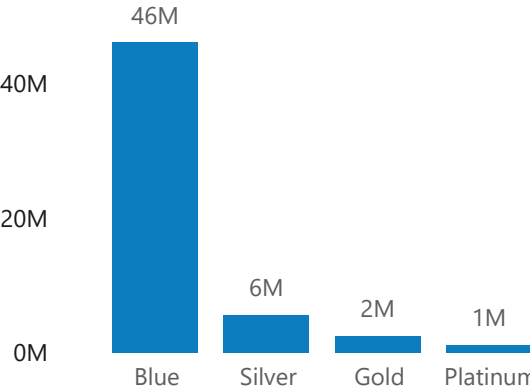
Revenue by Expenditure type



Revenue by Education Level



Revenue by Card Type



Revenue by Job

