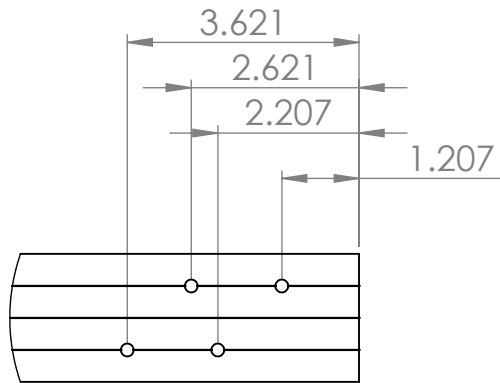


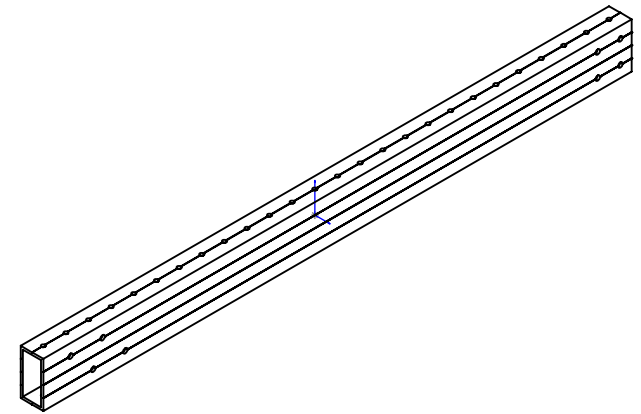
B



DETAIL A  
SCALE 1 : 3


26.00

A



B

1.50  
0.50



#10 Clearance Hole  
Thru All  
TYP

UNLESS OTHERWISE SPECIFIED:
DIMENSIONS ARE IN INCHES
TOLERANCES:
FRACTIONAL ±
ANGULAR: MACH ± BEND ±
TWO PLACE DECIMAL ±
THREE PLACE DECIMAL ±
MATERIAL
VersaFrame Stock
FINISH
Red Powder Coat
DO NOT SCALE DRAWING

DRAWN	NAME	DATE
CHECKED	AJ	2/11/23
MFG APPR.		
COMMENTS:		
2 needed		

TITLE:		
02-A-005 & 007 Elevator Tower Front		
SIZE	DWG. NO.	REV
A	ELEVATOR FRONT TOWERS	1
SCALE: 1:6		SHEET 1 OF 1

A