

# Let’s deploy your project with...

## Review configuration for capesportsadventures

Deploy as **dragonmaster3528** on **Loco\_Motion** team from **main** branch using **echo 'Static site - no build required'** command and publishing to **.**

Team

Loco\_Motion

▼

Project name

capesportsadventures

https://**capesportsadventures**.netlify.app

✔ Project name is available

## Build settings

Specify how Netlify will build your project.

[Learn more in the docs](#) ↗

Branch to deploy

main

▼

Base directory

The directory where Netlify installs dependencies and runs your build command.

Build command

echo 'Static site - no build required'

Examples: jekyll build, gulp build, make all

Publish directory

.

Examples: \_site, dist, public

Functions directory

netlify/functions


Example: my\_functions

## Environment variables

Define environment variables for more control and flexibility over your build.

Add environment variables ▼


Deploy capesportsadventures




Project name

**capesportsadventures**

Git repository

 **capesportsadventures**

Deploying

 **main**

Build command

**echo 'Static site - no build require**  
..