

Export Transport Order

Thursday, February 26, 2015 11:27 AM

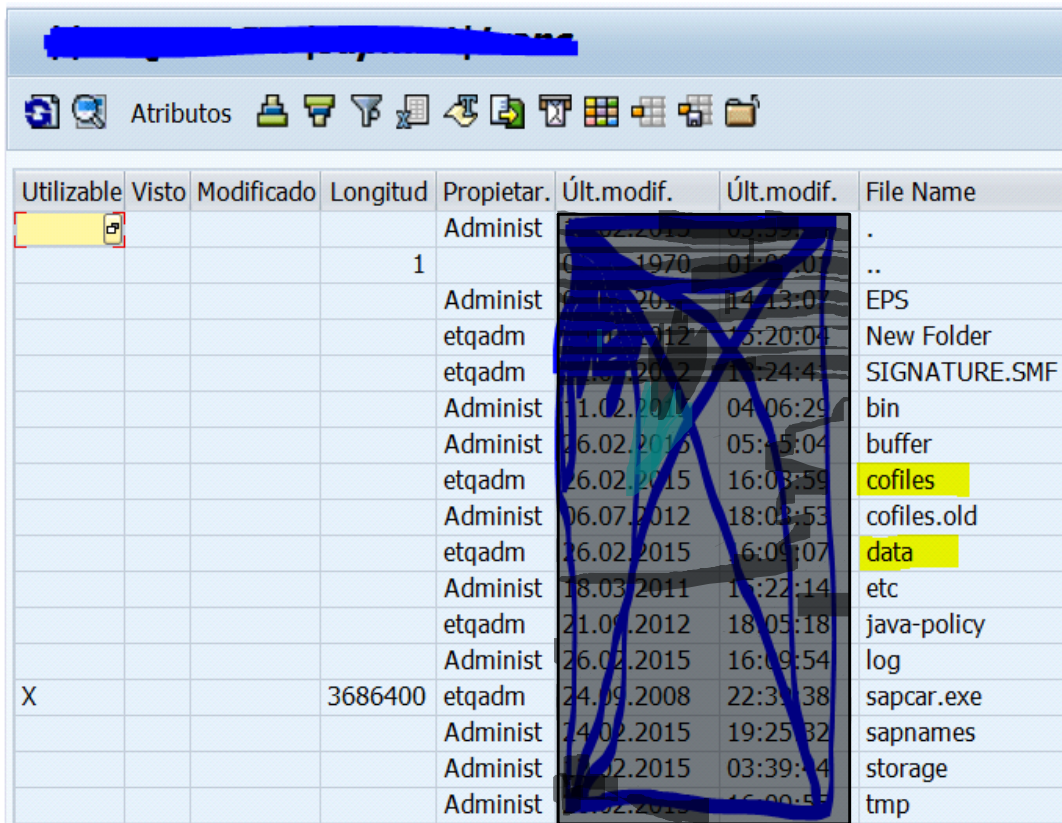
STEP 1: Go to se09 and released your order. With all kind of objects you wish to export.



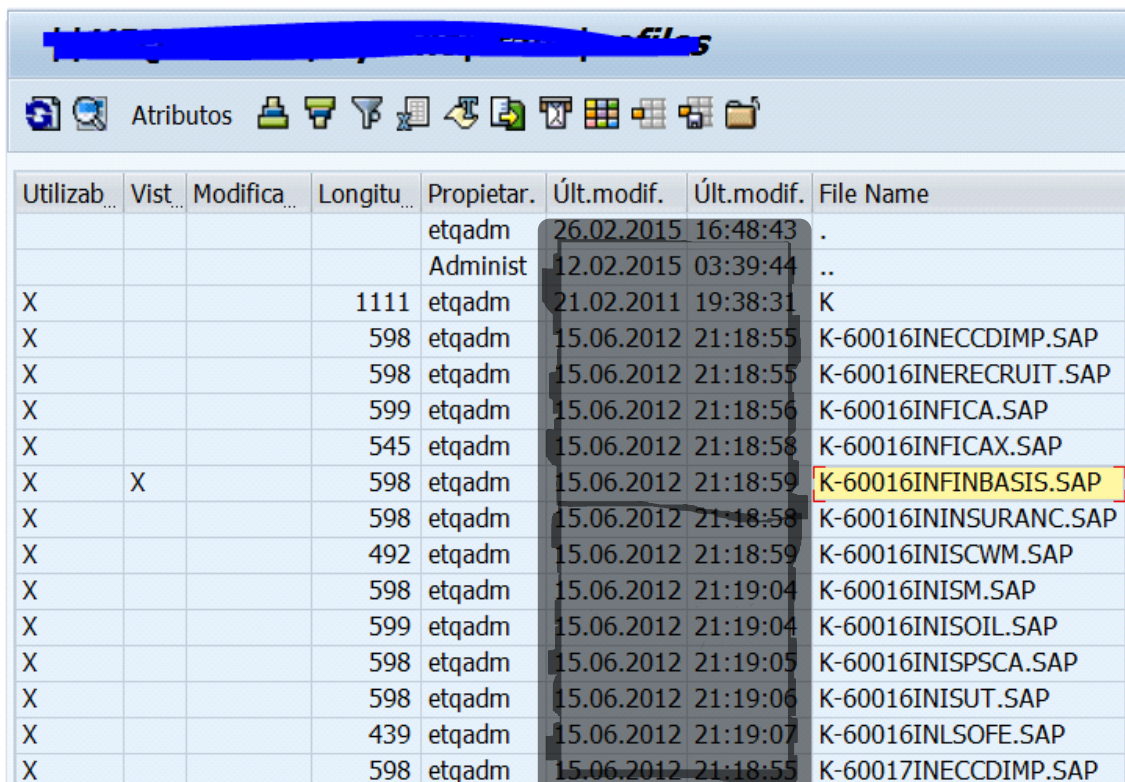
STEP 2: Go Al11 Code transaction. And search for "DIR_TRANS" section.

SAP-Verzeichnisse (2015-02-26 11:27:26 ETD-UDS-UDS)	
Nombre parámetro directorio	Directory
DIR_ATRA	E:\usr\sap\ETD\DVEBMGS03\data
DIR_BINARY	E:\usr\sap\ETD\DVEBMGS03\exe
DIR_CCMS	E:\usr\sap\CCMS
DIR_CT_LOGGING	E:\usr\sap\ETD\SYS\global
DIR_CT_RUN	E:\usr\sap\ETD\SYS\exe\uc\NTAMD64
DIR_DATA	E:\usr\sap\ETD\DVEBMGS03\data
DIR_DBMS	E:\usr\sap\ETD\SYS\SAPDB
DIR_EXECUTABLE	E:\usr\sap\ETD\DVEBMGS03\exe
DIR_EXE_ROOT	E:\usr\sap\ETD\SYS\exe
DIR_GEN	E:\usr\sap\ETD\SYS\gen\dbg
DIR_GEN_ROOT	E:\usr\sap\ETD\SYS\gen
DIR_GLOBAL	E:\usr\sap\ETD\SYS\global
DIR_GRAPH_EXE	E:\usr\sap\ETD\DVEBMGS03\exe
DIR_GRAPH_LIB	E:\usr\sap\ETD\DVEBMGS03\exe
DIR_HOME	E:\usr\sap\ETD\DVEBMGS03\work
DIR_INSTALL	E:\usr\sap\ETD\SYS
DIR_INSTANCE	E:\usr\sap\ETD\DVEBMGS03
DIR_LIBRARY	E:\usr\sap\ETD\DVEBMGS03\exe
DIR_LOGGING	E:\usr\sap\ETD\DVEBMGS03\log
DIR_MEMORY_INSPECTOR	E:\usr\sap\ETD\DVEBMGS03\data
DIR_PAGING	E:\usr\sap\ETD\DVEBMGS03\data
DIR_PUT	E:\usr\sap\put
DIR_PERF	E:\usr\sap\PRFCLOG
DIR_PROFILE	E:\usr\sap\ETD\SYS\profile
DIR_PROTOKOLLS	E:\usr\sap\ETD\DVEBMGS03\log
DIR_REORG	E:\usr\sap\ETD\DVEBMGS03\data
DIR_ROLL	E:\usr\sap\ETD\DVEBMGS03\data
DIR_RSYN	E:\usr\sap\ETD\DVEBMGS03\exe
DIR_SAPHOSTAGENT	C:\Program Files\SAP\hostctrl

STEP 3 : Get into COFILES and copy your order's Path.

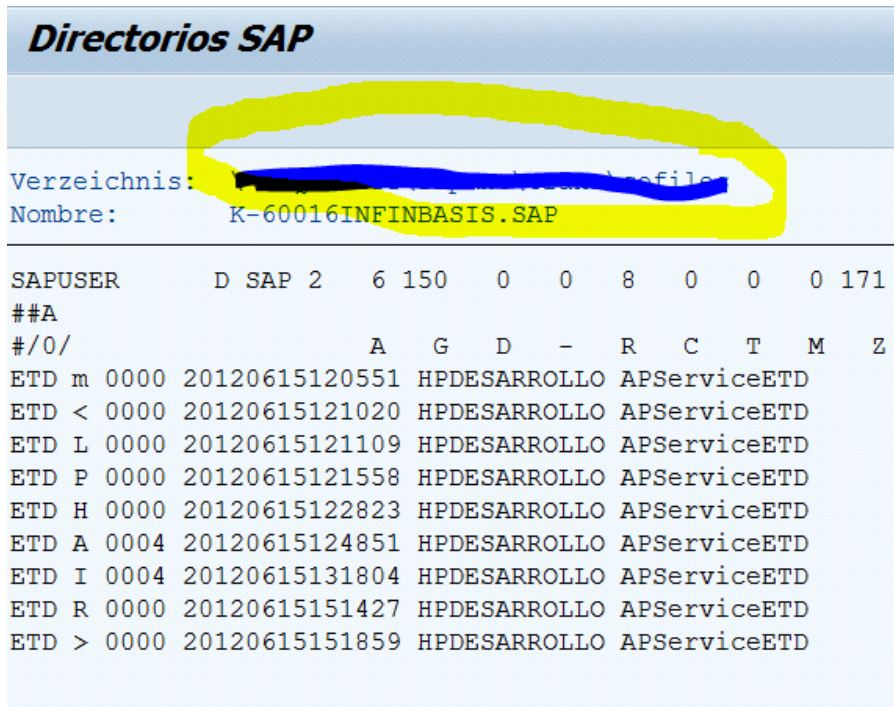


Utilizable	Visto	Modificado	Longitud	Propietar.	Últ.modif.	Últ.modif.	File Name
			1	Administ	26.02.2015	03:39:44	.
				Administ	12.02.2015	03:39:44	..
				etqadm	21.02.2011	19:38:31	EPS
				etqadm	15.06.2012	21:18:55	New Folder
				etqadm	15.06.2012	21:18:55	SIGNATURE.SMF
				Administ	11.02.2015	04:06:29	bin
				Administ	26.02.2015	05:45:04	buffer
				etqadm	26.02.2015	16:03:59	cofiles
				Administ	06.07.2012	18:03:53	cofiles.old
				etqadm	26.02.2015	16:09:07	data
				Administ	18.03.2011	15:22:14	etc
				etqadm	21.02.2012	18:05:18	java-policy
				Administ	26.02.2015	16:09:54	log
X			3686400	etqadm	24.09.2008	22:39:38	sapcar.exe
				Administ	24.02.2015	19:25:32	sapnames
				Administ	24.02.2015	03:39:44	storage
				Administ	26.02.2015	16:09:55	tmp



Utilizab...	Vist...	Modifica...	Longitu...	Propietar.	Últ.modif.	Últ.modif.	File Name
				etqadm	26.02.2015	16:48:43	.
				Administ	12.02.2015	03:39:44	..
X			1111	etqadm	21.02.2011	19:38:31	K
X			598	etqadm	15.06.2012	21:18:55	K-60016INECCDIMP.SAP
X			598	etqadm	15.06.2012	21:18:55	K-60016INERECRUIT.SAP
X			599	etqadm	15.06.2012	21:18:56	K-60016INFICA.SAP
X			545	etqadm	15.06.2012	21:18:58	K-60016INFICAX.SAP
X	X		598	etqadm	15.06.2012	21:18:59	K-60016INFINBASIS.SAP
X			598	etqadm	15.06.2012	21:18:58	K-60016ININSURANC.SAP
X			492	etqadm	15.06.2012	21:18:59	K-60016INISWWM.SAP
X			598	etqadm	15.06.2012	21:19:04	K-60016INISM.SAP
X			599	etqadm	15.06.2012	21:19:04	K-60016INISOIL.SAP
X			598	etqadm	15.06.2012	21:19:05	K-60016INISPSCA.SAP
X			598	etqadm	15.06.2012	21:19:06	K-60016INISUT.SAP
X			439	etqadm	15.06.2012	21:19:07	K-60016INLSOFE.SAP
X			598	etqadm	15.06.2012	21:18:55	K-60017INECCDIMP.SAP

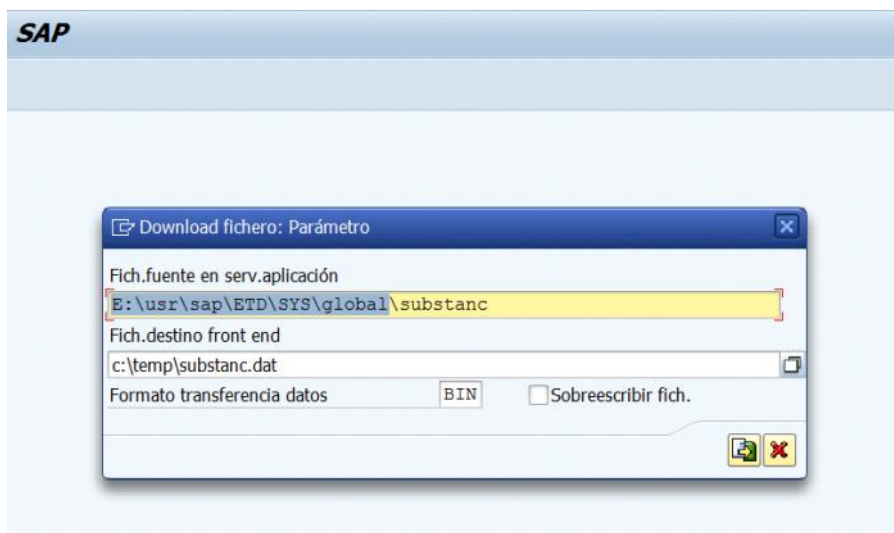
Order's Path



STEP 4: do the same in the data section. Just remember that Cofiles is for order's header and Data is for order's details.

Note: Now that you the order's data, you're able to export to external system or import from it.

STEP 5: Go to CG3Y To export your order.



Substanc must be your order's name or number.
E:\usr... is the path that you already copy.
c:\temp ... is your path machine.

At the end you'll get this two files, K is the order's header and R is the details.

Name

- K914956.ETD.dat
- R914956.ETD.dat

If you want to import those order on your system, go to **CG3Z**

And do the same.



Santo A. Mota C.
SAP Consultant certified.
Santomota316@gmail.com